

2021





04	Board of Directors
06	Board Message
08	Financial Highlights
12	Social Responsibility and Sustainability
18	Corporate Governance Report
32	Auditors' Report
40	Consolidated Financial Statements



Henadi Anwar Al-Saleh

Chairperson

Khaled Al Fadhalah

Board Member

Vice Chairman

Tarek Abdulaziz

Sultan Al-Essa

Sultan Anwar Al-Essa

Board Member

Naser Mohammed Al-Rashed

Board Member

Faisal Jameel Al-Essa

Board Member

Essam Musaed Al-Mailam

Board Member



Dear Shareholders,

We would like to welcome you to our annual General Assembly meeting and present Agility's annual report, in which we discuss Agility's financial performance and operational achievements for the financial year ended December 31, 2021.

Agility, a leader in supply chain services, infrastructure, and innovation, reported full-year 2021 earnings of 464.36 fils per share on net profit of KD 977.4 million, an increase of 2,250% over the same period in 2020. EBITDA increased 13.2% to KD 109 million, and revenue grew 22.1% to KD 486.2 million.

Agility's Sale of GIL to DSV

In 2021, Agility sold its core commercial logistics business, Global Integrated Logistics (GIL), to DSV, the world's third-largest freight and logistics provider, in exchange for 19.3 million shares in DSV. As a result Agility reported a one-time gain of almost KD 1 billion and is now the second-largest shareholder in DSV with an 8% stake.

Company Structure

Moving forward, Agility's business profile can be divided into two segments: controlled and non-

controlled businesses.

- Controlled: Agility continues to own and operate the businesses that have historically generated 80% of company profits; these businesses are "controlled" by Agility. Of these, the five most financially material companies are Agility Logistics Parks, Tristar, National Aviation Services, UPAC, and Global Clearinghouse Systems.
- Non-Controlled: In addition, Agility holds minority stakes in businesses through its investments in both established sectors and ventures in freight, real estate, e-commerce enablement, ESG technology and other digital technologies. Agility's stake in DSV represents the largest of those investments. These are "non-controlled" businesses. The collective value of these investments today represents 57% of the company's assets.

2021 in Review

Agility's 2021 performance was exceptional. In addition to a significant one-time gain from the GIL sale, our portfolio of businesses performed well, returning to pre-COVID profitability levels. We will be looking to accelerate growth in these businesses as they contribute to our core operations and EBITDA.

The DSV transaction and the sale of GIL fundamentally changed the structure of the company and reset the baseline for the continuing operations. Like most companies, Agility was adversely affected by the COVID pandemic in 2020 and 2021.Looking ahead, despite the challenging market conditions and geopolitical risks, we expect performance of our continuing operations to be strong, and expect our operating results for 2022 to show a minimum of 20% growth compared to this year. The board and the executive management team of the company continue to be focused on growing and enhancing shareholder value over time, and we are confident that with current M&A initiatives, as well as the different, organic and inorganic growth initiatives that we are working on across the controlled segment entities, we will continue to create value for shareholders in the medium and long

Today, we own roughly 8% of DSV, the world's third-largest freight forwarder. This investment represents a large portion of our balance sheet, and we continue to like the fundamentals of this sector as we believe it will grow.

We expect Agility's debt-levels to increase in line with business growth needs, but that the company intends to keep borrowing within prudent limits.

Dividend Recommendation

The Board of Directors announced a plan to distribute cash dividends of a minimum of 20 fils per share for 2021, 2022 and 2023, starting with distribution in 2022. For 2021, the board has recommended a cash dividend distribution of 20 fils per share in addition to a 20% bonus shares (20 shares for every 100 shares). The cash and stock dividends are subject to approval by the General Assembly.

Agility Controlled Businesses

Agility Logistics Parks (ALP) revenue in 2021 was roughly in line with 2020 results, which benefitted from increased demand for warehousing facilities as companies and government entities continued to store more goods in the face of ongoing supply chain disruption. Demand for warehousing space continues to grow in the MEA and South Asia regions where ALP operates. ALP is optimizing its existing land bank and adding to its supply of available land to meet customer demand. In 2021, ALP added roughly 150k sqm of built-up storage area. Operations in Kuwait, Saudi Arabia and Africa have performed well, and ALP is looking at new markets for additional growth.

Tristar, a fully integrated liquid logistics company, posted a 16.5% increase in revenue for the full-year 2021 vs. 2020. Profitability more than doubled and was in line with forecasts. This performance is driven by strong recovery in international oil prices, good performance in the Road and Transport segments, and favorable dry bulk charter rates in the Maritime segment. Tristar expects another year of growth in 2022.

National Aviation Services (NAS) reported 65.4% revenue growth year-over-year for 2021. The increase reflects the broad recovery in commercial aviation as flights,

passengers and cargo volumes grew. In addition, NAS undertook costcutting measures that had a positive impact on overall performance. and added new operations in the Democratic Republic of Congo, South Africa, Iraq (Baghdad) and Kenya. NAS's performance also benefitted from its launch of technology solutions and applications intended to support governments and passengers by enhancing travel health and safety. In 2022, NAS and Agility publically reported that they are in discussions for the potential acquisition of John Menzies, one of the world's largest providers of aviation services.

United Projects for Aviation Services Company (UPAC) reported a 14% increase in revenue for 2021. The increase was driven by a rebound in airport-related services and parking, following the phased reopening of Kuwait International Airport in Q3. UPAC expects a gradual increase in airport traffic in 2022 and beyond, and a favourable outlook for its business.

UPAC is a co-developer of Abu Dhabi's Reem Mall, on Reem Island. Construction is more than 95% complete. The retail, entertainment and leisure attraction is expected to open in 2022. Carrefour, the anchor tenant, recently opened its doors at Reem Mall.

At Global Clearinghouse Systems (GCS), Agility's customs-modernization company, FY 2021 revenue grew 32.1%. The increase was driven by higher trade volumes and company growth initiatives. GCS is pursuing opportunities to sustain future growth and diversify its sources of income.

Investments in Non-Controlled Businesses

Agility's holds minority stakes in a number of businesses both listed and non-listed. The largest investment in this portfolio is DSV, which is listed on the NASDAQ Copenhagen. The other investments in the portfolio span a number of sectors including: freight, real estate, e-commerce enablement, ESG and supply chain technologies. The book value of non-controlled investments was KD 1.9 billion at the end of 2021. Agility takes stakes in companies and assets in high-growth industries in order to create value for its shareholders and expose Agility companies to innovative technologies and companies that can help them future-proof their own businesses.

Finally, our focus is growth. Agility is a long-term, multi-business operator and investor aiming to create value for our stakeholders with a disciplined investment strategy that focuses on companies in high-growth sectors with strong fundamentals, reinforced by management teams with strong records, best-practices governance, and alignment with the shareholders. We enter 2022 with confidence. We have a successful record of growing and scaling businesses sustainably and responsibly. We have shown that we know how to create and unlock value for our shareholders, customers, employees, and communities. We believe our best days lie ahead.



Tarek Abdulaziz Sultan Al-Essa Vice Chairman and CEO



Financial Highlights

Financial Highlights

Revenue

486 KD Mn

EBITDA

109 KD Mn

EPS

464.36 Fils

Operating Cash Flow

159 KD Mn

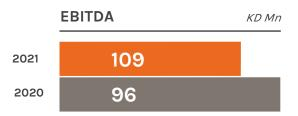
Total Assets

2,905 KD Mn

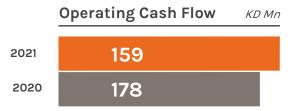
Equity attributable to Shareholders of the parent

2,059 KD Mn









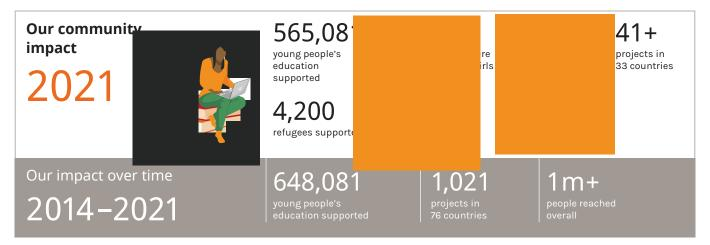






Social Responsibility and Sustainability

Community Investment



OUR APPROACH TO COMMUNITY INVESTMENT

Agility works to create a positive difference across the communities in which we operate, through our program of partnership and investment. To maximize social impact, we make investments based on four key principles:

- Focused. We target our investments towards education and training, employment readiness and entrepreneurial skills development.
- Partnership based. We work with registered charities to amplify our impact.
- Long-term. We aim to create partnerships of three-years or more, designed for iterative impact.
- Local. We focus on our key operational markets, where we can combine financial investment with the skills, expertise and volunteer times of our teams.

We prioritize projects that advance youth education, employment, entrepreneurship and technology, with a focus on supporting refugees and improving gender equality. We also continue to provide humanitarian partners with expertise and donated services during major natural disasters, and to support our employees to give their time and skills to causes close to their hearts.

OUR COMMUNITY GOALS

Goal	Progress in 2021
Support the education of 5,000 young people per year	565,081
Support 5,000 refugees per year	4,200
Ensure at least 50% of the people we support are women or girls	(estimated) 49%

2021 PARTNERSHIPS IN ACTION

In 2021, Agility invested in 41+ community partnerships in 33 countries reaching more than 568,000 people. Since 2014, Agility has completed 1,021 projects in 76 countries reaching more than 1 million people.

Youth employment is a significant development challenge in emerging markets such as the Middle East. We support education and skills development, as well as providing on-the-job training programs to build the skills of young people and prepare them for the future of work. This year we continued to give students access to digital learning in the context of the Covid-19 pandemic.

In addition, we continued long running partnerships with organizations such as the United Nations High Commissioner for Refugees (UNHCR), supporting refugees to access shelter and essential facilities.

We are committed to supporting men and women equally through the initiatives we fund.

SUPPORTING FINANCIAL LITERACY AND **ENTREPRENEURSHIP GLOBALLY**

Number of beneficiaries: 560,000 % female: 50% (estimated)

We funded the development and translation of Aflatoun International's AflaYouth financial literacy and entrepreneurship curriculum into Arabic, French, Russian and Spanish. AflaYouth will be accessible through Aflatoun's network of more than 50 NGOs in 30 countries in the Middle East, North and West Africa, Central and South America and East Europe. Students aged 16-24 can access online and in-person training, support, mentoring and learning to aid their transition into the formal

teachers' training manual to support educators around the world to deliver the curriculum.

labor market or help them launch an entrepreneurial career. With Agility's support, Aflatoun International is also developing a


Read more: https://sustainability.agility.com/project/agility-and-aflatoun-partner-to-provide-educational-opportunities/

PROVIDING ESSENTIAL SUPPORT TO REFUGEES IN MALAYSIA AND JORDAN

Number of beneficiaries: 4,200

% female: 50%

The United Nations High Commissioner for Refugees (UNHCR) outreach center in Johor, Malaysia provides shelter, education, healthcare, skills training and other critical services to refugees, most of whom are Rohingya. Agility helps to fund the center, which houses more than 50 Malaysian community organizations and will reach an estimated 12,000+ beneficiaries once operating at full capacity.



This initiative is part of our ongoing partnership with UNHCR. Through the partnership this year, we also supported 183 Syrian refugees in Jordan with job skills training and job placement assistance. Employee fundraising further supported UNHCR's mission of providing food, shelter and water to refugees around the world.

This year, Agility directly reached 4,200 refugees with some form of assistance. When accounting for dependents and families, this number increases to approximately 16,000 people, according to UNHCR.

Read more: https://sustainability.agility.com/project/five-years-supporting-unhcr/

PREPARING FOR THE WORLD OF WORK **IN KUWAIT**

Number of beneficiaries: 32

% female: 50%

Each year, Agility supports INJAZ, an NGO based in Kuwait that helps young people develop the skills required to start their own businesses and work in the private sector. Since the start of the partnership in 2007, Agility volunteers have mentored nearly 1,500 students from Kuwait high schools and universities. We have supported INJAZ in entrepreneurial training and skills development that have reached more than 100,000 young people to date.



Read more: https://www.linkedin.com/posts/agility_injaz-kuwait-activity-6899283388990050305-bfe2

MENTORING STUDENTS TO MEET COMMUNITY CHALLENGES IN KUWAIT

Number of beneficiaries: 47

% female: 50%

For more than ten years, Agility has supported LOYAC, a Kuwait-based youth development NGO. Since the beginning of the partnership, Agility employees have mentored more than 350 students through the LOYAC KON Entrepreneurship program in collaboration with Babson College, Boston, USA. Participants are mentored to help them develop ideas for responsible business solutions to pressing challenges, before eventually presenting their plans to a jury panel for feedback. Since the

start of the partnership, we have supported LOYAC in entrepreneurial and professional skills development and community service reaching more than 100,000 young people and beneficiaries around the world.

Read more: https://sustainability.agility.com/project/agility-kuwait-supports-loyac-students/

ENABLING WOMEN TO DEVELOP CODING SKILLS IN GHANA

Number of beneficiaries: 175

% female: 62%

Since 2018, we have supported a community training program at the Agility Logistics Park in Tema, Ghana, partnering with Oiada International to offer technical and vocational training to local students. This year, we also supported Soronko, a local NGO, to join the program. This new partnership has so far enabled 110 women to learn coding, computer skills and soft skills to support their employability



and encourage entrepreneurship. To date, nearly 700 students have completed courses as part of the Agility program.

Read more: https://sustainability.agility.com/project/agility-oiada-vocational-training-center-in-tema/

SUPPORTING SKILLS DEVELOPMENT IN COTE D'IVOIRE

Number of beneficiaries: 190

% female: 60%

In 2021, we launched an entrepreneurial and life skills training program in Cote D'Ivoire, in partnership with International Rescue Committee (IRC). In this two-year partnership at the Agility Logistics Park in Abidjan, we are providing funding, classroom space, computers and internet access that are being used to teach young people basic technology and soft skills. The content includes financial management, entrepreneurship, gender equality awareness, and business plan development support. At the end of the program, students will have



access to financial resources to start a business or will receive help finding jobs. The program also offers a vocational training track, focusing on agriculture or information and communications technology.

Read more: https://sustainability.agility.com/project/agility-international-rescue-committee-to-train-youth-in-cotedivoire/

SUPPORTING EDUCATION IN INDIA

Number of beneficiaries: 582

% female: 50%

Agility supports two schools in Kuknoor and Velpur villages in India. Following refurbishment support and equipment donation in Kuknoor, we continue to support teacher and staff salaries at both schools. Since the beginning of the partnership, school enrollment in Kuknoor increased from 186 to 328 students, and overall the program has supported 2,338 students.

Read more: https://sustainability.agility.com/project/agility-adopts-aschool-in-kuknoor-village/



FACILITATING ONLINE LEARNING IN BANGLADESH

Number of beneficiaries: 458

% female: 50%

In our fifth year of partnership, we supported the Gulshan Literacy Project in Bangladesh to give students access to digital learning in the context of the Covid-19 pandemic. We provided funding for internet connections, laptops and photocopiers, and to support teacher training on administering online education programs. Over the life of this partnership we have supported more than 2,300 children with improved access to education.



Read more: https://sustainability.agility.com/project/bangladesh-continues-to-support-a-literacy-program/

IMPROVING THE LIVES OF DISABLED CHILDREN IN KUWAIT

We continued our three-year partnership with the Kuwait Society for the Handicapped to build and kit out the first sensory gym in the country built to international standards. The gym is part of the NGO's Children's Rehabilitation Unit and is fitted with clinical equipment and furniture designed to improve users' sense of movement, body positioning, balance and spatial awareness.

Read more: https://sustainability.agility.com/project/agility-and-ksh-to-build-the-first-sensory-gym-offering-free-treatments-in-kuwait/



ALSO IN 2021

Earth Day

We joined with others in the global community to celebrate Earth Day and reflect upon our impact on the planet. This year, due to pandemic restrictions, we went digital. Employees in 11 countries shared their favorite vegetarian recipes, planted more than 280 flowers, trees and herbs, joined two clean-up activities in their local communities, and participated in Earth Hour. Agility has been celebrating Earth Day every year since 2007.

Humanitarian Support

- Donated money to International Medical Corp operations in Lebanon a country in economic crisis for the purchase of essential medicines that will treat approximately 2,500 people.
- Partnered with National Aviation Services and Help Liberia to fund the transportation of hospital materials and equipment for Covid-19 response in Liberia, supporting the treatment of an estimated 2,000 people.



Corporate Governance Report

Introduction

Agility Public Warehousing Company KSCP continuously strives to comply with the international best practices in Corporate Governance and all the applicable rules and regulations set by the regulatory authorities. In addition, the company ensures compliance with all its legal obligations in accordance with its articles of association and internal and policies.

Agility approaches its corporate governance implementation through its Board of Directors which consists of an appropriate number of members, a majority of which are non-executive Directors. The Board is keen on the effective oversight of the company's operations while maintaining a sound and transparent governance framework by utilizing the different committees formed by the Board.

The Board of Directors is assisted in its duties by four committees - Audit, Risk, Nomination and Remuneration and Sustainability. In addition to the Executive Management and internal and external auditors of the company.

Corporate Governance Rules and Regulations

Rule I: Construct a Balanced Board

Board Composition

Agility's Board of Directors is committed to improve the corporate governance and compliance culture across the Group. The Board adheres to all the applicable and relevant international best practices of corporate governance and recognizes that good governance is vital for the long-term success and sustainability of the Company.

The Board of Directors aims to protect the interests of all stakeholders. The Board, directly and indirectly through its committees, provides direction to executive management by laying down strategic frameworks and overseeing their implementation reflected through the overall performance of the Company. Moreover, the Board of Directors works to enhance the competitiveness of the Company to achieve high growth rates, which benefits the shareholders.

Agility has a balanced Board structure with diverse backgrounds, expertise and qualified skills to positively impact the Company's performance and enhance its financial position and market share taking into account the nature and size of its business structure.

The Board of Directors consists of seven members with a majority of non-executive members and independent members. When it comes to duties, the company ensures that the Board of Directors has sufficient time to perform their duties and responsibilities.

Agility Board Members are:

Name	Position	Туре	Background	Date of appointment
Henadi Al-Saleh	Chairman	Executive	Bachelor in Economics	02 April 2019
Tarek Sultan	Vice Chairman & CEO	Executive	Master in Business Administration	02 April 2019
Sultan Al-Essa	Member	Non-Executive	Bachelor in Business Administration	02 April 2019
Khaled Al Fadhalah	Member	Non-Executive	Bachelor in Business Administration	09 May 2021
Naser Al-Rashed	Member	Independent	Master in Business Administration	02 April 2019
Faisal Al-Essa	Member	Non-Executive	Bachelor in Business Administration	02 April 2019
Essam Al-Mailam	Member	Non-Executive	Bachelor in Architectural Engineering	02 April 2019
Sonia Al Sharafi	Board Secretary	Board Secretary	More than 25 years of experience	02 April 2019

Summary of registering, coordinating, and archiving the Board's minutes of meetings:

The Board secretary, who is appointed by the Board, ensures that all Board members receive the required information, documents and records related to the Company in a timely manner. The Board Secretary is also responsible for all matters related to the Board's meetings including agendas, invitations to members, minutes of discussions and tallying results of the votes, in-addition to ensuring the Board members are notified of meeting dates ahead of time, taking into account emergency meetings.

The secretary archives the minutes of meetings and numbers the minutes accordingly, noting the date, place, and the time of the meeting. The secretary also ensures proper communication between the Board members and Company's stakeholders.

The Board of Directors held 10 meetings during 2021, and attendance was as follows:

Meeting record													
	Name	27 Jan 2021	14 Mar 2021	24 Mar 2021	27 Apr 2021	6 May 2021	11 May 2021	3 Jun 2021	12 Aug 2021	8 Sep 2021	11 Nov 2021	Attendance	Absence
	Henadi Al-Saleh	$\sqrt{}$	\checkmark	\checkmark	√	$\sqrt{}$	$\sqrt{}$	\checkmark	√	√	$\sqrt{}$	10/10	0
	Tarek Sultan	\checkmark	√	√	√	$\sqrt{}$	$\sqrt{}$	√	√	√	\checkmark	10/10	0
	Sultan Al-Essa	$\sqrt{}$	$\sqrt{}$	√	√	$\sqrt{}$	$\sqrt{}$	$\sqrt{}$	√	√	$\sqrt{}$	10/10	0
	Khaled Al Fadhalah	X	Χ	Χ	Χ	Χ	Χ	√	√	√	$\sqrt{}$	4/4	0
	Naser Al-Rashed	$\sqrt{}$	$\sqrt{}$	$\sqrt{}$	√	$\sqrt{}$	$\sqrt{}$	$\sqrt{}$	$\sqrt{}$	√	$\sqrt{}$	10/10	0
	Faisal Al-Essa	$\sqrt{}$	$\sqrt{}$	$\sqrt{}$	√	$\sqrt{}$	$\sqrt{}$	$\sqrt{}$	√	√	Х	9/10	1
	Essam Al-Mailam	$\sqrt{}$	$\sqrt{}$	$\sqrt{}$	$\sqrt{}$	$\sqrt{}$	$\sqrt{}$	\checkmark	$\sqrt{}$	$\sqrt{}$	$\sqrt{}$	10/10	0

^{*} A √ is indicated for the member's presence and X for his / her absence to determine attendance and commitment Mr. Khalid Al Fadhallah was appointed by PIFSS in May 2022

Rule II: Establish Appropriate Roles and Responsibilities

During the year 2021, Agility's Board of Directors played an active role in overseeing the performance of the company and ensuring it complied with all Corporate Governance requirements as set by the Capital Markets Authority. When performing their duties, members of the Board follow a Charter that outlines the roles and responsibilities of the members, Chairman, and Executive Management in accordance with the rules and regulations of Corporate Governance.

Roles and responsibilities of the Board of Directors:

- Approving the company's strategies, goals, plans and policies.
- Acknowledging annual estimated budgets and approving periodic and annual financial statements.
- Supervising company's main capital expenditure, assets acquisitions and disposal of the same.
- Safeguarding accuracy and validity of information to be disclosed in accordance with applicable disclosure and transparency policies and procedures.
- Ensuring company's compliance with policies and procedures that are in line with internal applicable rules and regulations.
- Establishing effective communication channels that allow the company's shareholders to view the various aspects of the company's activities and any material developments on a continuous and periodic basis.
- Establishing a corporate governance framework and monitoring its effectiveness.
- Follow up on the performance of each Board member and the Executive Management according to set key performance indicators.
- Preparing annual Corporate Governance report and including it in the Annual Report to be presented in the Annual General Assembly for the company.
- Establishing committees that follow a charter specifying the term, structure and responsibilities of each and how the Board of Directors monitors and evaluates its performance.
- Ensuring that the company's approved policies and procedures are characterized by transparency, which allows for a sound decision-making process.
- Preparing and approving job descriptions that portray the roles and responsibilities of each member of the Board of
- Defining the authority delegated to the Executive Management and the scope of work.
- Monitoring and overseeing the performance of the Executive Management and ensuring that it performs all the tasks entrusted to them.
- Determining employees' bonus schemes.
- Appointing or dismissing any of the members of the Executive Management.
- Ensuring the effectiveness and adequacy of internal control systems and that the company has appropriate control systems to measure and manage risks periodically.
- Setting a policy for governing the relationship with stakeholders and a mechanism for regulating transactions with related parties to avoid conflict of interests.

Roles and responsibilities of the Board Chairman:

- Ensuring the Board discusses all major matters effectively and in a timely manner.
- Encouraging effective contribution by all members of the Board of Directors during meetings.
- Representing the company with third parties in accordance with the company's articles of association.
- Ensuring effective communication with shareholders and reflect their views to the Board
- Encouraging constructive relations and effective cooperation between the Board of Directors and Executive Management.
- Promoting a culture of constructive criticism.

During 2021, the Board of Directors carried out its duties in line with its role and responsibilities, including:

- 1. Approved the Company's full year plan and monitored the performance of the company compared to this plan.
- 2. Monitored the performance of the Board committees and the Executive Management and ensured that they followed and implemented all the tasks assigned to them.
- 3. Followed up on the implementation of the COVID-19 recovery plan, whose effect continued to the year 2021.
- 4. One of the main achievements is approving selling GIL to DSV in exchange for 8% stake in DSV.

Roles and responsibilities of the Executive Management:

The company has a team of highly qualified Executive Management members able to carry out all the major duties entrusted to them in accordance with the Corporate Governance framework. Responsibilities of Executive Management include:

- Executing company's strategic plans, as well as ensuring adequacy and efficiency of the strategic frameworks established by the Board of Directors.
- Preparing periodic reports (financial and non-financial) demonstrating company's performance during a specified period..
- Establishing a complete and integrated accounting system and preparing financial statements in accordance with the International Accounting Standards approved by the Authority.
- Managing daily business affairs and activities, in addition to managing company resources optimally.
- Participating actively in building and developing a culture of ethical values across the company
- Establishing internal audit and risk management systems and ensuring its efficiency and sufficiency.

Board Committees

Part of the Board's responsibilities is to establish Board committees in order to enable it to perform its duties effectively and in line with the company's needs and working conditions. The Board of Directors has formed committees in accordance with the rules and regulations of the Corporate Governance policy set by the Capital Markets Authority. The Board Committees are:

- Audit Committee
- Risk Management Committee
- Nominations and Remuneration Committee
- Sustainability Committee

Audit Committee	Formed Period		Members	Meetings
	9 May 2019	3 years	3	4
	Name	Role	Classification	Attendance
Members	Naser Al-Rashed	Chairman	Independent	4/4
	Sultan Al-Essa	Member	Independent	4/4
	Faisal Al-Essa	Member	Non-executive	3/4

Roles and responsibilities

- Review periodic financial statements prior to their submission to the Board of Directors and provide opinions and recommendations in order to ensure fairness and transparency of financial statements.
- Recommend to the Board of Directors the appointment or reappointment of external auditors, ensuring their independence and follow up on their duties.
- Review and monitor the auditors' observations.
- Study the accounting policies used, understand their impact on the financial statements and make recommendations to the board of directors.
- Evaluate the effectiveness of the internal audit systems and submit a report on that to the Board of Directors.
- Supervise the internal audit department and approve the audit plans proposed by it.

- Review internal audit and regulatory bodies' reports.
- Recommend the appointment or removal of the Director of Internal Audit and evaluate his performance.
- Ensure that the company complies with relevant laws and policies.

Committee main achievements in 2021:

- 1- Reviewed the financial statements before submitting them to the Board on quarterly basis.
- 2- Reviewed the external auditor's notes.
- 3- Reviewed applicable accounting policies and ensured that they correctly reflect the company's financial position.
- 4- Reviewed the reports of the Internal Audit Department periodically and ensured that the necessary measures are taken.
- 5- Recommended the appointment of external auditors.
- 6- Held periodic meetings with the external and internal auditors.
- 7- Studied the accounting treatment for the sale of Global Integrated Logistics (GIL) in exchange for an 8% stake in DSV Panalpina and the inclusion of this investment in the financial statements.

Risk Management	Formed	Period	Members	Meetings
Committee	9 May 2019	3 years	4	7
	Name	Role	Classification	Attendance
	Naser Al Rashed	Chairman	Independent	7/7
Members	Tarek Sultan	Member	Executive	7/7
	Essam Al Mailam	Member	Non-executive	7/7
	Khaled Al Fadhalah	Member	Non-executive	2/2

Roles and responsibilities:

- Prepare and review risk management strategies and policies prior to getting them approved by the Board of Directors and verifying application of such strategies and policies in a manner appropriate to the company's nature and level of activities.
- Ensure availability of resources and systems sufficient for risk management.
- Ensure the independence of the risk management employees and that they fully understand the risks surrounding the company, and work to increase employees' awareness of the risk culture.
- Prepare periodic reports on the nature of risks surrounding the company and presenting them to the Board of Directors.

Committee main achievements in 2021:

- 1- Monitored and followed up with the implementation of the risk management function action plan.
- 2- Review and approve the reports prepared by the risk management function.
- 3- Identified the new risks the company might face in 2021.
- 4- Studied related parties transaction and presented them to the Board of Directors.

Nomination and	Formed	Period	Members	Meetings
Remuneration Committee	9 May 2019	3 years	3	4
	Name	Role	Classification	Attendance
Members	Faisal Al-Essa	Chairman	Non-executive	4/4
Members	Naser Al-Rashed	Member	Independent	4/4
	Tarek Sultan	Member	Executive	4/4

Roles and responsibilities:

- Recommending nomination or re-nomination of members for Board members and Executive Management.
- Setting a clear remuneration policy for Board members and Executive Management.
- Determining the required and appropriate skills for the Board of Directors and reviewing those requirements on an annual basis.
- Develop job descriptions for the Board members.
- Prepare a governance report on an annual basis that includes the total remuneration granted to Board members, Executive management and managers.

Committee main achievements in 2021:

- 1- Ensure that the company's organizational structure is in line with the business needs.
- 2- Prepared a report on the remuneration granted to Board members, Executive Management and managers in accordance with the resolution No. 43 of the year 2021.
- 3- Ensure the independency of the independent board members.

Sustainahility Committee	Formed	Period	Members	Meetings
Sustainability Committee:	9 May 2019	3 years	3	1
	Name	Name Role		Attendance
Members	Tarek Sultan	Chairman	Executive	1/1
Members	Nasser Al-Rashed	Member	Independent	1/1
	Khaled Al Fadhallah	Member	Non-executive	1/1

Roles and responsibilities:

- Review Agility's significant strategies, performance, activities and policies regarding sustainability and provide recommendations to the Board.
- Monitor the Company's relationships with external stakeholders regarding significant ethics & compliance, health & safety, labor practices, environmental performance, community engagement, and charitable activities matters.
- Advise the Board and the management on strategies that affect and enhance the Company's role and reputation among
 its stakeholders.

Committee main achievements in 2021:

- 1- Reviewed the sustainability team's progress update.
- 2- Reviewed the results of external assessments of the company's sustainability performance, including FTSE4Good and Ecovadis ratings.
- 3- Reviewed and accepted the sustainability team's 2022 strategy proposal following the sale of Agility Global Integrated Logistics.

Ensuring Board Members receive information and data accurately and in a timely manner

The Board Secretary ensured effective flow of information and coordination between members of the Board of Directors. The company has an advanced information technology infrastructure that ensures Board members obtain information in a timely and accurate manner in accordance with relevant laws. Additionally, during Board meetings, the Board of Directors has the right to access any information they seek related to the company or its activity.

Rule III: Recruit Highly Qualified Candidates for Members of a Board of Directors and the Executive Management

Board members' biographies:

Henadi Al- Saleh - Chairperson

Henadi Al-Saleh is the Chairperson of Agility's Board of Directors, and has been designated one the most powerful businesswomen in the Middle East by Forbes Magazine.

Al-Saleh oversees the company's corporate governance program while safeguarding the interests of investors and stakeholders. She also leads the company's technology ventures team, which partners with start-ups and entrepreneurs that are reshaping the supply chain.

Before joining Agility, Al-Saleh was the head of debt/equity capital markets at NBK Capital in Kuwait. Al-Saleh earned a Bachelor of Economics from Tufts University. She sits on the board of Kuwait's Chamber of Commerce and the Gulf Warehousing Company in Qatar.

Tarek Sultan - Vice Chairman

Tarek Sultan is the Vice Chairman of Agility. Sultan assumed leadership of the company in 1997, and spearheaded company's growth into a business with a market cap of \$7 billion. Agility is a pioneer in emerging markets, a leader and investor in supply chain services and innovation, and champion of sustainable business.

Sultan is a member of the Board of Directors of DSV A/S, a global top-three freight forwarding company, following DSV's acquisition of Agility's global logistics business in 2021. Sultan has also previously served as advisor to the Singapore Economic Development Board, sat on Wharton's International Advisory Council, and served as a member of the Board of Directors of Gulf Bank and Burgan Bank.

Sultan is an active supporter of the World Economic Forum (WEF), and is a member of the WEF's International Business Council, which brings together 120 business leaders to represent global business from all industries. He is also a Steward of the WEF's Stewardship Board of the Platform on Shaping the Future of Mobility and a Governor of the World Economic Forum's Supply Chain & Transport Industry Community.

Before taking on his leadership role at Agility, Mr. Sultan was the managing director of New York Associates, a regional investment banking services provider and an associate with Southport Partners, a U.S. based corporate finance advisory firm specializing in the technology sector. Sultan holds an MBA from the Wharton School at the University of Pennsylvania and a Bachelor of Economics from Williams College.

Khaled Al-Fadhalah

Khaled Abdullah Hussain Al-Fadhalah is the Deputy Director for Pension and Social Security Affairs at the Public Institution for Social Security (PIFSS), Kuwait. Al-Fadhalah joined the PIFSS in 1982 and has more than thirty years of experience in business management and development.

Al-Fadhalah serves on the board of directors of a number of companies and institutions in Kuwait, including, but not limited to, the Industrial Bank, the Public Services Company and the Fujairah Cement Company. In addition, Al-Fadhalah is a member of the Board of Trustees of the Petroleum Employees Pension Fund, the Committee of Determination of Exceptional Pensions in the Council of Ministers, the founding committee representing government agencies in the National Fund for Small and Medium Enterprises, and the Supreme Council for the Disabled.

Al-Fadhalah holds a Bachelor in Business Administration from Kuwait University.

Sultan Anwar Al-Essa - Board Member

Sultan Anwar Al-Essa is the Chief Executive Officer and Vice Chairman of Union Real Estate Co. (UREC), a leader in developing, leasing and managing luxury apartments within Kuwait. Founded in 1975, UREC remains focused on providing the best service for its loyal customers.

Mr. Sultan has been with UREC since 2008. Prior to that, he worked at Petroleum Services Co., a privately owned company focused on supplying and servicing the oil & gas sector. Mr. Sultan graduated from Northeastern University in Boston with a degree in Business Administration.

Faisal Jamil Al-Essa - Board Member

Faisal Jamil Al-Essa is the Vice Chairman and Chief Executive Officer of Kuwait based National Real Estate Company K.P.S.C., one of the leading publicly traded real estate companies in the Middle East with more than \$US 2 billion in assets under management and projects and offices in more than ten countries. Before becoming Vice Chairman and Chief Executive Officer, Al-Essa served NREC by leading its business development function and as a Board member, chairman and MD of various subsidiary organizations. He is also Chairman of Kuwait Agro Holding one of the leading fruits and vegetable, poultry and dairy companies in the Middle East.

Al-Essa is a graduate of US based Barry University with a degree in Business Administration.

Nasser Al-Rashed - Board Member

Nasser Mohammed Al-Rashed is Chairman of Aswaq Trading Company, a leading privately held retailer in Kuwait that carries successful in-house brands. Under his leadership, Al-Rashed established the company as a reputable retailer that offers high quality fashion brands to Kuwait and the Middle East markets.

Al-Rashed has strong management experience in both public and private sectors, with previous senior roles in the Civil Aviation Authority and the Kuwait Fund for Arab Economic Development. He also served as a director in several boards of publicly listed companies in Kuwait.

Prior to his current role in Aswaq Trading Company, he was with the Public Warehousing Company where he held positions of increasing responsibility, serving as its Deputy General Manager, Managing Director, and Chairman.

Al-Rashed holds a bachelor degree in Engineering from Purdue University and an MBA from Santa Clara University, USA.

Essam Al-Mailam - Board Member

Essam Musaed Al Mailam has more than 20 years of experience in real estate development in Kuwait and abroad, held several positions in a number of shareholding companies as well as governmental institutions. He has also served as Chairman and Managing Director of Nakheel United Real Estate Company, and Chief Executive Officer of the Public Utilities Management Company, among other executive positions. Mr. Al Mailam is also the Chairman of Ahjar Holding Company, a Board member of Kuwait Petroleum International (Q8), and a member of the Committee for General Projects and Housing at the Kuwait Chamber of Commerce and Industry. Mr. Al Mailam holds a Bachelor degree in Architectural Engineering from the University of Miami, USA.

Nomination and Remuneration

The Board of Directors has formed the Nomination and Remuneration Committee in accordance with the rules stipulated in article 4-1 of the Corporate Governance Module.

Committee's main responsibilities are:

- Recommending nomination and re-nomination for members of the Board of Directors and Executive Management
- Setting clear remuneration policy for members of the Board And the Executives along with annual review of the required skills needed for the Board membership
- Preparing job descriptions for the members of the Board of Directors
- Preparing detailed annual report of all remuneration given to members of the Board and Executive Management

The Company, in compliance with the highest standards of transparency set forth in leading practices and Corporate Governance regulation, has prepared a detailed report on all the benefits awarded to the members of the Board and the Executive Management during 2021 as follows:

Board of Directors Remuneration

Summary of Board remuneration policy

Board remuneration is recommended by the Board Nomination and Remuneration Committee and approved by the shareholders during the general assembly meeting, and as stipulated by the Articles of Associations of the company, Board remuneration should not exceed 10% of the company's net profits after deducting depreciation and reserves. Total board remuneration for the year 2021 was as follows:

Remuneration and benefits for the members of the Board of Directors paid during the financial year 2021

		and benefits thro roved by the AGM	Remuneration and benefits through the subsidiaries		
Total Number of Members	Fixed remuneration and benefits (KD)	Variable Remuneration and benefits (KD)		Fixed remuneration (For executive Positions) (KD)	Variable Remuneration (For executive Positions) (KD)
	Salaries/Others	Annual Remuneration	Committees' Fees	Monthly Salaries	Bonus
7	N/A	140,000	350,000	95,380	1,000,000

Executive Management Remuneration

Summary of Board remuneration policy

Executive Management remuneration consists of two components. The first component is fixed compensation based on the level of responsibilities. The second component is variable remuneration linked to the achievement of previously approved targets. This compensation policy is reviewed by the Nomination and Remuneration Committee and relative departments on an annual basis. The total remuneration given to Executive Management for the year 2021 is as follows:

Total remunerations and benefits for the highest paid senior executives during the financial year 2021

		R	Remuneration and benefits through the subsidiaries							
Total Executive		Fixed remuneration and benefits (KD)					Variable remuneration and benefits (KD)		Fixed remuneration (KD)	Variable remuneration (KD)
positions	Monthly Salaries	Health Insurance	Annual Tickets	Housing Allowance	Transportations	Children's Education Allowance	Annual Bonus	Special Bonus	Salaries/ others	Bonus
5	466,283	26,967	8,766	45,400	7,200	N/A	1,666,034	35,600,000	N/A	N/A

Note: Bonus figure is what has been "paid" in 2021 for the year 2020 except for the exceptional bonus which is for the DSV deal in 2021.

Apart from DSV special bonus there was no material deviation from the company's compensation policy approved by the board. During 2021, Agility sold its logistics business to DSV, in exchange for 8% share in DSV Capital, and as a result Agility reported an exceptional gain of around KD 900 million and an increase of KD 900 million in shareholders' equity.

Rule IV: Safeguard the Integrity of Financial Reporting

Financial statements and external auditors

The Board of Directors and Executive Management provide a written undertaking affirming the soundness of financial statements, which represent all financial and operational aspects of the company, and that they have been prepared in line with International Standards approved by the Authority.

Financial Reports:

The company issues a set of financial reports on a regular basis, and they include:

- Periodic and annual financial information
- Earnings reports
- Annual reports

Audit Committee

The Audit Committee is considered one of the main pillars in applying sound Corporate Governance as the committee works to incorporate the culture of accountability inside the company by ensuring the soundness and integrity of financial reporting of the company.

The Board of Directors has established an Audit Committee according to the regulations in Article 5-6 of Chapter 15 of the Corporate Governance bylaws. The Audit Committee consists of three non-executive members, including an independent member, all of whom have specialized expertise consistent with the nature of the company's activity. Also, members of the committee possess the qualifications and practical experience in the fields of accounting and finance.

The Board of Directors has approved the committee charter that defines the terms, structure and responsibilities of the committee. The committee did not detect any contradictory views between the committee's recommendations and the Board of Directors' Resolutions. The committee meets four times a year on a quarterly basis.

Audit Committee responsibilities:

The Audit Committee has many regulatory functions in the company such as:

- Review periodic and annual financial statements prior to their submission to the Board of Directors.
- Recommend to the Board the appointment, re-appointment, or replacement of the external auditors, and specify their remuneration.
- Follow up on the work of the external auditors.
- Evaluate the efficiency of internal audit systems, and prepare reports and recommendations.
- Review the results of the internal audit reports.
- Review the outcome of regulatory bodies' reports.
- Verify company's compliance with relevant laws, policies and regulations.

With regard to the external auditor, the Audit Committee works to:

- Recommend to the Board of Directors the appointment, re-appointment or change of the external auditor, as well as, specify the appropriate remuneration. Moreover, the Audit Committee should ensure that the auditor is among the approved and licensed auditors by the relevant authorities.
- Verify the independence of the external auditor periodically before his or her appointment or reappointment. The committee should ensure that the external auditor does not perform any additional tasks which may affect the external auditor's independence.

Based on the above, the Audit Committee has recommended to the Board in 2021 the reappointment of new external auditors: Mr. Waleed Al-Osaimi / Ernst & Young - Aiban, Al Osaimi & Partners and Mr. Nasser Al-Bazei / RSM-Al Bazei and Partners which was later presented to the General Assembly for approval.

Rule V: Apply Sound Systems of Risk Management and Internal Audit

The company has appointed an external consultant, reporting directly to the risk committee, to perform its risk management responsibilities which includes, identifying and measuring the risks the company may face and gauging its risk appetite. The consultant has identified adequate internal control systems relevant to the activity of the company and the nature of its work. The risk manager has also worked on the development of regular periodic reporting systems to assist the company in performing its core functions. Members of the risk team have the proper qualifications to perform their jobs and they report directly to the risk committee.

Risk Management Committee

The Board of Directors has formed a Risk Management Committee according to the Corporate Governance regulations as outlined in Article 6-4 of Module 15 of the Capital Market Authority bylaws. The committee consists of four members from the Board of Directors: an executive member, an independent member, and two non-executive members, one of them chairing the committee.

The Risk Management Committee has a number of responsibilities:

- Assist the Board of Directors in identifying and evaluating the company's acceptable risk level.
- Prepare and review risk management strategies and policies and ensure they are appropriate to the company's nature and level of activities prior to getting them approved by the Board of Directors. The committee should also verify application of those strategies and policies.
- Verify independence of the risk management employees from activities that exposes the company to risks.
- Review the organizational structure of risk management and provide recommendations in this regard prior to the approval by the Board of Directors.
- Prepare periodic reports concerning the nature of risks facing the company and submit such reports to the Board of Directors.

Summary of the efficiency of company Systems of Control and Internal Audit:

The company has efficient internal control systems that cover all of its activities and maintain the company's financial soundness, data accuracy, and operations effectiveness in various aspects. Within its organizational structure, the company implements the dual control audit (Four Eyes Principles), which are:

- 1. Sound identification of authorities and responsibilities
- 2. Clear separation of roles to eliminate conflict of interest
- 3. Inspection and dual audit
- 4. Dual signature
- 5. An approved authority matrix and segregation of duties
- 6. Implementing policies and procedures to be followed while doing business
- 7. Advanced IT systems (trasfora approval process) for approval process and separation of duties
- 8. Advanced IT systems for protection (next generation firewalls, network intrusion detection systems, Unified Threat Management (UTM) Appliances, 2FA for remote access, Al based Antivirus

The company has appointed an independent company (Deloitte) to evaluate and review the internal audit systems in place and prepare a report in this regard (Internal Control Report) to be presented to the Capital Markets Authority. The report was concluded with minor observations, and the Board has delegated the responsible departments to take actions accordingly.

Internal Audit Department

Agility's Internal Audit Department enjoys full technical independency by reporting directly to the Internal Audit Committee. The department should ensure that all policies and procedures are followed properly within all departments and the current systems are capable to evaluate the efficiency of the company's daily operations and its ability to encounter the unforeseen market changes. The department prepares periodic reports on all the work done including their recommendations to be presented to the internal audit committee, which then presents its report to the Board

Rule VI: Promote Code of Conduct and Ethical Standards

The company, represented by the Board of Directors, the Executive Management and its employees, believes that the professional and ethical standards are of the most important aspect in the company's success. Upon this belief, the company complies with the approved code of conduct in this regards. The policy touches upon important aspects, such as the relationship with trading partners, the integrity of financial data, as well as the safety of information and the environment. The Board of Directors, Executive Management, and employees are required to follow these policies in all of their job functions and duties.

Summary of the policies and mechanisms to reduce the conflicts of interest:

The Conflict of Interest policy is an integral part of the Company's compliance to the principles of integrity and fairness in dealing with stakeholders and sets out the disclosure mechanisms and procedures for dealing with conflicts of interest. The policy verifies that all the decisions taken by the Board of Directors are in the best interest of the company and that the Board is appropriately dealing with expected and potential conflict of interest. The policy also articulates the roles of the Board of Directors, Executive Management, the internal audit department, and the company's general assembly in the case of a conflict of interest.

Rule VII: Ensure Timely and High-Quality Disclosures and Transparency

Summary of applying disclosure and presentation mechanisms that are accurate and transparent:

Disclosures are meant to outline material information (financial and non-financial) that concern investors and stakeholders. Disclosures are released regularly (specific financial periods) or immediately when a significant event happens to ensure that all related parties receive the news and no party is able to exploit the information.

The company is committed to a work environment that is transparent and in accordance with the best Corporate Governance practices and in compliance with the requirements of regulatory authorities. The company has approved a detailed policy related to disclosures and transparency that outlines material information that requires disclosures. This policy is reviewed regularly to reflect any amendments issued by the regulators. Detailed disclosures are considered essential for evaluating company's performance and contribute to the understanding of the structures, activities, and processes applied by the company in regards to ethical standards.

The disclosure policy outlines all kinds of disclosures related to the company and gives general guidance to the disclosure department in carrying out its duties effectively and efficiently. The company has prepared a special document that illustrates all the periodic reports and records that are related to regulatory bodies.

Brief on the application of the disclosures record and its requirements:

The company has created a record of disclosures for the members of Board of Directors and Executive Management, which is updated on a regular basis and can be accessed by any shareholder without any fee or charge.

A brief summary on the requirements to form the investor relations department:

The company has an Investor Relations department that is responsible for providing all the necessary data, information, and reports that are relevant for its investors. The department is appropriately independent, being able to provide whatever information or data when requested. All company's disclosures are available on the website with the department's contact information if required.

Brief on the development of a basic structure of IT systems that are required the disclosures

The company has developed an advanced IT system that is used for its financial and nonfinancial activities. The company's finance, human resource, and legal departments have a unique IT system to carry their work plus a software that was created by the IT department to identify and segregate duties. In addition to a shareholders' application that can save and track all shareholders activities and information.

The company has also developed a frequently updated website that efficiently displays all appropriate data, information, and disclosures of its activities that help shareholders and investors exercise their rights and evaluate the company's performance.

Rule VIII: Respect the Rights of Shareholders

Summary on applying the requirements of identifying and protecting the general rights of shareholders to ensure the fairness and equality:

A sound governance system ensures that all shareholders are treated with fairness. The company strives to treat all shareholders equally and discloses all information necessary according to the regulations set by of the Capital Markets Authority. The company seeks to achieve the highest level of transparency, accountability, and effective management through the application of efficient strategies, objectives, and policies meant to comply with the regulatory and ethical responsibilities.

The company's articles of association and regulations clearly states all the rights of the shareholders, in a manner that achieves fairness and equality without contradiction with the applicable laws, regulations, resolutions and instructions issued in this regard.

Moreover, the company strives to strengthen its communication with its investors and financial analysts. The Investor Relations Department is the point of contact between the company and its shareholders or potential investors.

Summary on creating and retaining a special record from the Clearing Agency to include the requirements of monitoring shareholder data:

For purposes of ongoing monitoring of all matters related to shareholders' data, the company created and maintains a special record at the Kuwait Clearing Company (KCC), containing all the necessary information related to shareholders. The KCC updates this record on a regular basis. The data is maintained with the highest degree of confidentiality.

Brief on how to encourage the shareholders to participate and vote in the company's general assembly meetings:

The articles of association include all shareholder rights with regard to the general meetings and attendance of those meetings. The articles also include the agenda, voting rights, and voting mechanism as well as effective participation in the discussions. The company has developed a policy for the protection of shareholders' rights that is available for all shareholders to view.

Rule IX: Recognize the Roles of Stakeholders

Brief on the conditions and policies that ensure the protection of the rights of stakeholders:

The company respects and protects the rights of stakeholders in all its dealings, whether internally or externally. The company believes that the contributions of stakeholders are important in establishing company's competitiveness and in supporting the levels of its profitability. In order to prevent conflicts of interest between dealings with stakeholders, whether they are agreements or transactions with the company, and the interest of shareholders, the following is considered:

- No stakeholders shall be given any advantages or preference in any transactions that are part of the company's activities.
- The company implements and follows clear policies and procedures including a clear mechanism of awarding agreements and transactions of various types.

Brief on how to encourage Stakeholders to keep track of the company' various activities:

The company has developed a policy to ensure the acknowledgement and protection of the rights of stakeholders through various rules and measures. The policy is available for stakeholders in order to help them understand their rights and obligations. The policy also sheds some light on how to provide stakeholders access to all necessary information and data related to their activities.

The company also maintains a complaints section on its website and a hotline to report any complaints.

Rule X: Encourage and Enhance Performance

Summary on the development of mechanisms that allow the Board members and Executive Management to attend training programs and courses regularly:

Continuous training of the Board members and Executive Management is a cornerstone of good governance rules and enhances the company's performance.

The company has a clear policy that allows Board Members and Executive Management access to training programs, internally and externally, on a regular basis. As for the Board members, they are also encouraged to regularly attend events and conferences to help them be up to date with the company's business and standing. In addition, the board members are kept updated by the Executive Management with all new regulations and their impact on the company's business.

Brief on the evaluating the performance of the Board of Directors as a whole as well as the performance of each Board member and Executive Management:

As per the Board of Directors' charter, an annual self-assessment exercise has to be done by Board and committee members to evaluate the performance of the Board and the committees during the year. The evaluation is based on certain financial and non-financial set of performance measurement indicators tied to the achievement of strategic goals of the company.

As for the Executive Management members, their performance is evaluated on a regular basis through set of key performance indicators that are consistent with the company's goals.

Brief on the Board of Directors' effort to assert the importance of corporate value creation with the employees at the company through continuous endeavor to achieve the company strategic goals, and key performance indicators:

The Board of Directors work continuously to assert and encourage corporate value creation in the short, medium, and long term through developing processes and procedures to achieve company's strategic objectives and improve levels of employees' performance and stimulating them to work continually to contribute to Company's performance.

Rule XI: Focus on the Importance of Corporate Social Responsibility

Summary on the application of a policy intended to accomplish a balance between the company's business goals and corporate social responsibility goals:

At Agility, we take our responsibility and continued commitment to act with integrity and give back, seriously. It's the right thing to do, and it's good for our business. A culture of acting responsibly benefits the communities where we work, contributes toward a cleaner planet, adds to the sense of pride and collective spirit among our employees, and it strengthens our relationships with customers and shareholders. Guided by our Code of Business Ethics & Conduct, we responsibly manage Environment, Social and Governance issues as demanded and required by our customers, communities, employees and shareholders.

Brief on the programs and mechanisms that help to highlight company efforts in the field of social work:

Social responsibility and environmental sustainability are things we take seriously, at every level of our company, and they are part of our engagement strategy with our customers, employees, suppliers and communities. We have a number of mechanisms and programs we use to manage these issues including Board Committee engagement on identified material issues, as well as a comprehensive approach to program management that includes periodic, timely and transparent external reporting. For more details, please see the company's publically available sustainability website.

Independent Member Declaration

اقرار عضو مجلس الادارة المستقل

اقر انا الموقع ادناه/ ناصر محمد الراشد بصفتي عضو مجلس ادارة في شركة أجيليتي للمخازن العمومية ش.م.ك.ع بمعرفتي بشروط الاستقلالية المذكورة ادناه والمنصوص عليها تفصيلاً في الكتاب الخامس عشر (حوكمة الشركات) من اللائحة التنفيذية للقانون رقم 7 لسنة 2010 وتعديلاتهما، كما اقر أيضاً بانه في حالة فقدان أي شرط من شروط الاستقلالية باني سأقوم بإخطار كلاً من لجنة الترشيحات والمكافآت وكذلك مجلس إدارة الشركة في هذا الشأن.


شروط الاستقلالية:

- 1. اني لا أملك 5% او أكثر من أسهم الشركة كما أنني لا أمثل أياً من المساهمين الذين يملكون 5% او اكثر من اسهم الشركة.
- آ. ان ليس لي صلة قرابة من الدرجة الأولى مع أياً من اعضاء مجلس الادارة أو الادارة التنفيذية بالشركة او في اي من مجموعتها او الاطراف الرئيسية ذات العلاقة مع الشركة.
 - 3. اني لست عضوا في مجلس ادارة اي شركة من المجموعة الخاصة بالشركة.
 - 4. انى لست موظفاً بالشركة او باى شركة من مجموعتها او لدى اياً من اصحاب المصالح.
 - انى لست موظفاً لدى الاشخاص الاعتباريين الذين يملكون حصص سيطرة فى الشركة.
 - e. ان ليست لى مصلحة او علاقة مع الشركة قد تؤثر على استقلاليتي واقر باني على علم بالمهام والمسؤوليات الخاصة بعضو مجلس الادارة المستقل.

لتوقيع

ناصر الراشد







Ernst & Young Al Aiban, Al Osaimi & Partners P.O. Box 74 18–21st Floor, Baitak Tower Ahmed Al Jaber Street Safat Square 13001, Kuwait Tel: +965 2295 5000 Fax: +965 2245 6419 kuwait@kw.ey.com ey.com/mena



Arraya Tower 2, Floors 41 & 42 Abdulaziz Hamad Alsaqar St., Sharq P.O. Box 2115, Safat 13022, State of Kuwait

> T +965 22961000 F +965 22412761 www.rsm.global/kuwait

INDEPENDENT AUDITORS' REPORT TO THE SHAREHOLDERS OF AGILITY PUBLIC WAREHOUSING COMPANY K.S.C.P.

Report on the Audit of Consolidated Financial Statements

Qualified Opinion

We have audited the consolidated financial statements of Agility Public Warehousing Company K.S.C.P (the "Parent Company") and its subsidiaries (collectively, the "Group"), which comprise the consolidated statement of financial position as at 31 December 2021, and the consolidated statement of income, consolidated statement of comprehensive income, consolidated statement of cash flows and consolidated statement of changes in equity for the year then ended, and notes to the consolidated financial statements, including a summary of significant accounting policies.

In our opinion, except for the possible effects of the matter described in the Basis for *Qualified Opinion* section of our report, the accompanying consolidated financial statements present fairly, in all material respects, the consolidated financial position of the Group as at 31 December 2021, and its consolidated financial performance and its consolidated cash flows for the year then ended in accordance with International Financial Reporting Standards (IFRSs).

Basis for Qualified Opinion

As stated in Note 11 to the consolidated financial statements, the Group's investment in and loan to Korek Telecom ("Korek") is carried at KD 109,293 thousand (2020: KD 110,078 thousand) and KD 35,169 thousand (2020: KD 35,464 thousand) respectively in the consolidated statement of financial position as at 31 December 2021. We were unable to obtain sufficient appropriate audit evidence about the investment in Korek and the recoverability of the loan due to the nature and significant uncertainty around the investment and outcome of the arbitrations. Consequently, we were unable to determine whether any adjustments to the carrying value of the investment and loan to Korek was necessary.

We conducted our audit in accordance with International Standards on Auditing (ISAs). Our responsibilities under those standards are further described in the Auditor's Responsibilities for the Audit of the Consolidated Financial Statements section of our report. We are independent of the Group in accordance with the International Ethics Standards Board for Accountants' International Code of Ethics for Professional Accountants (including International Independence Standards) (IESBA Code), and we have fulfilled our other ethical responsibilities in accordance with the IESBA Code. We believe that the audit evidence we have obtained is sufficient and appropriate to provide a basis for our qualified opinion.

Emphasis of Matter We draw attention to:

- (i) Note 27 (a) to the consolidated financial statements, which describes the contingencies relating to cost reimbursable contracts with U.S. Coalition Provisional Authority ("CPA"); and
- (ii) Note 27 (b) to the consolidated financial statements, which describes the contingencies and claims relating to the litigations with the General Administration of Customs for Kuwait.

Our opinion is not modified in respect of the matters set out above.





INDEPENDENT AUDITORS' REPORT TO THE SHAREHOLDERS OF AGILITY PUBLIC WAREHOUSING COMPANY K.S.C.P. (continued)

Report on the Audit of Consolidated Financial Statements (continued)

Key Audit Matters

Key audit matters are those matters that, in our professional judgment, were of most significance in our audit of the consolidated financial statements of the current year. These matters were addressed in the context of our audit of the consolidated financial statements as a whole, and in forming our opinion thereon, and we do not provide a separate opinion on these matters. In addition to the matter described in the *Basis for Qualified Opinion* section, we have determined the matters described below to be the key audit matters to be communicated in our report. For each matter below, our description of how our audit addressed the matter is provided in that context.

a. Fair value measurement of investments properties

The fair values of the Group's investment properties have been determined by external real estate appraisers. The determination of fair value of the investment properties is dependent on key inputs, such as rental value, maintenance status, market knowledge and historical transactions, which, although not directly observable, but are corroborated by observable market data, which have been impacted by the ongoing pandemic. The disclosures relating to the inputs are relevant, given the estimation uncertainty involved in these valuations. The methodology applied in determining the valuations is set out in Note 7 to the consolidated financial statements.

For certain overseas investment properties, the valuer has included a valuation uncertainty clause in its valuation report. This clause highlights that less certainty, and consequently a higher degree of caution, should be associated to the valuation as a result of the COVID-19 pandemic. This represents a significant estimate uncertainty in relation to the valuation of investment properties.

Given the size and complexity of the valuation of investment properties, and the importance of the disclosures relating to the inputs used in such valuations and the impact of the on-going COVID-19 pandemic on the economy, we have considered this as a key audit matter.

We have considered the methodology and the appropriateness of the valuation models and inputs used to value the investment properties. We have tested the inputs and assumptions made by management of the Group and the appropriateness of the properties' related data supporting the external appraisers' valuations. We performed procedures for areas of risk and estimation. This included, where relevant, comparison of judgments made to current market practices and challenging the valuations on a sample basis, particularly in light of COVID-19. Further, we have considered the objectivity, independence and expertise of the external real estate appraisers.

We also assessed the appropriateness of the disclosures relating to the investment properties of the Group in Note 7 and Note 33 to the consolidated financial statements highlighting the increased estimation uncertainty as a result of COVID-19.

b. Contingent liabilities and provisions from claims and proceedings

The Parent Company and certain of its group companies are involved as a party in legal proceedings with third parties as well as investigations with certain governmental entities. As the ultimate disposition of asserted investigations, claims and proceedings cannot be determined with certainty, an adverse outcome could have a material effect on the Group's consolidated financial position, results from operations and cash flows.

The determination of (contingent) liabilities from investigations, claims and proceedings is judgmental and the amounts involved are, or can be material to the Group's consolidated financial statements as a whole. Details of Group's investigations and legal claims are presented in Note 11 and Note 27 of the consolidated financial statements. Due to the significant judgment and estimation uncertainty with respect to the ongoing investigations and legal claims, we identified this as key audit matter.





INDEPENDENT AUDITORS' REPORT TO THE SHAREHOLDERS OF AGILITY PUBLIC WAREHOUSING COMPANY K.S.C.P. (continued)

Report on the Audit of Consolidated Financial Statements (continued)

Key Audit Matters (continued)

b. Contingent liabilities and provisions from claims and proceedings (continued)

The Parent Company and certain of its group companies are involved as a party in legal proceedings with third parties as well as investigations with certain governmental entities. As the ultimate disposition of asserted investigations, claims and proceedings cannot be determined with certainty, an adverse outcome could have a material effect on the Group's consolidated financial position, results from operations and cash flows.

The determination of (contingent) liabilities from investigations, claims and proceedings is judgmental and the amounts involved are, or can be material to the Group's consolidated financial statements as a whole. Details of Group's investigations and legal claims are presented in Note 11 and Note 27 of the consolidated financial statements. Due to the significant judgment and estimation uncertainty with respect to the ongoing investigations and legal claims, we identified this as key audit matter.

In response to this matter, our audit procedures included, amongst others, understanding of the Group's processes around the identification and evaluation of investigations, claims and proceedings at different levels in the organization, the recording and continuous re-assessment of the related (contingent) liabilities, provisions and disclosures in accordance with IFRS. We also inquired with management in respect of ongoing investigations or claims, proceedings and read relevant correspondence and minutes of the meetings of the Board of Directors, requested internal and external legal confirmation letters of the Group. We also assessed the appropriateness of disclosure regarding (contingent) liabilities from investigations, claims and proceedings and as shown in Note 11 and Note 27 to the consolidated financial statements.

Other information included in the Group's 2021 Annual Report

Management is responsible for the other information. Other information consists of the information included in the Group's 2021 Annual Report, other than the consolidated financial statements and our auditor's report thereon. We obtained the report of the Parent Company's Board of Directors, prior to the date of our auditor's report, and we expect to obtain the remaining sections of the Annual Report after the date of our auditor's report.

Our opinion on the consolidated financial statements does not cover the other information and we do not express any form of assurance conclusion thereon.

In connection with our audit of the consolidated financial statements, our responsibility is to read the other information and, in doing so, consider whether the other information is materially inconsistent with the consolidated financial statements or our knowledge obtained in the audit, or otherwise appears to be materially misstated. If, based on the work we have performed on the other information that we obtained prior to the date of this auditor's report, we conclude that there is a material misstatement of this other information, we are required to report that fact.

As described in the Basis for *Qualified Opinion* section above, we were unable to obtain sufficient appropriate audit evidence about the carrying value of Group's investment and loan to Korek as at 31 December 2021. Accordingly, we are unable to conclude whether or not the other information is materially misstated with respect to this matter.

Responsibilities of Management and Those Charged with Governance for the Consolidated Financial Statements

Management is responsible for the preparation and fair presentation of the consolidated financial statements in
accordance with IFRSs, and for such internal control as management determines is necessary to enable the preparation of
consolidated financial statements that are free from material misstatement, whether due to fraud or error.





INDEPENDENT AUDITORS' REPORT TO THE SHAREHOLDERS OF AGILITY PUBLIC WAREHOUSING COMPANY K.S.C.P. (continued)

Report on the Audit of Consolidated Financial Statements (continued)

Key Audit Matters (continued)

b. Contingent liabilities and provisions from claims and proceedings (continued)

In preparing the consolidated financial statements, management is responsible for assessing the Group's ability to continue as a going concern, disclosing, as applicable, matters related to going concern and using the going concern basis of accounting unless management either intends to liquidate the Group or to cease operations, or has no realistic alternative but to do so.

Those charged with governance are responsible for overseeing the Group's financial reporting process.

Auditor's Responsibilities for the Audit of the Consolidated Financial Statements

Our objectives are to obtain reasonable assurance about whether the consolidated financial statements as a whole are free from material misstatement, whether due to fraud or error, and to issue an auditor's report that includes our opinion. Reasonable assurance is a high level of assurance, but is not a guarantee that an audit conducted in accordance with ISAs will always detect a material misstatement when it exists. Misstatements can arise from fraud or error and are considered material if, individually or in the aggregate, they could reasonably be expected to influence the economic decisions of users taken on the basis of these consolidated financial statements.

As part of an audit in accordance with ISAs, we exercise professional judgment and maintain professional scepticism throughout the audit. We also:

- ▶ Identify and assess the risks of material misstatement of the consolidated financial statements, whether due to fraud or error, design and perform audit procedures responsive to those risks, and obtain audit evidence that is sufficient and appropriate to provide a basis for our opinion. The risk of not detecting a material misstatement resulting from fraud is higher than for one resulting from error, as fraud may involve collusion, forgery, intentional omissions, misrepresentations, or the override of internal control.
- ▶ Obtain an understanding of internal control relevant to the audit in order to design audit procedures that are appropriate in the circumstances, but not for the purpose of expressing an opinion on the effectiveness of the Group's internal control.
- ▶ Evaluate the appropriateness of accounting policies used and the reasonableness of accounting estimates and related disclosures made by management.
- ▶ Conclude on the appropriateness of management's use of the going concern basis of accounting and based on the audit evidence obtained, whether a material uncertainty exists related to events or conditions that may cast significant doubt on the Group's ability to continue as a going concern. If we conclude that a material uncertainty exists, we are required to draw attention in our auditor's report to the related disclosures in the consolidated financial statements or, if such disclosures are inadequate, to modify our opinion. Our conclusions are based on the audit evidence obtained up to the date of our auditor's report. However, future events or conditions may cause the Group to cease to continue as a going concern.





INDEPENDENT AUDITORS' REPORT TO THE SHAREHOLDERS OF AGILITY PUBLIC WAREHOUSING COMPANY K.S.C.P. (continued)

Report on the Audit of the Consolidated Financial Statements (continued)

Auditor's Responsibilities for the Audit of the Consolidated Financial Statements (continued)

- ▶ Evaluate the overall presentation, structure and content of the consolidated financial statements, including the disclosures, and whether the consolidated financial statements represent the underlying transactions and events in a manner that achieves fair presentation.
- ▶ Obtain sufficient appropriate audit evidence regarding the financial information of the entities or business activities within the Group to express an opinion on the consolidated financial statements. We are responsible for the direction, supervision and performance of the group audit. We remain solely responsible for our audit opinion.

We communicate with those charged with governance regarding, among other matters, the planned scope and timing of the audit and significant audit findings, including any significant deficiencies in internal control that we identify during our audit

We also provide those charged with governance with a statement that we have complied with relevant ethical requirements regarding independence, and to communicate with them all relationships and other matters that may reasonably be thought to bear on our independence, and where applicable, actions taken to eliminate threats or safeguards applied.

From the matters communicated with those charged with governance, we determine those matters that were of most significance in the audit of the consolidated financial statements of the current year and are therefore the key audit matters. We describe these matters in our auditor's report unless law or regulation precludes public disclosure about the matter or when, in extremely rare circumstances, we determine that a matter should not be communicated in our report because the adverse consequences of doing so would reasonably be expected to outweigh the public interest benefits of such communication.

Report on Other Legal and Regulatory Requirements

Furthermore, in our opinion proper books of account have been kept by the Parent Company and the consolidated financial statements, together with the contents of the report of the Parent Company's Board of Directors relating to these consolidated financial statements, are in accordance therewith. We further report that, except for the possible effect of the matters described in the Basis for Qualification section above, we obtained all the information and explanations that we required for the purpose of our audit and that the consolidated financial statements incorporate all information that is required by the Companies Law No.1 of 2016, as amended, and its executive regulations, as amended, and by the Parent Company's Memorandum of Incorporation and Articles of Association, that an inventory was duly carried out and that, to the best of our knowledge and belief, no violations of the Companies Law No.1 of 2016, as amended and its executive regulations, as amended, nor of the Parent Company's Memorandum of Incorporation and Articles of Association have occurred during the year ended 31 December 2021 that might have had a material effect on the business of the Parent Company or on its financial position.





INDEPENDENT AUDITORS' REPORT TO THE SHAREHOLDERS OF AGILITY PUBLIC WAREHOUSING COMPANY K.S.C.P. (continued)

Report on Other Legal and Regulatory Requirements (continued)

We further report that, during the course of our audit, we have not become aware of any violations of the provisions of Law No 7 of 2010 concerning the Capital Markets Authority and its related regulations during the year ended 31 December 2021 that might have had a material effect on the business of the Parent Company or on its financial position.

WALEED A. AL OSAIMI LICENCE NO. 68 A

ΕY

AL-AIBAN, AL-OSAIMI & PARTNERS

14 March 2021 Kuwait NAYEF M. AL-BAZIE LICENCE NO. 91- A RSM Albazie & Co.



CONSOLIDATED FINANCIAL STATEMENTS

CONSOLIDATED STATEMENT OF FINANCIAL POSITION As at 31 December 2021

	Notes	31 December 2021 KD 000's	31 December 2020 KD 000's
ASSETS	110100	AD CCC C	ND CCC C
Non-current assets Property, plant and equipment Projects in progress Right-of-use assets	4 5 6	176,452 28,635 95,213	249,668 40,766 185,455
Investment properties Intangible assets Goodwill Investment in associates and joint ventures	7 8 9	434,989 11,183 35,924 105,920	393,744 19,942 256,431 103,419
Financial assets at fair value through profit or loss Financial assets at fair value through other comprehensive income Other non-current assets Loans to related parties	11 12 28	125,254 1,397,859 28,213 155,692	147,408 13,746 25,682 138,954
Loan to an associate	28	35,169	35,464
Total non-current assets		2,630,503	1,610,679
Current assets Inventories	13	18,764	23,390
Trade receivables	14	91,094	365,556
Other current assets Bank balances, cash and deposits	15 16	65,825 99,123	102,448 170,041
Total current assets		274,806	661,435
TOTAL ASSETS		2,905,309	2,272,114
EQUITY AND LIABILITIES EQUITY			
Share capital Share premium Statutory reserve	17 17 17	223,011 152,650 188,450	202,737 152,650 89,731
Treasury shares Treasury shares reserve	17	(49,239) 44,366	(49,239) 44,366
Foreign currency translation reserve Hedging reserve	17 17	(84,486) (12,873)	(37,727) (23,171)
Investment revaluation reserve Other reserves	17 17	(57,372) 34,464	(2,490) 5,288
Retained earnings	.,	1,573,610	760,861
Equity attributable to equity holders of the Parent Company Non-controlling interests		2,012,581 46,510	1,143,006 48,175
Total equity		2,059,091	1,191,181
LIABILITIES Non-current liabilities	10	00.470	44155
Provision for employees' end of service benefits Interest bearing loans	18 19	22,478 408,318	44,155 330,936
Lease liabilities	6	88,811	145,809
Other non-current liabilities	20	4,846	12,054
Total non-current liabilities		524,453 ————	532,954
Current liabilities Interest bearing loans Lease liabilities Trade and other payables Dividends payable	19 6 21	15,224 14,861 283,706 7,974	24,446 38,660 476,567 8,306
Total current liabilities		321,765	547,979
Total liabilities		846,218	1,080,933
TOTAL EQUITY AND LIABILITIES		2,905,309	2,272,114

Tarek Abdul Aziz Sultan Vice Chairperson and CEO

CONSOLIDATED STATEMENT OF INCOME For the year ended 31 December 2021

	Notes	2021 KD 000's	2020 KD 000's
Revenues		170 551	154.007
Logistics revenues		179,551 67,118	154,607 65,123
Rental revenues Other services		239,485	178,347
other services			
Total revenues		486,154	398,077
Cost of revenues		(234,776)	(184,349)
Net revenues		251,378	213,728
General and administrative expenses	22	(155,044)	(120,781)
Change in fair value of investment properties	7	12,004	(13,403)
Share of results of associates and joint ventures	10	4,453	675
Revaluation (loss) gain on financial assets at fair value through profit or loss		(13,798)	9,917
Miscellaneous income		9,962	6,116
Profit before interest, taxation, depreciation, amortisation and Directors' remuneration (EBITDA)		108,955	96,252
Depreciation Depreciation		(33,840)	(33,081)
Amortisation	8	(4,801)	(5,216)
Profit before interest, taxation and Directors' remuneration (EBIT)		70,314	57,955
Interest income		412	2,033
Finance costs		(21,123)	(18,525)
Profit before taxation and Directors' remuneration		49,603	41,463
Taxation	23	(6,677)	(2,831)
Directors' remuneration		(350)	(140)
PROFIT FOR THE YEAR FROM CONTINUING OPERATIONS		42,576	38,492
DISCONTINUED OPERATIONS			
Profit after tax from discontinued operations	24	954,009	13,403
PROFIT FOR THE YEAR		996,585	51,895
Attributable to:			
Equity holders of the Parent Company		24,236	29,337
Profit for the year from continuing operations Profit for the year from discontinued operations		953,189	12,240
The second secon			
		977,425	41,577
Non-controlling interests			
Profit for the year from continuing operations		18,340	9,155
Profit for the year from discontinued operations		820	1,163
		19,160	10,318
PROFIT FOR THE YEAR		996,585	51,895
BASIC AND DILUTED EARNINGS PER SHARE – ATTRIBUTABLE TO EQUITY HOLDERS OF THE PARENT COMPANY (fils)	25	464.36	19.76
BASIC AND DILUTED EARNINGS PER SHARE FROM CONTINUING OPERATIONS – ATTRIBUTABLE TO EQUITY HOLDERS OF THE PARENT COMPANY (fils)	25	11.51	13.94

CONSOLIDATED STATEMENT OF COMPREHENSIVE INCOME For the year ended 31 December 2021

	2021	2020
	KD 000's	KD 000's
Profit for the year	996,585	51,895
Other comprehensive income (loss): Items that are or may be reclassified to consolidated statement of income in subsequent periods:		
Foreign currency translation adjustments	(75,710)	2,009
Exchange differences on disposal of discontinued operations (Note 24)	28,053	-
Share of other comprehensive income (loss) of associates and joint venture (Note 10)	955	(836)
Gain (loss) on hedge of net investments (Note 19)	1,466	(643)
Gain (loss) on cash flow hedges	7,877	(1,850)
Net other comprehensive loss that are or may be reclassified to consolidated statement of income in subsequent periods	(37,359)	(1,320)
Items that will not be reclassified to consolidated statement of income		
Changes in fair value of equity instruments at fair value through other comprehensive income	(54,882)	4,883
Re-measurement gain on defined benefit plans related to discontinued operations	2,517	5,152
Revaluation surplus from transfer of land	-	261
Net other comprehensive (loss) income that will not be reclassified to consolidated statement of income	(52,365)	10,296
Total other comprehensive (loss) income	(89,724)	8,976
Total comprehensive income for the year	906,861	60,871
Attributable to:		
Equity holders of the Parent Company	888,599	50,365
Non-controlling interests	18,262	10,506
	906,861	60,871

CONSOLIDATED STATEMENT OF CASH FLOWS For the year ended 31 December 2021

	Notes	2021 KD 000's	2020 KD 000's
OPERATING ACTIVITIES Profit before taxation and Directors' remuneration from continuing operations Profit before taxation and Directors' remuneration from discontinued operations	24	49,603 974,093	41,463 22,533
Profit before taxation and Directors' remuneration		63,996	113,542
Adjustments for: Change in fair value of investment properties Expected credit losses of trade receivables Provision for employees' end of service benefits Foreign currency exchange gain Gain on sale of discontinued operations Share of results of associates and joint ventures Revaluation loss (gain) on financial assets at fair value through profit or loss Miscellaneous income Depreciation of property, plant and equipment and right-of-use assets Amortisation Interest income Finance costs	7 14 18 24 10 4, 6 8	(12,004) 9,305 9,853 (1,505) (904,146) (4,453) 13,798 (9,962) 60,648 4,801 (430) 23,678	13,403 5,777 9,131 (109) - (675) (9,636) (6,735) 71,260 5,653 (2,086) 23,531
Operating profit before changes in working capital Inventories Trade receivables Other current assets Trade and other payables		213,279 2,094 (80,792) (10,792) 64,030	173,510 5,284 (34,731) 13,790 44,506
Taxation paid Employees' end of service benefits paid Directors' remuneration paid	18	187,819 (16,576) (11,839) (140)	202,359 (12,137) (12,281) (140)
Net cash flows from operating activities		159,264	177,801
INVESTING ACTIVITIES Net movement in financial assets at fair value through profit or loss Net movement in financial assets at fair value through other comprehensive income		7,658 (18,873)	(19,345) (3,877)
Additions to property, plant and equipment Proceeds from disposal of property, plant and equipment Loans to related parties Additions to intangible assets	4	(28,208) 277 (16,512) (20)	(55,601) 3,295 (40,112) (57)
Additions to projects in progress Additions to investment properties Dividends received from an associate Acquisition of investment in an associate Acquisition of additional interests in a subsidiaries	5 7 10 10	(14,806) (12,034) 2,213 - (126)	(6,122) (15,741) 2,170 (4,375) (1,141)
Acquisition of auditional microscism a subsidiaries Acquisition of subsidiaries net of cash acquired Cash outflow on disposal of discontinued operations Interest income received Net movement in other non-current assets Net movement in deposits with original maturities exceeding three months	24	(4,225) (138,668) 485 - (23,942)	(1,141) - - 890 (178) (1,145)
Net cash flows used in investing activities		(246,781)	(141,339)
FINANCING ACTIVITIES Net movement in interest bearing loans Payment of lease obligations Finance costs paid Dividends paid to equity holders of the Parent Company Dividends paid to non-controlling interests Increase of non-controlling interests in subsidiaries	6	76,329 (37,154) (16,072) (19,467) (9,969)	84,331 (47,341) (15,441) (8,152) (12,281) 260
Net cash flows (used in) from financing activities Net foreign exchange translation differences		(6,333) (1,010)	1,116 386
NET (DECREASE) INCREASE IN CASH AND CASH EQUIVALENTS Cash and cash equivalents at 1 January		(94,860) 168,896	37,964 130,932
CASH AND CASH EQUIVALENTS AT 31 DECEMBER	16	74,036	168,896

CONSOLIDATED STATEMENT OF CHANGES IN EQUITY For the year ended 31 December 2021

(19,135) 1,069 KD 000'S 996,585 906,861 (89,724)(10,349)(10,536)2,059,091 1,191,181 equity Total 46,510 KD 000'S KD 000'S KD 000'S 48,175 19,160 (868)(10,349)(10,536)1,069 controlling 18,262 (111) interests Ξ 1,143,006 977,425 (88,826) 888,599 (19,135)2,012,581 Sub total 760,861 (19,135) 1,573,610 977,425 977,425 (20,274)earnings (98,719)(26,548)Retained KD 000's 2,517 34,464 5,288 2,517 26,548 Ξ reserves Other Attributable to equity holders of the Parent Company KD 000's KD 000's revaluation (2,490)Investment (54,882)(57,372)(54,882)reserve 10,298 (23,171)10,298 (12,873)Hedging reserve KD 000'S KD 000'S translation (84,486)(37,727)(46,759)(46,759)currency reserve Foreign 44,366 44,366 Treasury reserve shares KD 000's (49,239)(49,239)Treasury shares KD 000's 89,731 188,450 98,719 Statutory reserve KD 0000'S KD 000'S 152,650 152,650 premium Share 223,011 202,737 20,274 capital Share Dividends to non-controlling interests Disposal of discontinued operations Acquisition of additional interest in Other comprehensive (loss) income Total comprehensive (loss) income Issue of bonus share (Note 17) Transfer to statutory reserve Acquisition of subsidiaries As at 31 December 2021 As at 1 January 2020 Dividends (Note 17) Profit for the year subsidiaries

The attached notes 1 to 33 form part of these consolidated financial statements.

188

CONSOLIDATED STATEMENT OF CHANGES IN EQUITY For the year ended 31 December 2021

51,895 KD 000'S 8,976 60,871 1,149,570 (8,320)(11,128)1,191,181 equity Total 10,318 (11,128)48,175 49,190 10,506 controlling 188 (393)interests 1,100,380 41,577 8,788 50,365 581 (8,320)1,143,006 Sub total 41,577 750,977 41,577 (8,320)7,433 earnings (4,363)760,861 (26,443)Retained (206) 5,413 5,413 5,288 581 reserves Other Attributable to equity holders of the Parent Company 4,883 revaluation 9 4,883 Investment (7,433)(2,490)reserve (19,842)(3,329)(3,329)(23,171)Hedging reserve translation (39,548)1,821 1,821 (37,727)currency reserve Foreign 44,366 44,366 Treasury shares reserve KD 000's (49,239)(49,239)Treasury shares KD 000'S KD 000'S KD 000'S 85,368 4,363 89,731 Statutory reserve 152,650 152,650 premium Share 176,294 26,443 202,737 capital Share instruments at fair value through other Dividends to non-controlling interests Transfer of gain on disposal of equity Other comprehensive (loss) income Total comprehensive (loss) income Acquisition of additional interest in Issue of bonus share (Note 17) Transfer to statutory reserve As at 31 December 2020 comprehensive income As at 1 January 2020 Dividends (Note 17) Profit for the year Subsidiaries for the year

The attached notes 1 to 33 form part of these consolidated financial statements.

1 CORPORATE INFORMATION

Agility Public Warehousing Company K.S.C.P. (the "Parent Company") is a public shareholding company incorporated in 1979 and listed on Boursa Kuwait and Dubai Stock Exchange. The Parent Company's Head office is located at Sulaibia, beside Land Customs Clearing Area, P.O. Box 25418, Safat 13115, Kuwait. The Group operates under the brand name of "Agility".

The main objectives of the Parent Company are as follows:

- ▶ Construction, management and renting of all types of warehouses.
- ▶ Warehousing goods under customs' supervision inside and outside customs areas.
- ▶ Investing the surplus funds in investment portfolios.
- Participating in, acquiring or taking over companies of similar activities or those that would facilitate in achieving the Parent Company's objectives inside or outside Kuwait.
- ▶ All types of transportation, distribution, handling and customs clearance for goods.
- Customs consulting, customs automation, modernisation and decision support.

The principal subsidiaries and their activities are explained in Note 3.

The consolidated financial statements of the Parent Company and its subsidiaries (collectively the "Group") for the year ended 31 December 2021 were authorised for issue in accordance with a resolution of the Board of Directors on 24 March 2022, and are issued subject to the approval of the Annual General Assembly of the shareholders of the Parent Company. The Annual General Assembly of the shareholders has the power to amend these consolidated financial statements after issuance.

2 SIGNIFICANT ACCOUNTING POLICIES

2.1 BASIS OF PREPARATION

The consolidated financial statements have been prepared in accordance with International Financial Reporting Standards ("IFRS") as issued by the International Accounting Standards Board ("IASB").

The consolidated financial statements are prepared on a historical cost basis, except for investment properties, financial assets carried at fair value through profit or loss, financial assets at fair value through other comprehensive income, loan to a related party, loan to an associate and derivative financial instruments that are measured at fair value.

The consolidated financial statements are presented in Kuwaiti Dinars which is the Parent Company's functional currency and all values are rounded to the nearest thousand (KD '000) except when otherwise indicated.

Certain comparative information has been represented to conform to current year presentation and reflect the adjustments made for discontinued operations of the Parent Company. These reclassifications do not affect the previously reported assets, liabilities, equity and profit for the year.

2.2 BASIS OF CONSOLIDATION

The consolidated financial statements comprise the financial statements of the Parent Company and its subsidiaries (investees which are controlled by the Group) including special purpose entities as at 31 December 2021. Control is achieved when the Group is exposed, or has rights, to variable returns from its involvement with the investee and has the ability to affect those returns through its power over the investee. Specifically, the Group controls an investee if and only if the Group has:

- ▶ Power over the investee (i.e. existing rights that give it the current ability to direct the relevant activities of the investee);
- Exposure, or rights, to variable returns from its involvement with the investee, and
- ▶ The ability to use its power over the investee to affect its returns.

When the Group has less than a majority of the voting or similar rights of an investee, the Group considers all relevant facts and circumstances in assessing whether it has power over an investee, including:

- ▶ The contractual arrangement with the other vote holders of the investee,
- ▶ Rights arising from other contractual arrangements, and
- ▶ The Group's voting rights and potential voting rights.

2 SIGNIFICANT ACCOUNTING POLICIES (continued)

2.2 BASIS OF CONSOLIDATION (continued)

The Group re-assesses whether or not it controls an investee if facts and circumstances indicate that there are changes to one or more of the three elements of control. Consolidation of a subsidiary begins when the Group obtains control over the subsidiary and ceases when the Group loses control of the subsidiary. Assets, liabilities, income and expenses of a subsidiary acquired or disposed of during the year are included in the consolidated financial statements from the date the Group gains control until the date the Group ceases to control the subsidiary.

Profit or loss and each component of other comprehensive income are attributed to the equity holders of the Parent Company of the Group and to the non-controlling interests, even if this results in the non-controlling interests having a deficit balance. When necessary, adjustments are made to the financial statements of subsidiaries to bring their accounting policies into line with the Group's accounting policies. All intra-group assets and liabilities, equity, income, expenses and cash flows relating to transactions between members of the Group are eliminated in full on consolidation.

A change in the ownership interest of a subsidiary, without a loss of control, is accounted for as an equity transaction.

If the Group loses control over a subsidiary, it derecognises, the related assets (including goodwill), liabilities, non-controlling interest and other component of equity while any resultant gain or loss is recognised in profit or loss. Any investment retained is recognised at fair value.

The results of the subsidiaries acquired or disposed during the year are included in the consolidated statement of income from the date of acquisition or up to the date of disposal, as appropriate.

2.3 CHANGE IN ACCOUNTING POLICIES

The accounting policies used in the preparation of these consolidated financial statements are consistent with those used in the previous financial year, except as mentioned below:

Several amendments and interpretations apply for the first time in 2021, but do not have an impact on the consolidated financial statements of the Group.

Interest Rate Benchmark Reform – Phase 2: Amendments to IFRS 9, IAS 39, IFRS 7, IFRS 4 and IFRS 16

The amendments provide temporary reliefs which address the financial reporting effects when an interbank offered rate (IBOR) is replaced with an alternative nearly risk-free interest rate (RFR). The amendments include the following practical expedients:

- A practical expedient to require contractual changes, or changes to cash flows that are directly required by the reform, to be treated as changes to a floating interest rate, equivalent to a movement in a market rate of interest.
- ▶ Permit changes required by IBOR reform to be made to hedge designations and hedge documentation without the hedging relationship being discontinued.
- Provide temporary relief to entities from having to meet the separately identifiable requirement when an RFR instrument is designated as a hedge of a risk component.

These amendments had no impact on the consolidated financial statements of the Group. The Group intends to use the practical expedients in future periods if they become applicable.

Covid-19-Related Rent Concessions beyond 30 June 2021 Amendments to IFRS 16

On 28 May 2020, the IASB issued Covid-19-Related Rent Concessions - amendment to IFRS 16 Leases. The amendments provide relief to lessees from applying IFRS 16 guidance on lease modification accounting for rent concessions arising as a direct consequence of the Covid-19 pandemic. As a practical expedient, a lessee may elect not to assess whether a Covid-19 related rent concession from a lessor is a lease modification. A lessee that makes this election accounts for any change in lease payments resulting from the Covid-19 related rent concession the same way it would account for the change under IFRS 16, if the change were not a lease modification.

The amendment was intended to apply until 30 June 2021, but as the impact of the Covid-19 pandemic is continuing, on 31 March 2021, the IASB extended the period of application of the practical expedient to 30 June 2022. The amendment applies to annual reporting periods beginning on or after 1 April 2021. The Group has elected not to assess whether a Covid-19-related rent concession, from a lessor is a lease modification and has accounted the rent concessions as negative variable lease payment.

2 SIGNIFICANT ACCOUNTING POLICIES (continued)

2.4 STANDARDS ISSUED BUT NOT YET EFFECTIVE

The new and amended standards and interpretations that are issued, but not yet effective up to the date of the Group's consolidated financial statements are disclosed below. The Group intends to adopt these new standards and amended standards and interpretations when they become effective.

Amendments to IAS 1: Classification of Liabilities as Current or Non-current

In January 2020, the IASB issued amendments to paragraphs 69 to 76 of IAS 1 to specify the requirements for classifying liabilities as current or non-current. The amendments clarify:

- what is meant by a right to defer settlement
- ▶ that a right to defer must exist at the end of the reporting period
- ▶ that classification is unaffected by the likelihood that an entity will exercise its deferral right
- ▶ that only if an embedded derivative in a convertible liability is itself an equity instrument would the terms of a liability not impact its classification

The amendments are effective for annual reporting periods beginning on or after 1 January 2023 and must be applied retrospectively. The amendments are not expected to have a material impact on the Group's consolidated financial statements.

Reference to the Conceptual Framework - Amendments to IFRS 3

In May 2020, the IASB issued Amendments to IFRS 3 *Business Combinations - Reference to the Conceptual Framework.*The amendments are intended to replace a reference to the Framework for the Preparation and Presentation of Financial Statements, issued in 1989, with a reference to the Conceptual Framework for Financial Reporting issued in March 2018 without significantly changing its requirements.

The Board also added an exception to the recognition principle of IFRS 3 to avoid the issue of potential 'day 2' gains or losses arising for liabilities and contingent liabilities that would be within the scope of IAS 37 or IFRIC 21 Levies, if incurred separately.

At the same time, the Board decided to clarify existing guidance in IFRS 3 for contingent assets that would not be affected by replacing the reference to the Framework for the Preparation and Presentation of Financial Statements.

The amendments are effective for annual reporting periods beginning on or after 1 January 2022 and apply prospectively.

The amendments are not expected to have a material impact on the Group.

Property, Plant and Equipment: Proceeds before Intended Use - Amendments to IAS 16

In May 2020, the IASB issued Property, Plant and Equipment — Proceeds before Intended Use, which prohibits entities from deducting from the cost of an item of property, plant and equipment, any proceeds from selling items produced while bringing that asset to the location and condition necessary for it to be capable of operating in the manner intended by management. Instead, an entity recognises the proceeds from selling such items, and the costs of producing those items, in profit or loss.

The amendment is effective for annual reporting periods beginning on or after 1 January 2022 and must be applied retrospectively to items of property, plant and equipment made available for use on or after the beginning of the earliest period presented when the entity first applies the amendment.

The amendments are not expected to have a material impact on the Group.

Onerous Contracts - Costs of Fulfilling a Contract - Amendments to IAS 37

In May 2020, the IASB issued amendments to IAS 37 to specify which costs an entity needs to include when assessing whether a contract is onerous or loss-making.

The amendments apply a "directly related cost approach". The costs that relate directly to a contract to provide goods or services include both incremental costs and an allocation of costs directly related to contract activities. General and administrative costs do not relate directly to a contract and are excluded unless they are explicitly chargeable to the counterparty under the contract.

2 SIGNIFICANT ACCOUNTING POLICIES (continued)

2.4 STANDARDS ISSUED BUT NOT YET EFFECTIVE (continued)

Onerous Contracts - Costs of Fulfilling a Contract - Amendments to IAS 37 (continued)

The amendments are effective for annual reporting periods beginning on or after 1 January 2022. The Group will apply these amendments to contracts for which it has not yet fulfilled all its obligations at the beginning of the annual reporting period in which it first applies the amendments.

IFRS 9 Financial Instruments – Fees in the '10 per cent' test for derecognition of financial liabilities

As part of its 2018-2020 annual improvements to IFRS standards process the IASB issued amendment to IFRS 9. The amendment clarifies the fees that an entity includes when assessing whether the terms of a new or modified financial liability are substantially different from the terms of the original financial liability. These fees include only those paid or received by the borrower and the lender, including fees paid or received by either the borrower or lender on the other's behalf. An entity applies the amendment to financial liabilities that are modified or exchanged on or after the beginning of the annual reporting period in which the entity first applies the amendment.

The amendment is effective for annual reporting periods beginning on or after 1 January 2022 with earlier adoption permitted. The Group will apply the amendments to financial liabilities that are modified or exchanged on or after the beginning of the annual reporting period in which the entity first applies the amendment.

The amendments are not expected to have a material impact on the Group.

Definition of Accounting Estimates - Amendments to IAS 8

In February 2021, the IASB issued amendments to IAS 8, in which it introduces a definition of 'accounting estimates'. The amendments clarify the distinction between changes in accounting estimates and changes in accounting policies and the correction of errors. Also, they clarify how entities use measurement techniques and inputs to develop accounting estimates.

The amendments are effective for annual reporting periods beginning on or after 1 January 2023 and apply to changes in accounting policies and changes in accounting estimates that occur on or after the start of that period. Earlier application is permitted as long as this fact is disclosed.

The amendments are not expected to have a material impact on the Group.

Disclosure of Accounting Policies - Amendments to IAS 1 and IFRS Practice Statement 2

In February 2021, the IASB issued amendments to IAS 1 and IFRS Practice Statement 2 Making Materiality Judgements, in which it provides guidance and examples to help entities apply materiality judgements to accounting policy disclosures. The amendments aim to help entities provide accounting policy disclosures that are more useful by replacing the requirement for entities to disclose their 'significant' accounting policies with a requirement to disclose their 'material' accounting policies and adding guidance on how entities apply the concept of materiality in making decisions about accounting policy disclosures.

The amendments to IAS 1 are applicable for annual periods beginning on or after 1 January 2023 with earlier application permitted. Since the amendments to the Practice Statement 2 provide non-mandatory guidance on the application of the definition of material to accounting policy information, an effective date for these amendments is not necessary.

The Group is currently assessing the impact of the amendments to determine the impact they will have on the Group's accounting policy disclosures.

2 SIGNIFICANT ACCOUNTING POLICIES (continued)

2.5 SUMMARY OF SIGNIFCANT ACCOUNTING POLICIES

Business combinations and goodwill

Business combinations are accounted for using the acquisition method. The cost of an acquisition is measured as the aggregate of the consideration transferred, measured at acquisition date fair value, and the amount of any non-controlling interest in the acquiree. For each business combination, the acquirer measures the non-controlling interest in the acquiree either at fair value or at the proportionate share of the acquiree's identifiable net assets. Acquisition costs incurred are expensed and included in general and administrative expenses.

When the Group acquires a business, it assesses the financial assets and liabilities assumed for appropriate classification and designation in accordance with the contractual terms, economic circumstances and pertinent conditions as at the acquisition date. This includes the separation of embedded derivatives in host contracts by the acquiree.

Any contingent consideration to be transferred by the acquirer will be recognised at fair value at the acquisition date. Contingent consideration classified as equity is not remeasured and its subsequent settlement is accounted for within equity. Contingent consideration classified as an asset or liability that is a financial instrument and within the scope of IFRS 9: Financial Instruments ("IFRS 9"), is measured at fair value with the changes in fair value recognised in the consolidated statement of income in accordance with IFRS 9. Other contingent consideration that is not within the scope of IFRS 9 is measured at fair value at each reporting date with changes in fair value recognised in consolidated statement of income.

Goodwill is initially measured at cost being the excess of the aggregate of the consideration transferred and the amount recognised for non-controlling interest over the net identifiable assets acquired and liabilities assumed. If the fair value of the net assets acquired is in excess of the aggregate consideration transferred, the Group re-assesses whether it has correctly identified all of the assets acquired and all of the liabilities assumed and reviews the procedures used to measure the amounts to be recognised at the acquisition date. If the re-assessment still results in an excess of the fair value of net assets acquired over the aggregate consideration transferred, then the gain is recognised in consolidated statement of income.

After initial recognition, goodwill is measured at cost less any accumulated impairment losses. For the purpose of impairment testing, goodwill acquired in a business combination is, from the acquisition date, allocated to each of the Group's cash-generating units that are expected to benefit from the combination, irrespective of whether other assets or liabilities of the acquiree are assigned to those units.

Where goodwill forms part of a cash-generating unit and part of the operation within that unit is disposed, the goodwill associated with the disposed operation is included in the carrying amount of the operation when determining the gain or loss on disposal of the operation. Goodwill disposed in this circumstance is measured based on the relative values of the disposed operation and the portion of the cash-generating unit retained.

Current versus non-current classification

The Group presents assets and liabilities in consolidated statement of financial position based on current/non-current classification. An asset is current when it is:

- Expected to be realised or intended to sold or consumed in normal operating cycle; or
- ► Held primarily for the purpose of trading; or
- Expected to be realised within twelve months after the reporting period, or
- ▶ Bank balances, cash and deposits unless restricted from being exchanged or used to settle a liability for at least twelve months after the reporting period.

All other assets are classified as non-current.

A liability is current when:

- ▶ It is expected to be settled in normal operating cycle; or
- ▶ It is held primarily for the purpose of trading; or
- It is due to be settled within twelve months after the reporting period, or
- There is no unconditional right to defer the settlement of the liability for at least twelve months after the reporting period.

The Group classifies all other liabilities as non-current.

Deferred tax assets and liabilities are classified as non-current assets and liabilities.

2 SIGNIFICANT ACCOUNTING POLICIES (continued)

2.5 SUMMARY OF SIGNIFCANT ACCOUNTING POLICIES

Property, plant and equipment

Property, plant and equipment are stated at cost less accumulated depreciation and accumulated impairment losses, if any. The initial cost of property, plant and equipment comprises their cost and any directly attributable costs of bringing an item of property, plant and equipment to its working condition and location. Expenditure incurred after the property, plant and equipment has been put into operation, such as repairs and maintenance and overhaul costs, is normally charged to the consolidated statement of income in the period in which the costs are incurred. In situations where it can be clearly demonstrated that the expenditures have resulted in an increase in the future economic benefits expected to be obtained from the use of an item of property, plant and equipment beyond its originally assessed standard of performance, the expenditure is capitalised as an additional cost of property, plant and equipment. Land is not depreciated.

Property, plant and equipment are depreciated on a straight-line basis over their estimated useful lives as follows:

Buildings and improvements to 5 years 30

Tools, machinery and equipment to 2 years 10

Vehicles and ships to 2 years 25

Furniture and office equipment to 2 years 8

The carrying values of property, plant and equipment are reviewed for impairment when events or changes in circumstances indicate the carrying value may not be recoverable. If any such indication exists and where the carrying values exceed the estimated recoverable amount, the assets are written down to their recoverable amount, being the higher of their fair values less costs to sell and their value in use.

An item of property, plant and equipment is derecognised upon disposal or when no future economic benefits are expected from its use or disposal. Any gain or loss arising on derecognition of the asset (calculated as the difference between the net disposal proceeds and the carrying amount of the asset) is included in the consolidated statement of income in the period the asset is derecognised. The assets residual values, useful lives and methods of depreciation are reviewed at each financial year end and adjusted prospectively if appropriate.

Leases

The Group assesses at contract inception whether a contract is, or contains, a lease. That is, if the contract conveys the right to control the use of an identified asset for a period of time in exchange for consideration.

Group as a lessee

The Group applies a single recognition and measurement approach for all leases, except for short-term leases and leases of low-value assets. The Group recognises lease liabilities to make lease payments and right-of-use assets representing the right to use the underlying assets.

i. Right-of-use assets

The Group recognises right-of-use assets at the commencement date of the lease (i.e., the date the underlying asset is available for use). Right-of-use assets are measured at cost, less any accumulated depreciation and impairment losses, and adjusted for any remeasurement of lease liabilities. The cost of right-of-use assets includes the amount of lease liabilities recognised, initial direct costs incurred, and the lease payments made at or before the commencement date less any lease incentives received. Right-of-use assets are depreciated on a straight-line basis over the shorter of the lease term and the estimated useful lives of the assets, as follows:

Land, buildings and improvements2 to 48 yearsTools, machinery and equipment2 to 8 yearsVehicles and ships2 to 10 yearsFurniture and office equipment2 to 7 years

If the ownership of the leased asset is transferred to the Group at the end of the lease term or the cost reflects the exercise of a purchase option, depreciation is calculated using the estimated useful life of the asset.

The right-of-use assets are also subject to impairment in accordance with the Group's impairment of non-financial assets policy.

2 SIGNIFICANT ACCOUNTING POLICIES (continued)

2.5 SUMMARY OF SIGNIFCANT ACCOUNTING POLICIES (continued)

Leases (continued)

ii. Lease liabilities

At the commencement date of the lease, the Group recognises lease liabilities measured at the present value of lease payments to be made over the lease term. The lease payments include fixed payments (including in-substance fixed payments) less any lease incentive receivable, variable lease payments that depend on an index or a rate, and amounts expected to be paid under residual value guarantees. The lease payments also include the exercise price of a purchase option reasonably certain to be exercised by the Group and payments of penalties for terminating the lease, if the lease term reflects the Group exercising the option to terminate. Variable lease payments that do not depend on an index or a rate are recognised as expenses (unless they are incurred to produce inventories) in the period in which the event or condition that triggers the payment occurs.

In calculating the present value of lease payments, the Group uses the incremental interest rate at the lease commencement date if the interest rate implicit in the lease is not readily determinable. After the commencement date, the amount of lease liabilities is increased to reflect the accretion of interest and reduced for the lease payments made. In addition, the carrying amount of lease liabilities is remeasured if there is a modification, a change in the lease term, a change in the in-substance fixed lease payments or a change in the assessment to purchase the underlying asset.

iii. Short-term leases and leases of low-value assets

The Group applies the short-term lease recognition exemption to its short-term leases (i.e., those leases that have a lease term of 12 months or less from the commencement date and do not contain a purchase option). It also applies the lease of low-value assets recognition exemption to leases of assets that are considered to be low value. Lease payments on short-term leases and leases of low-value assets are recognised as expense on a straight-line basis over the lease term.

A property interest that is held by the Group under an operating lease may be classified and accounted for as an investment property when the property otherwise meets the definition of an investment property, evaluated property by property, and based on management's intention. The initial cost of a property interest held under a lease and classified as an investment property is determined at the lower of the fair value of the property and the present value of the minimum lease payments. An equivalent amount is recognised as a liability.

Group as a lessor

Leases in which the Group does not transfer substantially all the risks and rewards incidental to ownership of an asset are classified as operating leases. Rental revenues arising is accounted for on a straight-line basis over the lease terms and is included in revenue in the consolidated statement of income due to its operating nature. Initial direct costs incurred in negotiating and arranging an operating lease are added to the carrying amount of the leased asset and recognised over the lease term on the same basis as rental revenues. Contingent rents are recognised as revenue in the period in which they are earned.

Projects in progress

Projects in progress are carried at cost less impairment, if any. Costs are those expenses incurred by the Group that are directly attributable to the construction of assets. Once completed, the assets are transferred to either investment properties or to property, plant and equipment, depending on the management's intended use of the asset.

Investment properties

Investment properties comprise completed properties held to earn rentals or for capital appreciation or both. Property held under a lease is classified as investment property when the definition of an investment property is met. Investment properties are initially recorded at cost being the fair value of the consideration given and including acquisition charges associated with the investment property.

Investment properties comprise completed properties held to earn rentals or for capital appreciation or both. Property held under a lease is classified as investment property when the definition of an investment property is met. Investment properties are initially recorded at cost being the fair value of the consideration given and including acquisition charges associated with the investment property.

After initial recognition, the properties are re-measured to fair value annually on an individual basis with any gain or loss arising from a change in fair value being included in the consolidated statement of income in the period in which it arises.

2 SIGNIFICANT ACCOUNTING POLICIES (continued)

2.5 SUMMARY OF SIGNIFCANT ACCOUNTING POLICIES (continued)

Investment properties (continued)

Investment properties are derecognised when either they have been disposed of or when the investment property is permanently withdrawn from use and no future economic benefit is expected from its disposal. Any gains or losses on the retirement or disposal of an investment property are recognised in the consolidated statement of income in the period of retirement or disposal. The amount of consideration to be included in the gain or loss arising from the derecognition of the investment property is determined in accordance with the requirements for the determining the transaction price in IFRS 15

Transfers are made to or from investment property only when there is a change in use. For a transfer from investment property to owner-occupied property, the deemed cost for subsequent accounting is the fair value at the date of change in use. If owner-occupied property becomes an investment property, the Group accounts for such property in accordance with the policy stated under property, plant and equipment up to the date of change in use.

The Group has classified certain assets held under long term operating leases as investment properties.

Intangible assets

Intangible assets acquired separately are measured on initial recognition at cost. The cost of intangible assets acquired in a business combination is the fair value as at the date of acquisition. Following initial recognition, intangible assets are carried at cost less any accumulated amortisation and any accumulated impairment losses. Internally generated intangible assets, excluding capitalised software development costs, are not capitalised and expenditure is reflected in the consolidated statement of income in the year in which the expenditure is incurred.

The useful lives of intangible assets are assessed to be either finite or indefinite.

Intangible assets with finite lives are amortised over the useful economic life and assessed for impairment whenever there is an indication that the intangible asset may be impaired. The amortisation period and the amortisation method for an intangible asset with a finite useful life are reviewed at least at each financial year end. Changes in the expected useful life or the expected pattern of consumption of future economic benefits embodied in the asset is accounted for by changing the amortisation period or method, as appropriate, and treated as changes in accounting estimates. The amortisation expense on intangible assets with finite lives is recognised in the consolidated statement of income.

Intangible assets with indefinite useful lives are not amortised but are tested for impairment annually or more frequently if events or change in circumstances indicate the carrying value may be impaired, either individually or at the cash generating unit level. The useful life of an intangible asset with an indefinite life is reviewed annually to determine whether indefinite life assessment continues to be supportable. If not, the change in the useful life assessment from indefinite to finite is made on a prospective basis.

Gains or losses arising from derecognition of an intangible asset are measured as the difference between the net disposal proceeds and the carrying amount of the asset and are recognised in the consolidated statement of income when the asset is derecognised.

Build-own-transfer ("BOT") projects and concessions

BOT projects and concessions are amortised over the duration of the individual contracts in the range of 4 to 20 years.

Customer lists

Customer lists are amortised over a period of 15 years, which is determined to be the expected period of benefit from holding these lists.

Brand

The brand is assumed to have an indefinite useful life and is subject to impairment testing on at least an annual basis.

Goodwill

Accounting policy relating to goodwill is documented in the accounting policy "Business combinations and goodwill".

2 SIGNIFICANT ACCOUNTING POLICIES (continued)

2.5 SUMMARY OF SIGNIFCANT ACCOUNTING POLICIES (continued)

Investment in associates and joint ventures

An associate is an entity over which the Group has significant influence. Significant influence is the power to participate in the financial and operating policy decisions of the investee, but is not control or joint control over those policies.

A joint venture is a type of joint arrangement whereby the parties that have joint control of the arrangement have rights to the net assets of the joint venture. Joint control is the contractually agreed sharing of control of an arrangement, which exists only when decisions about the relevant activities require the unanimous consent of the parties sharing control.

The considerations made in determining significant influence or joint control are similar to those necessary to determine control over subsidiaries. The Group's investments in its associate and joint venture are either accounted for using the equity method or is measured at fair value.

a. Equity method

Under the equity method, the investment in an associate or a joint venture is initially recognised at cost. The carrying amount of the investment is adjusted to recognise changes in the Group's share of net assets of the associate or joint venture since the acquisition date. Goodwill relating to the associate or joint venture is included in the carrying amount of the investment and is neither amortised nor individually tested for impairment.

The consolidated statement of income reflects the Group's share of the results of operations of the associate or joint venture. Any change in other comprehensive income of those investees is presented as part of the Group's other comprehensive income. In addition, when there has been a change recognised directly in the equity of the associate or joint venture, the Group recognises its share of any changes, when applicable, in the consolidated statement of changes in equity. Unrealised gains and losses resulting from transactions between the Group and the associate or joint venture are eliminated to the extent of the interest in the associate or joint venture.

The aggregate of the Group's share of profit or loss of an associate and a joint venture is shown on the face of the consolidated statement of income and represents profit or loss after tax and non-controlling interests in the subsidiaries of the associate or joint venture.

The financial statements of the associate or joint venture are prepared for the same reporting period as the Group. When necessary, adjustments are made to bring the accounting policies in line with those of the Group. After application of the equity method, the Group determines whether it is necessary to recognise an impairment loss on its investment in its associate or joint venture. At each reporting date, the Group determines whether there is objective evidence that the investment in the associate or joint venture is impaired. If there is such evidence, the Group calculates the amount of impairment as the difference between the recoverable amount of the associate or joint venture and its carrying value, then recognises the loss in the consolidated statement of income.

Upon loss of significant influence over the associate or joint control over the joint venture, the Group measures and recognises any retained investment at its fair value. Any difference between the carrying amount of the associate or joint venture upon loss of significant influence or joint control and the fair value of the retained investment and proceeds from disposal is recognised in consolidated income statement.

b. Measured at fair value

The Group's investment in an associate held though a Venture Capital Organisation, is measured at fair value. This treatment is permitted by IAS 28 'Investment in Associates and Joint Ventures', which allows investments held by Venture Capital Organisations to be accounted for at fair value through profit or loss in accordance with IFRS 9 'Financial Instruments', with changes in fair value recognised in the consolidated statement of income in the period of the change.

2 SIGNIFICANT ACCOUNTING POLICIES (continued)

2.5 SUMMARY OF SIGNIFCANT ACCOUNTING POLICIES (continued)

Financial instruments

A financial instrument is any contract that gives rise to a financial asset of one entity and a financial liability or equity instrument of another entity.

Date of recognition

Financial assets and liabilities are initially recognised on the trade date, i.e., the date that the Group becomes a party to the contractual provisions of the instrument. This includes regular way trades: purchases or sales of financial assets that require delivery of assets within the time frame generally established by regulation or convention in the market place.

Initial measurement of financial instruments

The classification of financial instruments at initial recognition depends on their contractual terms and the business model for managing the instruments. Financial instruments are initially measured at their fair value except in the case of financial assets and financial liabilities recorded at FVTPL, transaction costs are added to, or subtracted from, this amount. Trade receivables are measured at the transaction price.

Measurement categories of financial assets and liabilities

The Group classifies all of its financial assets based on the business model for managing the assets and the asset's contractual terms, measured at either:

- Amortised cost
- ► Fair value through other comprehensive income (FVOCI)
- ► Fair value through profit or loss (FVTPL)

Financial liabilities, other than commitments and guarantees, are measured at amortised cost or at FVTPL when they are held for trading and derivative instruments when the fair value designation is applied.

i) Financial assets

The Group determines the classification of financial assets based on the business model it uses to manage the financial assets and the contractual cash flow characteristics of the financial assets.

Business model assessment

The Group determines its business model at the level that best reflects how it manages groups of financial assets to achieve its business objective. That is, whether the Group's objective is solely to collect the contractual cash flows from the assets or is to collect both the contractual cash flows and cash flows arising from the sale of assets. If neither of these is applicable (e.g. financial assets are held for trading purposes), then the financial assets are classified as part of 'Sell' business model and measured at FVTPL. The Group's business model is not assessed on an instrument-by-instrument basis, but at a higher level of aggregated portfolios and is based on observable factors such as:

- ► How the performance of the business model and the financial assets held within that business model are evaluated and reported to the entity's key management personnel;
- The risks that affect the performance of the business model (and the financial assets held within that business model) and, in particular, the way those risks are managed;
- ► How managers of the business are compensated (for example, whether the compensation is based on the fair value of the assets managed or on the contractual cash flows collected)
- ▶ The expected frequency, value and timing of sales are also important aspects of the Group's assessment.

The business model assessment is based on reasonably expected scenarios without taking 'worst case' or 'stress case' scenarios into account. If cash flows after initial recognition are realised in a way that is different from the Group's original expectations, the Group does not change the classification of the remaining financial assets held in that business model, but incorporates such information when assessing newly originated or newly purchased financial assets going forward.

Assessment of whether contractual cash flows are solely payments of principal and interest (SPPI test)
Where the business model is to hold assets to collect contractual cash flows or to collect contractual cash flows and sell, the Group assesses whether the financial instruments' cash flows represent Solely Payments of Principal and Interest (the 'SPPI test').

2 SIGNIFICANT ACCOUNTING POLICIES (continued)

2.5 SUMMARY OF SIGNIFCANT ACCOUNTING POLICIES (continued)

Financial instruments (continued)

i) Financial assets (continued)

Assessment of whether contractual cash flows are solely payments of principal and interest (SPPI test) (continued)

'Principal' for the purpose of this test is defined as the fair value of the financial asset at initial recognition that may change over the life of the financial asset (for example, if there are repayments of principal or amortisation of the premium/discount).

The most significant elements of interest within a lending arrangement are typically the consideration for the time value of money and credit risk. To make the SPPI assessment, the Group applies judgement and considers relevant factors such as the currency in which the financial asset is denominated, and the period for which the interest rate is set.

In contrast, contractual terms that introduce a more than de minimis exposure to risks or volatility in the contractual cash flows that are unrelated to a basic lending arrangement do not give rise to contractual cash flows that are solely payments of principal and interest on the amount outstanding. In such cases, the financial asset is required to be measured at FVTPL.

The Group reclassifies when and only when its business model for managing those assets changes. The reclassification takes place from the start of the first reporting period following the change. Such changes are expected to be very infrequent and none occurred during the year.

The Group classifies its financial assets upon initial recognition into the following categories:

Debt instruments at amortised cost

A financial asset which is a debt instrument, is measured at amortised cost if it meets both of the following conditions and is not designated as at FVTPL:

- ▶ The asset is held within a business model whose objective is to hold assets to collect contractual cash flows; and
- The contractual terms of the financial asset give rise on specified dates to cash flows that are solely payments of principal and interest (SPPI) on the principal amount outstanding.

Bank balances and short-term deposits and trade receivables and certain other assets are classified as debt instruments at amortised cost.

Debt instruments at amortised cost are subsequently measured at amortised cost using the effective interest method adjusted for impairment losses, if any. Interest income, foreign exchange gains and losses and impairment are recognised in the consolidated statement of income. Any gain or loss on derecognition is recognised in the consolidated statement of income.

Debt instruments at FVTPL

Debt instruments at FVTPL includes debt instruments whose cash flow characteristics fail the SPPI criterion or are not held within a business model whose objective is either to collect contractual cash flows, or to both collect contractual cash flows and sell.

Loan to related parties and loan to an associate is classified as debt instrument at FVTPL.

FVTPL debt instruments are subsequently measured at fair value with gains and losses arising due to changes in fair value along with interest income and foreign exchange gains and losses recognised in consolidated statement of income.

Equity instruments at FVOCI

Upon initial recognition, the Group may elect to classify irrevocably some of its equity investments as equity instruments at FVOCI when they meet the definition of Equity under IAS 32 Financial Instruments: Presentation and are not held for trading. Such classification is determined on an instrument-by-instrument basis.

2 SIGNIFICANT ACCOUNTING POLICIES (continued)

2.5 SUMMARY OF SIGNIFCANT ACCOUNTING POLICIES (continued)

Financial instruments (continued)

i) Financial assets (continued)

Equity instruments at FVOCI (continued)

Equity investments at FVOCI are subsequently measured at fair value. Changes in fair values including foreign exchange component are recognised in other comprehensive income and presented in the cumulative changes in fair values as part of equity. Cumulative gains and losses previously recognised in other comprehensive income are transferred to retained earnings on derecognition and are not recognised in the consolidated statement of income. Dividends are recognised in statement of income when the right of the payment has been established, except when the Group benefits from such proceeds as a recovery of part of the cost of the instrument, in which case, such gains are recorded in OCI. Equity investments at FVOCI are not subject to impairment assessment.

Equity instruments at FVTPL

The Group classifies equity instruments at fair value through profit and loss when they have been purchased or issued primarily for short-term profit making through trading activities or form part of a portfolio of financial instruments that are managed together, for which there is evidence of a recent pattern of short-term profit taking. Held-for-trading assets are recorded and measured in the statement of financial position at fair value. In addition, on initial recognition, the Group may irrevocably designate a financial asset that otherwise meets the requirements to be measured at amortised cost or at FVOCI as at FVTPL if doing so eliminates or significantly reduces an accounting mismatch that would otherwise arise.

Changes in fair values and dividends are recorded in consolidated statement of income when the right to payment has been established.

Included in this classification are certain equity securities and funds.

The Group has determined the classification and measurement of its financial assets as follows:

a. Financial assets at fair value through profit or loss

The Group's financial assets at fair value through profit or loss consists of certain investment in funds, convertible loans, quoted and unquoted equity securities and investment in an associate held through venture capital organisation.

Investment in an associate held directly or indirectly through venture capital organisation are not accounted for using equity method, as the Group has elected to measure these investments at fair value through statement of income in accordance with IFRS 9, using the exemption of IAS 28: Investments in associates and joint ventures. This is carried in the consolidated statement of financial position at fair value with net changes in fair value recorded as unrealized gain (loss) in the consolidated statement of income.

b. Loan to an associate and related party

Loan to an associate and related party are non-derivative financial assets with fixed or determinable payments which is not quoted in an active market. After initial measurement, such financial assets are subsequently measured at FVTPL.

c. Trade receivables

Trade receivables are measured at transaction price, as disclosed in the Group's accounting policy regarding revenue from contracts with customers, less expected credit losses and are stated at amortised cost.

Trade receivables that do not contain a significant financing component or for which the Group has applied the practical expedient, the Group initially measures a financial asset at its fair value plus, in the case of a financial asset not at fair value through profit or loss, transaction costs.

2 SIGNIFICANT ACCOUNTING POLICIES (continued)

2.5 SUMMARY OF SIGNIFCANT ACCOUNTING POLICIES (continued)

Financial instruments (continued)

i) Financial assets (continued)

d. Bank balances, cash and deposits

Bank balances, cash and deposits in the consolidated statement of financial position comprise cash at banks and on hand and short-term deposits with an original maturity of three months or less. These are stated at amortised cost using effective interest rate.

For the purpose of the consolidated statement of cash flows, cash and cash equivalents consist of cash and short-term deposits as defined above.

e. Other current assets

Other current assets are carried at their carrying value, less impairment, if any.

Reclassification of financial assets

The Group does not reclassify its financial assets subsequent to their initial recognition except under circumstances in which the Group changes the business model for managing financial assets.

Derivative financial instruments and hedge accounting

The Group uses derivative financial instruments such as forward currency contracts, interest rate swaps and forward rate agreements to hedge its foreign currency risks and interest rate risks respectively. Derivatives are recorded at fair value. Derivatives with positive fair values (unrealised gains) are included in other assets and derivatives with negative fair values (unrealised losses) are included in other liabilities in the consolidated statement of financial position. For hedges, which do not qualify for hedge accounting and for held for trading derivatives, any gains or losses arising from changes in the fair value of the derivative are taken directly to the consolidated statement of income.

An embedded derivative is a component of a hybrid instrument that also includes a non-derivative host contract with the effect that some of the cash flows of the combined instrument vary in a way similar to a stand-alone derivative. An embedded derivative causes some or all of the cash flows that otherwise would be required by the contract to be modified according to a specified interest rate, financial instrument price, commodity price, foreign exchange rate, index of prices or rates, credit rating or credit index, or other variable, provided that, in the case of a non-financial variable, it is not specific to a party to the contract. A derivative that is attached to a financial instrument, but is contractually transferable independently of that instrument, or has a different counterparty from that instrument, is not an embedded derivative, but a separate financial instrument. A derivative embedded in a hybrid contract, with a financial liability or non-financial host, is separated from the host and accounted for as a separate derivative if: the economic characteristics and risks are not closely related to the host; a separate instrument with the same terms as the embedded derivative would meet the definition of a derivative; and the hybrid contract is not measured at fair value through profit or loss. Embedded derivatives are measured at fair value with changes in fair value recognised in consolidated statement of income. Reassessment only occurs if there is either a change in the terms of the contract that significantly modifies the cash flows that would otherwise be required or a reclassification of a financial asset out of the fair value through profit or loss category.

At inception of the hedge relationship, the Group formally documents the relationship between the hedged item and the hedging instrument, including the nature of the risk, the objective and strategy for undertaking the hedge and the method that will be used to assess the effectiveness of the hedging relationship. Also, at the inception of the hedge relationship, a formal assessment is undertaken to ensure the hedging instrument is expected to be highly effective in offsetting the designated risk in the hedged item. Hedges are formally assessed each quarter. A hedge is regarded as highly effective if the changes in fair value or cash flows attributable to the hedged risk during the period for which the hedge is designated are expected to be offset in a range of 80% to 125%. For situations where that hedged item is a forecast transaction, the Group assesses whether the transaction is highly probable and presents an exposure to variations in cash flows that could ultimately affect the consolidated statement of income.

2 SIGNIFICANT ACCOUNTING POLICIES (continued)

2.5 SUMMARY OF SIGNIFCANT ACCOUNTING POLICIES (continued)

Financial instruments (continued)

i) Financial assets (continued)

Derivative financial instruments and hedge accounting (continued)
For the purpose of hedge accounting, hedges are classified as:

- fair value hedges when hedging the exposure to changes in the fair value of a recognised asset or liability or an unrecognised firm commitment (except for foreign currency risk); or
- cash flow hedges when hedging the exposure to variability in cash flows that is either attributable to a particular risk associated with a recognised asset or liability or a highly probable forecast transaction or the foreign currency risk in an unrecognised firm commitment; or
- ▶ hedges of a net investment in a foreign operation.

Hedges that meet all the qualifying criteria for hedge accounting are accounted for, as described below:

a) Fair value hedges

The change in the fair value of a hedging derivative is recognised in the consolidated statement of income. The change in the fair value of the hedged item attributable to the risk hedged is recorded as a part of the carrying value of the hedged item and is also recognised in the consolidated statement of income.

For fair value hedges relating to items carried at amortised cost, the adjustment to carrying value is amortised through the consolidated statement of income over the remaining term to maturity. Amortisation may begin as soon as an adjustment exists and shall end no later than when the hedged item ceases to be adjusted for changes in its fair value attributable to the risk being hedged.

If the hedged item is derecognised, the unamortised fair value is recognised immediately in the consolidated statement of income.

When an unrecognised firm commitment is designated as a hedged item, the subsequent cumulative change in the fair value of the firm commitment attributable to the hedged risk is recognised as an asset or liability with a corresponding gain or loss recognised in the consolidated statement of income.

b) Cash flow hedges

The effective portion of the gain or loss on the hedging instrument is recognised in other comprehensive income, while any ineffective portion is recognised immediately in the consolidated statement of income. Amounts taken to other comprehensive income are transferred to consolidated statement of income when the hedged transaction affects the consolidated statement of income, such as when the hedged financial income or financial expense is recognised or when a forecast sale occurs. Where the hedged item is the cost of a non-financial asset or non-financial liability, the amounts taken to other comprehensive income are transferred to the initial carrying amount of the non-financial asset or liability. If the forecast transaction or firm commitment is no longer expected to occur, amounts previously recognised in other comprehensive income are transferred to the consolidated statement of income. If the hedging instrument expires or is sold, terminated or exercised without replacement or rollover, or if its designation as a hedge is revoked, amounts previously recognised in other comprehensive income remain in other comprehensive income until the forecast transaction or firm commitment occurs.

c) Hedges of a net investment

Hedges of a net investment in a foreign operation, including a hedge of a monetary item that is accounted for as part of the net investment, are accounted for in a way similar to cash flow hedges. Gains or losses on the hedging instrument relating to the effective portion of the hedge are recognised in other comprehensive income while any gains or losses relating to the ineffective portion are recognised in the consolidated statement of income. On disposal of the foreign operation, the cumulative value of any such gains or losses recognised in other comprehensive income is transferred to consolidated statement of income.

The Group uses interest bearing loans to hedge its exposure to foreign exchange risk on its investments in overseas subsidiaries. Refer to Note 19 for more details.

2 SIGNIFICANT ACCOUNTING POLICIES (continued)

2.5 SUMMARY OF SIGNIFCANT ACCOUNTING POLICIES (continued)

Financial instruments (continued)

i) Financial assets (continued)

Derecognition of financial assets

A financial asset (or, where applicable, a part of a financial asset or part of a group of similar financial assets) is primarily derecognised when:

- ▶ The rights to receive cash flows from the asset have expired; or
- ▶ The Group has transferred its rights to receive cash flows from the asset or has assumed an obligation to pay the received cash flows in full without material delay to a third party under a 'pass-through' arrangement; and either (a) the Group has transferred substantially all the risks and rewards of the asset, or (b) the Group has neither transferred nor retained substantially all the risks and rewards of the asset, but has transferred control of the asset

When the Group has transferred its rights to receive cash flows from an asset or has entered into a pass-through arrangement, it evaluates if, and to what extent, it has retained the risks and rewards of ownership. When it has neither transferred nor retained substantially all of the risks and rewards of the asset, nor transferred control of the asset, the Group continues to recognise the transferred asset to the extent of its continuing involvement. In that case, the Group also recognises an associated liability. The transferred asset and the associated liability are measured on a basis that reflects the rights and obligations that the Group has retained.

Continuing involvement that takes the form of a guarantee over the transferred asset is measured at the lower of the original carrying amount of the asset and the maximum amount of consideration that the Group could be required to repay.

ii) Financial liabilities

Financial liabilities are classified, at initial recognition, as financial liabilities at fair value through profit or loss, loans and borrowings, payables, or as derivatives designated as hedging instruments in an effective hedge, as appropriate.

All financial liabilities are recognised initially at fair value and, in the case of loans and borrowings and payables, net of directly attributable transaction costs.

The Group's financial liabilities include trade and other payables, interest bearing loans, lease liabilities and derivative financial instruments.

The Group has determined the classification and measurement of its financial liabilities as follows:

a. Financial liabilities at fair value through profit or loss

Financial liabilities at fair value through profit or loss include financial liabilities held for trading and financial liabilities designated upon initial recognition as at fair value through profit or loss.

Financial liabilities are classified as held for trading if they are incurred for the purpose of repurchasing in the near term. This category also includes derivative financial instruments entered into by the Group that are not designated as hedging instruments in hedge relationships as defined by IFRS 9. Separated embedded derivatives are also classified as held for trading unless they are designated as effective hedging instruments.

Gains or losses on liabilities held for trading are recognised in the consolidated statement of income.

Financial liabilities designated upon initial recognition at fair value through profit or loss are designated at the initial date of recognition, and only if the criteria in IFRS 9 are satisfied.

2 SIGNIFICANT ACCOUNTING POLICIES (continued)

2.5 SUMMARY OF SIGNIFCANT ACCOUNTING POLICIES (continued)

Financial instruments (continued)

i) Financial liabilities (continued)

b. Interest bearing loans

After initial recognition, interest bearing loans are subsequently measured at amortised cost using the EIR method. Gains and losses are recognised in profit or loss when the liabilities are derecognised as well as through the EIR amortisation process.

Amortised cost is calculated by taking into account any discount or premium on acquisition and fees or costs that are an integral part of the EIR. The EIR amortisation is included as finance costs in the consolidated statement of income.

Installments due within one year are shown as current liabilities. Interest is charged as an expense as it accrues in the consolidated statement of income, with unpaid amounts included in accrued expenses under 'trade and other payables'.

c. Trade and other payables

Liabilities are recognised for amounts to be paid in the future for goods or services received, whether billed by the supplier or not.

Derecognition of financial liabilities

A financial liability is derecognised when the obligation under the liability is discharged or cancelled or expires. When an existing financial liability is replaced by another from the same lender on substantially different terms, or the terms of an existing liability are substantially modified, such an exchange or modification is treated as the derecognition of the original liability and the recognition of a new liability. The difference in the respective carrying amounts is recognised in the consolidated statement of income.

iii) Offsetting of financial instruments

Financial assets and financial liabilities are offset and the net amount reported in the consolidated statement of financial position if, and only if, there is a currently enforceable legal right to offset the recognised amounts and there is an intention to settle on a net basis, or to realise the assets and settle the liabilities simultaneously.

Impairment of financial assets

The Group recognises an allowance for expected credit losses (ECL) for all debt instruments not held at fair value through profit or loss. ECLs are based on the difference between the contractual cash flows due in accordance with the contract and all the cash flows that the Group expects to receive. The shortfall is then discounted at an approximation to the asset's original effective interest rate. The expected cash flows will include cash flows from the sale of collateral held or other credit enhancements that are integral to the contractual terms.

ECLs are recognised in two stages. For credit exposures for which there has not been a significant increase in credit risk since initial recognition, ECLs are provided for credit losses that result from default events that are possible within the next 12-months (a 12-month ECL). For those credit exposures for which there has been a significant increase in credit risk since initial recognition, a loss allowance is required for credit losses expected over the remaining life of the exposure, irrespective of the timing of the default (a lifetime ECL).

For trade receivables, the Group applies a simplified approach in calculating ECLs. Therefore, the Group does not track changes in credit risk, but instead recognises a loss allowance based on lifetime ECLs at each reporting date. The Group has established a provision matrix that is based on its historical credit loss experience, adjusted for forward-looking factors specific to the debtors and the economic environment.

Debt instruments and financial assets at FVTPL are not subject to ECL.

The Group considers a financial asset in default when contractual payments are 180 days past due. However, in certain cases, the Group may also consider a financial asset to be in default when internal or external information indicates that the Group is unlikely to receive the outstanding contractual amounts in full before taking into account any credit enhancements held by the Group. A financial asset is written off when there is no reasonable expectation of recovering the contractual cash flows.

2 SIGNIFICANT ACCOUNTING POLICIES (continued)

2.5 SUMMARY OF SIGNIFCANT ACCOUNTING POLICIES (continued)

Fair values

The Group measures certain financial instruments (including derivatives) and non-financial assets such as investment properties, at fair value at each reporting date.

Fair value is the price that would be received to sell an asset or paid to transfer a liability in an orderly transaction between market participants at the measurement date. The fair value measurement is based on the presumption that the transaction to sell the asset or transfer the liability takes place either:

- In the principal market for the asset or liability; or
- In the absence of a principal market, in the most advantageous market for the asset or liability

The principal or the most advantageous market must be accessible to the Group.

The fair value of an asset or a liability is measured using the assumptions that market participants would use when pricing the asset or liability, assuming that market participants act in their economic best interest.

A fair value measurement of a non-financial asset takes into account a market participant's ability to generate economic benefits by using the asset in its highest and best use or by selling it to another market participant that would use the asset in its highest and best use.

The Group uses valuation techniques that are appropriate in the circumstances and for which sufficient data are available to measure fair value, maximising the use of relevant observable inputs and minimising the use of unobservable inputs.

All assets and liabilities for which fair value is measured or disclosed in the consolidated financial statements are categorised within the fair value hierarchy, described as follows, based on the lowest level input that is significant to the fair value measurement as a whole:

- ▶ Level 1 Quoted (unadjusted) market prices in active markets for identical assets or liabilities
- ► Level 2 Valuation techniques for which the lowest level input that is significant to the fair value measurement is directly or indirectly observable
- ▶ Level 3 Valuation techniques for which the lowest level input that is significant to the fair value measurement is unobservable

For assets and liabilities that are recognised in the consolidated financial statements on a recurring basis, the Group determines whether transfers have occurred between Levels in the hierarchy by re-assessing categorisation (based on the lowest level input that is significant to the fair value measurement as a whole) at the end of each reporting period.

The Group's management determines the policies and procedures for both recurring fair value measurement, such as investment properties and unquoted financial assets, and for non-recurring measurement, such as assets held for distribution in discontinued operation.

External valuers are involved for the valuation of Group's investment properties. Involvement of external valuers is decided upon annually by the management. Selection criteria include regulatory requirements, market knowledge, reputation, independence and whether professional standards are maintained. The management decides, after discussions with the Group's external valuers, which valuation techniques and inputs to use for each case.

For unquoted financial instruments fair value is determined by reference to the market value of a similar investment, discounted cash flows, other appropriate valuation models or brokers' quotes.

At each reporting date, the management analyses the movements in the values of assets and liabilities which are required to be re-measured or re-assessed as per the Group's accounting policies. For this analysis, the management verifies the major inputs applied in the latest valuation by agreeing the information in the valuation computation to contracts and other relevant documents.

The management, in conjunction with the Group's external valuers, also compares changes in the fair value of each asset and liability with relevant external sources to determine whether the change is reasonable.

2 SIGNIFICANT ACCOUNTING POLICIES (continued)

2.5 SUMMARY OF SIGNIFCANT ACCOUNTING POLICIES (continued)

Fair values (continued)

For the purpose of fair value disclosures, the Group has determined classes of assets and liabilities on the basis of the nature, characteristics and risks of the asset or liability and the level of the fair value hierarchy as explained above.

Inventories

Inventories are stated at the lower of cost and net realisable value. Costs are those expenses incurred in bringing each product to its present location and condition and are determined on the weighted average basis. Net realisable value is based on estimated selling price in the ordinary course of the business, less any further costs expected to be incurred on completion and disposal.

Impairment of non-financial assets

The carrying amounts of the Group's non-financial assets, other than, investment property and inventories are reviewed at each reporting date to determine whether there is any indication of impairment. If any such indication exists, then the asset's recoverable amount is estimated. For goodwill and intangible assets that have indefinite lives or that are not yet available for use, the recoverable amount is estimated each year at the same time.

The recoverable amount of an asset or cash-generating unit is the greater of its value in use and its fair value less costs to sell. In assessing value in use, the estimated future cash flows are discounted to their present value using a pre-tax discount rate that reflects current market assessments of the time value of money and the risks specific to the asset. For the purpose of impairment testing, assets are grouped together into the smallest group of assets that generates cash inflows from continuing use that are largely independent of the cash inflows of other assets or groups of assets (the "cash-generating unit").

For the purpose of impairment testing, goodwill acquired in a business combination is, from the acquisition date, allocated to each of the Group's cash-generating units, or groups of cash-generating units, that are expected to benefit from the synergies of the combination, irrespective of whether other assets or liabilities of the Group are assigned to those units or groups of units.

Each unit or group of units to which the goodwill is so allocated:

- represents the lowest level within the Group at which the goodwill is monitored for internal management purposes; and
- ▶ is not larger than a segment based on the Group's segment information reporting format determined in accordance with *IFRS 8: Operating Segment.*

An impairment loss in respect of goodwill is not reversed. In respect of other assets, impairment losses recognised in prior periods are assessed at each reporting date for any indications that the loss has decreased or no longer exists. An impairment loss is reversed if there has been a change in the estimates used to determine the recoverable amount. An impairment loss is reversed only to the extent that the asset's carrying amount does not exceed the carrying amount that would have been determined, net of depreciation or amortisation, if no impairment loss had been recognised.

An impairment loss is recognised if the carrying amount of an asset or its cash-generating unit exceeds its estimated recoverable amount. Impairment losses are recognised in the consolidated statement of income. Impairment losses recognised in respect of cash-generating units are allocated first to reduce the carrying amount of any goodwill allocated to the units and then to reduce the carrying amounts of the other assets in the unit (group of units) on a pro-rata basis.

Treasury shares

Treasury shares consist of the Parent Company's own issued shares that have been, subsequently reacquired by the Group and not yet reissued or cancelled. The treasury shares are accounted for using the cost method. Under this method, the cost of the shares acquired is charged to treasury shares account in equity. When the treasury shares are reissued, gains are credited to a separate account in equity, the treasury shares reserve, which is not distributable. Any realised losses are charged to the same account to the extent of the credit balance on that account. Any excess losses are charged to retained earnings then to the statutory reserve. Gains realised subsequently on the sale of treasury shares are first used to offset any provisional recorded losses in order of reserves, retained earnings and treasury share reserve account. No cash dividends are paid on these shares. The issue of bonus shares increases the number of treasury shares proportionately and reduces the average cost per share without affecting the total cost of treasury shares.

2 SIGNIFICANT ACCOUNTING POLICIES (continued)

2.5 SUMMARY OF SIGNIFCANT ACCOUNTING POLICIES (continued)

Foreign currency translation

Each entity in the Group determines its own functional currency and items included in the financial statements of each entity are measured using that functional currency. Transactions in foreign currencies are initially recorded at the functional currency rate prevailing at the date of the transaction. Monetary assets and liabilities denominated in foreign currencies are retranslated at the functional currency spot rate of exchange prevailing at reporting date. All differences are taken to the consolidated statement of income with the exception of differences on foreign currency borrowings accounted for as a hedge of a net investment in foreign operations.

Non-monetary items that are measured at historical cost in a foreign currency are translated using the exchange rates as at the dates of the initial transactions. Non-monetary items measured at fair value in a foreign currency are translated using the exchange rates at the date when the fair value was determined. In case of non-monetary assets whose change in fair values are recognized directly in other comprehensive income, foreign exchange differences are recognized directly in other comprehensive income and for non-monetary assets whose change in fair value are recognized directly in the consolidated income statement, foreign exchange differences are recognized in the consolidated statement of income.

Assets (including goodwill) and liabilities, both monetary and non-monetary, of foreign operations are translated at the Parent Company's presentation currency KD at the exchange rates prevailing at the reporting date. Operating results of such operations are translated at average rates of exchange for the foreign operation's period of operations. The resulting foreign currencies translation differences are accumulated in a separate section of equity (foreign currency translation reserve) until the disposal of the foreign operation. On disposal of a foreign operation, the deferred cumulative amount recognised in equity relating to that particular foreign operation is recognised in the consolidated statement of income.

Provisions

A provision is recognised when, and only when the Group has a present legal or constructive obligation as a result of a past event and it is probable that an outflow of resources embodying economic benefits will be required to settle the obligation, and a reliable estimate can be made of the amount of the obligation. Provisions are reviewed at each reporting date and adjusted to reflect the current best estimate. Where the effect of the time value of money is material, the amount of a provision is the present value of the expenditures expected to be incurred to settle the obligation.

Employees' end of service benefits

The Group provides employees' end of service benefits to all its employees. The entitlement to these benefits is based upon the employees' final salary and length of service, subject to the completion of a minimum service period. The computation of the benefits is based upon the employees' final salary, length of service, historical termination and resignation rate. The obligation as calculated, and the expected costs of these benefits are accrued over the period of employment.

With respect to its Kuwaiti employees, the Group also makes contributions to Public Institution for Social Security as a percentage of the employees' salaries. The Group's obligations are limited to these contributions, which are expensed when due.

Revenue from contracts with customers

The Group is primarily engaged in providing the following services:

Logistics revenue

Logistics revenue primarily comprises inventory management, order fulfilment, transportation and warehousing services.

Logistics revenues are recognised at the point in time when the services are rendered to the customer except for warehousing services that are recognised over time, using an input method to measure progress towards complete satisfaction of the service.

Freight forwarding and project forwarding revenues

The Group generates freight forwarding revenues by purchasing transportation capacity from independent air, ocean and overland transportation providers and reselling that capacity to customers. Revenues reported in this segment include revenues generated from the principal service as well as revenues generated from brokerage services as such customs clearance, documentation and arrangement of complex logistics supply movement that are incidental to the principal service.

2 SIGNIFICANT ACCOUNTING POLICIES (continued)

2.5 SUMMARY OF SIGNIFCANT ACCOUNTING POLICIES (continued)

Revenue from contracts with customers (continued)

Freight forwarding and project forwarding revenues (continued)

The Group concluded that revenue from the freight forwarding and project forwarding revenues will continue to be recognised over time, using an input method to measure progress towards complete satisfaction of the service except for brokerage services that are recognised at the point in time when the services are rendered to the customer.

Rental services

Rental income arising on investment properties is recognised over time, using an input method to measure progress towards complete satisfaction of the service.

Interest income

Interest income is recognised as interest accrues using the effective interest method ("EIR") that is the rate that exactly discounts estimated future cash receipts through the expected life of the financial instrument to the net carrying amount of the financial asset.

Dividend income

Dividend income is recognised when the right to receive payment is established.

The significant accounting judgements related to the revenue from contracts with customers is detailed in Note 2.6.

Government grants

Government grants are recognised where there is reasonable assurance that the grant will be received, and all attached conditions will be complied with. When the grant relates to an expense item, it is recognised as income on a systematic basis over the periods that the related costs, for which it is intended to compensate, are expensed. When the grant relates to an asset, it is recognised as income in equal amounts over the expected useful life of the related asset.

When the Group receives grants of non-monetary assets, the asset and the grant are recorded at nominal amounts and released to profit or loss over the expected useful life of the asset, based on the pattern of consumption of the benefits of the underlying asset by equal annual instalments.

Taxation

National Labour Support Tax (NLST)

The Parent Company calculates NLST in accordance with Law No. 19 of 2000 and the Minister of Finance Resolutions No. 24 of 2006 at the rate of 2.5% of taxable profit for the year. As per the law, income from associates, subsidiaries and cash dividends from companies listed in Kuwait Stock Exchange which are subjected to NLST have been deducted from the profit for the year.

Contribution to Kuwait Foundation for the Advancement of Sciences (KFAS)

The Parent Company calculates the contribution to KFAS in accordance with the modified calculation based on the Foundation's Board of Directors resolution, which states that transfer to statutory reserve should be excluded from profit for the year when determining the contribution.

Zakat

Contribution to Zakat is calculated at 1% of the taxable profit for the year in accordance with the Ministry of Finance resolution No. 58/2007. As per law, income from associates and subsidiaries, cash dividends received from companies listed in Kuwait Stock Exchange which are subjected to Zakat have been deducted from the profit for the year.

Taxation on overseas subsidiaries

Certain of the Parent Company's subsidiaries are subject to taxes on income in various foreign jurisdictions. Taxes payable are provided on taxable profits at the current rate in accordance with the fiscal regulations in the country where the subsidiary is located.

Discontinued operations

Discontinued operations are excluded from the results of continuing operations and are presented as a single amount as profit or loss after tax from discontinued operations in the consolidated statement of income.

Additional disclosures are provided in Note 24. All other notes to the consolidated financial statements reflect amounts for continuing operations, unless indicated otherwise

2 SIGNIFICANT ACCOUNTING POLICIES (continued)

2.6 SIGNIFICANT ACCOUNTING JUDGEMENTS, ESTIMATES AND ASSUMPTIONS

The preparation of the Group's consolidated financial statements requires management to make judgments, estimates and assumptions that affect the reported amounts of revenues, expenses, assets and liabilities, and the disclosure of contingent liabilities, at the reporting date. However, uncertainty about these assumptions and estimates could result in outcomes that could require a material adjustment to the carrying amount of the asset or liability in future periods.

Judgements

In the process of applying the Group's accounting policies, management has made the following judgments, apart from those involving estimations, which have the most significant effect on the amounts recognised in the consolidated financial statements:

Revenue from contracts with customers

The Group applied the following judgements that significantly affect the determination of the amount and timing of revenue from contracts with customers:

a. Identifying performance obligations in a bundled contract

The Group provides certain freight forwarding and project forwarding services to its customers as part of a single arrangement and these arrangements may include various performance obligations that represents performing a contractually agreed-upon task(s) for a customer. The Group determined that each of these performance obligations are capable of being distinct as these services are separately identifiable from other obligations in the contract and the customer can benefit from each service on its own.

Furthermore, the Group also determined that the promises of such services are distinct within the context of each contract, the transaction price is determined separately based on each obligation and these services are not highly interdependent or highly interrelated.

The transaction prices is allocated to each performance obligation based on the stand-alone selling prices. Where these are not directly observable, the Group estimates separate transaction price for each performance obligation based on expected cost plus margin.

b. Determine transaction price

The transaction price is the amount of consideration that is enforceable and to which the Group expects to be entitled in exchange for services promised to the customer. The Group determines the transaction price by considering the terms of the contract and business practices that are customary.

c. Determining the timing of satisfaction of services

i. Freight forwarding and project forwarding services

The Group concluded that revenue from freight forwarding and project forwarding services (excluding brokerage services), warehousing services and rental services to its customers is to be recognised over time because the customer simultaneously receives and consumes the benefits provided by the Group. The fact that another entity would not need to re-perform such services that the Group has provided to date demonstrates that the customer simultaneously receives and consumes the benefits of the Group's performance as it performs. The Group has a right to payment for the performance completed to date as, under each contractual agreement with a customer, the Group is entitled to an amount that at least compensates the Group for its performance completed to date in the event that the customer terminates the contract for reasons other than the Group's failure to perform as promised. Furthermore, the Group's performance does not create an asset with an alternative use to the entity.

The Group has determined to utilize the input method for measuring progress of such services because there is a direct relationship between the Group's effort and the transfer of service to the customer. In respect to freight forwarding and project forwarding services (excluding brokerage services) the Group recognises revenue on these services on the basis of the costs incurred relative to the total expected costs to complete the performance obligations. Whereas, in respect to warehousing services and rental services, the Group recognises revenue on a straight-line basis as the Group's efforts being evenly expended throughout the performance period.

ii. Logistics revenue

The Group concluded that revenue from logistics services (excluding warehousing services) to its customers is to be recognised at the point in time when the services are rendered to the customer.

2 SIGNIFICANT ACCOUNTING POLICIES (continued)

2.6 SIGNIFICANT ACCOUNTING JUDGEMENTS, ESTIMATES AND ASSUMPTIONS (continued)

Judgements (continued)

Revenue from contracts with customers (continued)

d. Principal versus agent considerations

During the performance of freight forwarding and project forwarding services to its customer, the Group involves certain third parties in providing certain services. The Group has concluded that it is a principal in such arrangements as the Group retains the right to a service to be performed by the other party, which gives the Group the ability to direct that party to provide the service to the customer on the Group's behalf and the Group is primarily held responsible for fulfilling each obligation to the customer.

e. Consideration of significant financing component in a contract

The Group does not expect to have any contracts where the period between the transfer of promised services to the customer and payment by the customer exceeds one year. As a consequence, the Group does not adjust any of the transaction prices for the time value of money.

Classification of financial assets

The Group determines the classification of financial assets based on the assessment of the business model within which the assets are held and assessment of whether the contractual terms of the financial asset are solely payments of principal and interest on the principal amount outstanding.

Determining the lease term of contracts with renewal and termination options - Group as lessee

The Group determines the lease term as the non-cancellable term of the lease, together with any periods covered by an option to extend the lease if it is reasonably certain to be exercised, or any periods covered by an option to terminate the lease, if it is reasonably certain not to be exercised.

The Group has several lease contracts that include extension and termination options. The Group applies judgement in evaluating whether it is reasonably certain whether or not to exercise the option to renew or terminate the lease. That is, it considers all relevant factors that create an economic incentive for it to exercise either the renewal or termination option. After the commencement date, the Group reassesses the lease term if there is a significant event or change in circumstances that is within its control and affects its ability to exercise or not to exercise the option to renew or to terminate.

Operating lease commitments - Group as lessor

The Group has entered into commercial property leases on its investment property portfolio. The Group has determined, based on an evaluation of the terms and conditions of the arrangements, such as the lease term not constituting a major part of the economic life of the commercial property and the present value of the minimum lease payments not amounting to substantially all of the fair value of the commercial property, that it retains substantially all the risks and rewards incidental to ownership of these properties and accounts for the contracts as operating leases.

Fair values of assets and liabilities acquired

The determination of the fair value of the assets, liabilities and contingent liabilities as a result of business combination requires significant judgement.

Contingencies

Contingent assets and liabilities are not recognised in the consolidated financial statements, but are disclosed unless the possibility of inflow or outflow respectively of resources embodying economic benefits is remote, which requires significant judgement.

2 SIGNIFICANT ACCOUNTING POLICIES (continued)

2.6 SIGNIFICANT ACCOUNTING JUDGEMENTS, ESTIMATES AND ASSUMPTIONS (continued)

Estimates and assumptions

The key assumptions concerning the future and other key sources of estimation uncertainty at the reporting date, that have a significant risk of causing a material adjustment to the carrying amounts of assets and liabilities within the next financial year are discussed below:

Impairment of goodwill and intangible assets (with indefinite life)

The Group determines whether goodwill and indefinite life intangible assets are impaired at least on an annual basis. This requires an estimation of the value in use of the cash-generating units to which the respective asset is allocated. Estimating the value in use requires the Group to make an estimate of the expected future cash flows from the cash-generating unit and also to choose a suitable discount rate in order to calculate the present value of those cash flows. The carrying amounts of indefinite life intangible assets and goodwill at 31 December 2021 were Nil and KD 35,924 thousand respectively (2020: KD 4,721 thousand and KD 256,431 thousand, respectively). More details are given in Notes 8 and 9.

Valuation of investment properties

The Group carries its investment properties at fair value, with change in fair values being recognised in the consolidated statement of income. Fair value is determined based on comparative analysis based on the assessment made by an independent real estate appraiser using values of actual deals transacted recently by other parties for properties in a similar location and condition, discounted cash flow and based on the knowledge and experience of the real estate appraiser.

Fair value measurements of financial instruments

When the fair values of financial assets and financial liabilities recorded in the consolidated statement of financial position cannot be measured based on quoted prices in active markets, their fair value is measured using valuation techniques including the Discounted Cash Flow ("DCF") model. The inputs to these models are taken from observable markets where possible, but where this is not feasible, a degree of judgement is required in establishing fair values. Judgements include considerations of inputs such as liquidity risk, credit risk and volatility. Changes in assumptions about these factors could affect the reported fair value of financial instruments. See Note 30 for further disclosures.

Provision for expected credit losses of trade receivables

The Group uses a provision matrix to calculate ECLs for trade receivables. The provision rates are based on days past due for groupings of various customer segments that have similar loss patterns (i.e., by geography, product type, customer type and rating, and coverage by letters of credit and other forms of credit insurance).

The provision matrix is initially based on the Group's historical observed default rates. The Group will calibrate the matrix to adjust the historical credit loss experience with forward-looking information. For instance, if forecast economic conditions (i.e., gross domestic product) are expected to deteriorate over the next year which can lead to an increased number of defaults in the manufacturing sector, the historical default rates are adjusted. At every reporting date, the historical observed default rates are updated and changes in the forward-looking estimates are analysed.

The assessment of the correlation between historical observed default rates, forecast economic conditions and ECLs is a significant estimate. The amount of ECLs is sensitive to changes in circumstances and of forecast economic conditions. The Group's historical credit loss experience and forecast of economic conditions may also not be representative of customer's actual default in the future. The information about the ECLs on the Group's trade receivables is disclosed in Note 2.5.

Valuation of inventories

Inventories are held at the lower of cost and net realisable value. When inventories become old or obsolete, an estimate is made of their net realisable value. For individually significant amounts this estimation is performed on an individual basis. Amounts which are not individually significant, but which are old or obsolete, are assessed collectively and a provision is applied according to the inventory type and the degree of ageing or obsolescence, based on anticipated selling prices.

Leases - Estimating the incremental borrowing rate

The Group cannot readily determine the interest rate implicit in the lease, therefore, it uses its incremental borrowing rate ("IBR") to measure lease liabilities. The IBR is the rate of interest that the Group would have to pay to borrow over a similar term, and with a similar security, the funds necessary to obtain an asset of a similar value to the right-of-use asset in a similar economic environment. The IBR therefore reflects what the Group 'would have to pay', which requires estimation when no observable rates are available or when they need to be adjusted to reflect the terms and conditions of the lease. The Group estimates the IBR using observable inputs (such as market interest rates) when available and is required to make certain entity-specific estimates (such as the subsidiary's stand-alone credit rating).

3 GROUP INFORMATION

Principal subsidiaries of the Group are as follows:

Name of company 2021 Country of incorporation Agility Transport Company W.L.L.* - 100.00% State of Kuwait Agility DoS Logistics Services Company K.S.C.P. 100.00% 100.00% State of Kuwait Gulf Catering Company for General 100.00% 100.00% State of Kuwait Trading and Contracting W.L.L 100.00% 66.68% 66.48% State of Kuwait Global Clearing House Systems K.S.C.C. 66.68% 66.68% State of Kuwait NS Holding for Company Business Management (Holding co) W.L. 100.00% 100.00% State of Kuwait Agility Gil. for Company's Business Management W.L.L.* - 100.00% State of Kuwait Agility Gil. for Company's Business Management W.L.L.* - 100.00% State of Kuwait Agility Infrastructure Holding Co K.S.C. - 100.00% State of Kuwait Agility Infrastructure Holding Co K.S.C. - 100.00% State of Kuwait Agility Jositics L.C.* - 100.00% State of Kuwait Agility Jositics Mayan Holding W.L. 100.00% 100.00% United Arab Emirates		Ownership % as at 31 December		
Agility DGS Logistics Services Company K.S.C.C. 100.00% 100.00% State of Kuwait Gulf Catering Company for General 100.00% 100.00% State of Kuwait The Motal and Recycling Company K.S.C.P. ("MRC") 66.48% 66.48% State of Kuwait IODAD (Clearing House Systems K.S.C.C. 60.60% 60.60% State of Kuwait NAS Holding for Company Business Management (Holding co) WLL 100.00% 100.00% State of Kuwait Agility GIL for Company's Business Management W.L.L.* - 100.00% State of Kuwait Agility GIL for Warehousing and Third Party Inventory Management S.P.C.* - 100.00% State of Kuwait Agility Mayan Holding W.L.L 100.00% 100.00% State of Kuwait Agility Inferstructure Holding Co K.S.C.C 100.00% 100.00% State of Kuwait Agility Logistics LLC.* - 100.00% State of Kuwait Agility Logistics LLC.* - 100.00% United Arab Emirates Agility Distriparks FZE 100.00% 100.00% United Arab Emirates Agility Logistics Corp.* - 100.00% United Arab Emirates	Name of company	2021	2020	Country of incorporation
Gulf Catering Company for General 100.00% 100.00% Trading and Contracting W.L.L 100.00% 100.00% State of Kuwait The Metal and Recycling Company K.S.C.P. ("MRC") 66.48% 66.48% 56.40% State of Kuwait In Cobal Clearing House Systems K.S.C.C. 60.60% 60.60% State of Kuwait NAS Holding for Company Business Management (Holding co) WLL 100.00% 100.00% State of Kuwait Agility Gli. for Company's Business Management W.L.L* - 100.00% State of Kuwait Agility Gli. for Warehousing and Third Party Inventory Management S.P.C.* - 100.00% State of Kuwait Agility Infrastructure Holding Co K.S.C.C. 100.00% 100.00% State of Kuwait Agility Mayan Holding W.L.L 100.00% 100.00% State of Kuwait Agility Distriparts Cutter Holding Co K.S.C.C. 100.00% 100.00% United Arab Emirates Agility Distriparts Private Lt.C.** - 100.00% United Arab Emirates Agility Distriparts FZE 100.00% 100.00% United Arab Emirates Agility Logistics Corp.* - 100.00% Uni	Agility Transport Company W.L.L.*	-	100.00%	State of Kuwait
Trading and Contracting W.LL 100.00% State of Kuwait The Metal and Recycling Company K.S.C.P. ("MRC") 66.48% 66.48% State of Kuwait Global Clearing House Systems K.S.C.C. 60.60% State of Kuwait NAS Holding for Company Business Management (Holding co) W.L. 100.00% 100.00% State of Kuwait United Projects Company For Aviation Services K.S.C. P ("UPAC") 96.56% 96.56% State of Kuwait Agility Gl. for Company's Business Management W.L.L.* - 100.00% State of Kuwait Agility Gl. for Warehousing and Third Party Inventory Management S.P.C.* - 100.00% State of Kuwait Agility Mayan Holding Co.K.S.C. 100.00% 100.00% State of Kuwait Agility Mayan Holding W.L.L 100.00% 100.00% State of Kuwait Agility Logistics LLC.* - 100.00% State of Kuwait Agility Logistics LLC.* - 100.00% United Arab Emirates Agility Logistics Corp.* - 100.00% United Arab Emirates Agility Logistics Corp.* - 100.00% United Arab Emirates Agility Company LLC.* <td>Agility DGS Logistics Services Company K.S.C.C.</td> <td>100.00%</td> <td>100.00%</td> <td>State of Kuwait</td>	Agility DGS Logistics Services Company K.S.C.C.	100.00%	100.00%	State of Kuwait
Trading and Contracting W.L.L 100.00% 100.00% 100.00% 100.00% 100.00% 100.00% 100.00% State of Kuwait The Metal and Recycling Company K.S.C.P. ("MRC") 66.48% 66.68% 56.66% 56.67% 56.67% 56.67% 56.67% 56.67% 56.67% 56.67% 56.67% 56.67% 56.67% 56.67% 56.67% 56.67% 56.12% 40.00 56.12% 40.00 56.12% 40.00 56.12% 40.00 40	Gulf Catering Company for General			
Global Clearing House Systems K.S.C.C. 60.60% 60.60% State of Kuwait NAS Holding for Company Business Management (Holding co) WLL 100.00% 100.00% State of Kuwait Agility GIL for Company's Business Management WLL* 9.5% 36.5% State of Kuwait Agility GIL for Warehousing and Third Party Inventory Management S.P.C.* - 100.00% State of Kuwait Agility Mayan Holding Co K.S.C.C. 100.00% 100.00% State of Kuwait Agility Mayan Holding WLL 100.00% 100.00% State of Kuwait Agility Mayan Holding WLL 100.00% 100.00% Bahrain Tristar Transport LLC ("Tristar") 65.12% 65.12% United Arab Emirates Agility Logistics LLC.* - 100.00% United Arab Emirates Agility International Investment LLC 100.00% 100.00% United Arab Emirates Agility Logistics Corp.* - 100.00% United States of America Agility Logistics Inc.* - 100.00% United States of America Agility Company LLC.* - 100.00% Saudi Arabia Agility Logistics	Trading and Contracting W.L.L.	100.00%	100.00%	State of Kuwait
NAS Holding for Company Business Management (Holding co) WLL 100.00% 100.00% State of Kuwait United Projects Company For Aviation Services K.S.C. P ("UPAC") 96.56% 96.56% State of Kuwait Agility GlL for Company's Business Management W.LL.* - 100.00% State of Kuwait Agility Infrastructure Holding Co K.S.C.C. 100.00% 100.00% State of Kuwait Agility Mayan Holding W.LL 100.00% 100.00% Bahrain Tristar Transport LLC ("Tristar") 65.12 65.12% United Arab Emirates Agility Abu Dhabi P.J.S.C.* - 49.00% United Arab Emirates Agility Distriparks FZE 100.00% 100.00% United Arab Emirates Agility Logistrics Corp.* - 49.00% United Arab Emirates Agility Logistrics Corp.* - 400.00% United Arab Emirates Agility Logistrics Corp.* - 100.00% United Arab Emirates Agility Logistrics Corp.* - 100.00% United Arab Emirates Agility Logistrics Corp.* - 100.00% United Arab Emirates Agility Logistrics Internatio	The Metal and Recycling Company K.S.C.P. ("MRC")	66.48%	66.48%	State of Kuwait
United Projects Company For Aviation Services K.S.C. P ("UPAC") 96.56% 96.56% State of Kuwait Agility GIL for Company's Business Management W.L.L* - 100.00% State of Kuwait Agility Infrastructure Holding Co K.S.C.C. 100.00% 100.00% State of Kuwait Agility Infrastructure Holding Co K.S.C.C. 100.00% 100.00% State of Kuwait Agility Infrastructure Holding Co K.S.C.C. 100.00% 100.00% Bahrain Tristar Transport LLC ("Tristar") 65.12% 65.12% United Arab Emirates Agility Logistics LLC.* - 100.00% United Arab Emirates Agility Jostriparks FZE 100.00% 100.00% United Arab Emirates Agility Logistics Corp.* - 100.00% United Arab Emirates Agility Project Logistics Inc.* - 100.00% United Arab Emirates Agility Project Logistics Inc.* - 100.00% United Arab Emirates Agility Logistics Corp.* - 100.00% United Arab Emirates Agility Project Logistics Inc.* - 100.00% Saudi Arabia Agility Logistics Park </td <td>Global Clearing House Systems K.S.C.C.</td> <td>60.60%</td> <td>60.60%</td> <td>State of Kuwait</td>	Global Clearing House Systems K.S.C.C.	60.60%	60.60%	State of Kuwait
Agility GIL for Company's Business Management W.LL* - 100.00% State of Kuwait Agility GIL for Warehousing and Third Party Inventory Management S.P.C.* - 100.00% State of Kuwait Agility Mayar Holding W.LL 100.00% 100.00% State of Kuwait Agility Mayar Holding W.LL 100.00% 100.00% Bahrain Tristar Transport LLC ("Tristar") 65.12% 65.12% United Arab Emirates Agility Logistics LLC.* - 49.00% United Arab Emirates Agility Distriparks FZE 100.00% 100.00% United Arab Emirates Agility International Investment LLC 100.00% 100.00% United Arab Emirates Agility Logistics Corp.* - 100.00% United Arab Emirates Agility Logistics Corp.* - 100.00% United Arab Emirates Agility Company LLC.* - 100.00% United Arab Emirates Agility Logistics Dark 100.00% 100.00% Saudi Arabia Agility Logistics Private Limited* - 100.00% Saudi Arabia Agility Logistics International B.V* - <th< td=""><td>NAS Holding for Company Business Management (Holding co) WLL</td><td>100.00%</td><td>100.00%</td><td>State of Kuwait</td></th<>	NAS Holding for Company Business Management (Holding co) WLL	100.00%	100.00%	State of Kuwait
Agility GIL for Warehousing and Third Party Inventory Management S.P.C.* - 100.00% State of Kuwait Agility Infrastructure Holding Co K.S.C.C. 100.00% 100.00% State of Kuwait Agility Mayan Holding W.L.L 100.00% 100.00% Bahrain Tristar Transport LLC ("Tristar") 65.12% 65.12% United Arab Emirates Agility Logistics LLC.* - 49.00% United Arab Emirates Agility Distriparks FZE 100.00% 100.00% United Arab Emirates Agility International Investment LLC 100.00% 100.00% United Arab Emirates Agility Logistics Corp.* - 100.00% United Arab Emirates Agility Project Logistics Inc.* - 100.00% United Arab Emirates Agility Logistics Corp.* - 100.00% United Arab Emirates Agility Logistics Inc.* - 100.00% United Arab Emirates Agility Logistics Gorp.* - 100.00% United Arab Emirates Agility Logistics Private Limited* - 100.00% Saudi Arabia Agility Logistics Private Limited* -	United Projects Company For Aviation Services K.S.C. P ("UPAC")	96.56%	96.56%	State of Kuwait
Agility Infrastructure Holding Co K.S.C.C. 100.00% 100.00% State of Kuwait Agility Mayan Holding W.L.L 100.00% 100.00% Bahrain Tristar Transport LLC ("Tristar") 65.12% 65.12% United Arab Emirates Agility Logistics LLC.* - 100.00% United Arab Emirates Agility Abu Dhabi P.J.S.C. * - 49.00% United Arab Emirates Agility Distriparks FZE 100.00% 100.00% United Arab Emirates Agility Logistics Corp.* - 100.00% United Arab Emirates Agility Logistics Corp.* - 100.00% United Arab Emirates Agility Logistics Gorp.* - 100.00% United Arab Emirates Agility Logistics Guard 82.56 Guam Agility Company LLC.* - 100.00% United States of America Agility Logistics Private Limited* - 100.00% Saudi Arabia Agility Logistics Private Limited* - 100.00% India Agility Logistics Private Ltd.* - 100.00% India Agility Logistics GmbH*	Agility GIL for Company's Business Management W.L.L.*	-	100.00%	State of Kuwait
Agility Mayan Holding W.LL 100.00% 100.00% Bahrain Tristar Transport LLC ("Tristar") 65.12% 65.12% United Arab Emirates Agility Logistics LLC.* - 100.00% United Arab Emirates Agility Distriparks FZE 100.00% 100.00% United Arab Emirates Agility International Investment LLC 100.00% 100.00% United Arab Emirates Agility Logistics Corp.* - 100.00% United Arab Emirates Agility Logistics Corp.* - 100.00% United Arab Emirates Agility Logistics Corp.* - 100.00% United States of America Agility Logistics Inc.* - 100.00% United States of America Agility Logistics Private Limited.* - 100.00% Saudi Arabia Agility Logistics Private Limited.* - 100.00% India Agility Logistics Private Ltd.* - 100.00% India Agility Logistics GmbH* - 100.00% India Agility Logistics International B.V* - 100.00% Netherland Agility	Agility GIL for Warehousing and Third Party Inventory Management S.P.C.*	-	100.00%	State of Kuwait
Tristar Transport LLC ("Tristar") 65.12% G5.12% United Arab Emirates Agility Logistics LLC.* - 100.00% United Arab Emirates Agility Distriparks FZE 100.00% 100.00% United Arab Emirates Agility Logistics FZE 100.00% 100.00% United Arab Emirates Agility Logistics Corp.* 100.00% 100.00% United Arab Emirates Agility Logistics Corp.* - 100.00% United States of America Agility Project Logistics Inc.* - 100.00% United States of America Agility Company LLC.* - 100.00% Saudi Arabia Agility Logistics Private Limited* - 100.00% Saudi Arabia Agility Logistics Private Limited* - 100.00% India Agility Logistics Private Ltd.* - 100.00% Germany Agility Logistics Emirted* - 100.00% Germany Agility Logistics International B.V* - 100.00% Singapore Agility Logistics International Logistics Pte Ltd.* - 100.00% Singapore	Agility Infrastructure Holding Co K.S.C.C.	100.00%	100.00%	State of Kuwait
Agility Logistics LLC.* Agility Abu Dhabi P.J.S.C. * Agility Distriparks FZE Agility Distriparks FZE Agility International Investment LLC Agility International Investment LLC Agility Project Logistics Corp.* Agility Project Logistics Inc.* Tristar Terminals Guam Inc Agility Company LLC.* Agility Company LLC.* Agility Logistics Private Limited* Agility E-Services private Ltd. Agility E-Services Private Ltd.* Agility Logistics GnbH* Agility Logistics Cincted* Agility Logistics Inc.* Toucous India Agility Logistics Private Limited* Agility Logistics Private Limited* Agility Logistics GnbH* Agility Logistics International B.V* Agility Logistics International B.V* Agility Logistics International Logistics Pte Ltd.* Agility Logistics Holdings Pte Ltd.* Agility Logistics Limited* Agility Logistics Limited* Agility Logistics Holdings Pte Ltd.* Agility Logistics Limited* Agility Logistics Holdings Pte Ltd.* Agility Dos UK Ltd. Agility Dos UK Ltd. Agility Dos UK Ltd. Agility Dos UK Ltd. Agility Project Logistics Pty Ltd.* Agility Dos Was Guinea	Agility Mayan Holding W.L.L	100.00%	100.00%	Bahrain
Agility Abu Dhabi P.J.S.C.* Agility Distriparks FZE 100.00% 10	Tristar Transport LLC ("Tristar")	65.12%	65.12%	United Arab Emirates
Agility Distriparks FZE Agility International Investment LLC 100.00% 1	Agility Logistics L.L.C.*	-	100.00%	United Arab Emirates
Agility International Investment LLC 100.00% I00.00% United Arab Emirates Agility Logistics Corp.* - 100.00% United States of America Agility Project Logistics Inc.* - 100.00% United States of America Agility Project Logistics Inc.* - 100.00% United States of America Tristar Terminals Guam Inc 82.56% 82.56% Guam Agility Company LLC.* - 100.00% Saudi Arabia Agility Logistics Park Agility Logistics Private Limited* - 100.00% India Agility E-Services private Ltd. 100.00% 100.00% India Agility Logistics Private Ltd * - 100.00% India Agility Logistics GmbH* - 100.00% Germany Agility Logistics Imited* - 100.00% Hong Kong Agility Logistics International B.V* - 100.00% Netherland Agility GIL B.V Agility GIL B.V Agility International Logistics Pte Ltd.* - 100.00% Singapore Agility Logistics Limited* - 100.00% Singapore Agility Dos Brazil logistica Internacional S.A.* - 100.00% Brazil Agility Dos Brazil logistica Internacional S.A.* - 100.00% Australia Agility Project Logistics Pty Ltd.* - 100.00% Papua New Guinea	Agility Abu Dhabi P.J.S.C. *	-	49.00%	United Arab Emirates
Agility Logistics Corp.* - 100.00% United States of America Agility Project Logistics Inc.* - 100.00% United States of America Tristar Terminals Guam Inc 82.56% 82.56% Guam Agility Company LL.C. * - 100.00% Saudi Arabia Agility Logistics Park 100.00% 100.00% Saudi Arabia Agility Logistics Private Limited* - 100.00% India Agility E-Services private Ltd. 100.00% 100.00% India Agility Logistics GmbH* - 100.00% India Agility Logistics Limited* - 100.00% Germany Agility Gll B.V 100.00% - Netherland Agility International Logistics Pte Ltd. * - 100.00% Singapore Agility Logistics Limited* - 100.00% Contract Singapore Agility Do Brazil logistica Internacional S.A.* - 100.00% Brazil Agility Project Logistics Pty Ltd.* - 100.00% Brazil Agility Project Logistics Pty Ltd.* - 100.00% Australia Agility Limited*	Agility Distriparks FZE	100.00%	100.00%	United Arab Emirates
Agility Project Logistics Inc.* Tristar Terminals Guam Inc Agility Company L.L.C. * Agility Logistics Park Agility Logistics Private Limited* Agility E-Services private Ltd. Agility Logistics GmbH* Agility Logistics GmbH* Agility Logistics International B.V* Agility Logistics International Logistics Pte Ltd.* Agility International Logistics Pte Ltd.* Agility Jogistics Limited* Agility Jogistics Limited* Agility Logistics International B.V* Agility Logistics International Logistics Pte Ltd.* Agility Logistics Limited* Agility Logistics Limited* Agility Logistics Limited* Agility Logistics Limited* Agility Jogistics Holdings Pte Ltd.* Agility Logistics Limited* Agility Do Brazil logistics Internacional S.A.* Agility Do Brazil logistics Pty Ltd.* Agility Project Logistics Pty Ltd.* Agility Project Logistics Pty Ltd.* Agility Limited* Agua Non. A	Agility International Investment L.L.C	100.00%	100.00%	United Arab Emirates
Tristar Terminals Guam Inc Agility Company LLC.* - 100.00% Saudi Arabia Agility Logistics Park 100.00% 100.00% Saudi Arabia Agility Logistics Private Limited* - 100.00% 100.00% India Agility E-Services private Ltd. 100.00% 100.00% India Agility Logistics Private Ltd* - 100.00% India Agility Logistics GmbH* - 100.00% Germany Agility Logistics International B.V* - 100.00% Hong Kong Agility Jugistics International B.V* - 100.00% Netherland Agility GIL B.V - 100.00% Singapore Agility International Logistics Pte Ltd.* - 100.00% Singapore Agility Logistics Limited* - 100.00% Singapore Agility Dog SUK Ltd 100.00% Singapore Agility Dog Brazil logistica Internacional S.A.* - 100.00% Singapore Agility Project Logistics Pty Ltd.* - 100.00% Brazil Agility Project Logistics Pty Ltd.* - 100.00% Australia Agility Project Logistics Pty Ltd.* - 100.00% Papua New Guinea	Agility Logistics Corp.*	-	100.00%	United States of America
Agility Company LLC.* Agility Logistics Park Agility Logistics Private Limited* Agility Logistics Private Ltmited* Agility E-Services private Ltd. Agility E-Services Private Ltd. 100.00% 10	Agility Project Logistics Inc.*	-	100.00%	United States of America
Agility Logistics Park Agility Logistics Private Limited* Agility E-Services private Ltd. Agility E-Services Private Ltd. 100.00% 100	Tristar Terminals Guam Inc	82.56%	82.56%	Guam
Agility Logistics Private Limited* Agility E-Services private Ltd. 100.00% 10	Agility Company L.L.C. *	-	100.00%	Saudi Arabia
Agility E-Services private Ltd. GIL Shared Services Private Ltd* - 100.00% India Agility Logistics GmbH* - 100.00% Germany Agility Logistics Limited* - 100.00% Hong Kong Agility Logistics International B.V* - 100.00% Netherland Agility GIL B.V Agility International Logistics Pte Ltd.* - 100.00% Singapore Agility Logistics Holdings Pte Ltd.* - 100.00% Singapore Agility Logistics Limited* - 100.00% United Kingdom Agility DGS UK Ltd. Agility DGS UK Ltd. Agility Project Logistics Pty Ltd.* - 100.00% Brazil Agility Project Logistics Pty Ltd.* - 100.00% Brazil Agility Project Logistics Pty Ltd.* - 100.00% Brazil Agility Project Logistics Pty Ltd.* - 100.00% Papua New Guinea	Agility Logistics Park	100.00%	100.00%	Saudi Arabia
GIL Shared Services Private Ltd * Agility Logistics GmbH* Agility Logistics Limited* Agility Logistics International B.V* Agility Logistics International B.V* Agility International Logistics Pte Ltd.* Agility Logistics Holdings Pte Ltd.* Agility Logistics Limited* Agility Logistics Limited* Agility Do Brazil logistica Internacional S.A.* Agility Project Logistics Pty Ltd.* Agility Project Logistics Pty Ltd.* Agility Project Logistics Pty Ltd.* Agility Do Brazil logistica Internacional S.A.* Agility Do Brazil logistica Pty Ltd.* Agility Do Brazil logistica Internacional S.A.* Agility Do Brazil logistica Pty Ltd.* Agility Do Brazil logistica Pty Ltd.* Agility Do Brazil logistica Pty Ltd.* Agility Project Logistics Pty Ltd.* Agility Limited* Agility Limited* Agility Do Brazil logistica Pty Ltd.* Agility Limited* Agility Do Brazil logistica Pty Ltd.* Agility Limited* Agility Limited* Agility Do Brazil logistica Pty Ltd.* Agility Limited* Agility Logistica Pty Ltd.* Agility Limited* Agility Logistica Pty Ltd.* Agility	Agility Logistics Private Limited*	-	100.00%	India
Agility Logistics GmbH* Agility Logistics Limited* Agility Logistics International B.V* Agility Logistics International B.V* Agility GIL B.V Agility International Logistics Pte Ltd.* Agility Logistics Holdings Pte Ltd.* Agility Logistics Limited* Agility DGS UK Ltd. Agility DGS UK Ltd. Agility Do Brazil logistics Internacional S.A.* Agility Project Logistics Pty Ltd.* Agility Limited* Agility Logistics Pty Ltd.* Agility Do Brazil logistics Internacional S.A.* Agility Do Brazil logistics Pty Ltd.* Agility Project Logistics Pty Ltd.* Agility Do Brazil logistics Pty Ltd.* Agility Do Brazil logistics Pty Ltd.* Agility Project Logistics Pty Ltd.* Agility Do Brazil logistics Pty Ltd.* Agility Limited*	Agility E-Services private Ltd.	100.00%	100.00%	India
Agility Logistics Limited* Agility Logistics International B.V* - 100.00% Netherland Agility GIL B.V 100.00% - Netherland Agility International Logistics Pte Ltd. * Agility Logistics Holdings Pte Ltd.* Agility Logistics Limited* - 100.00% Singapore Agility Logistics Limited* - 100.00% United Kingdom Agility DGS UK Ltd. 100.00% - United Kingdom Agility Do Brazil logistica Internacional S.A.* - 100.00% Brazil Agility Project Logistics Pty Ltd.* - 100.00% Australia Agility Limited* - 100.00% Papua New Guinea	GIL Shared Services Private Ltd *	-	100.00%	India
Agility Logistics International B.V* Agility GIL B.V 100.00% - Netherland Agility International Logistics Pte Ltd. * Agility Logistics Holdings Pte Ltd.* - 100.00% Singapore Agility Logistics Limited* - 100.00% Singapore 100.00% United Kingdom Agility Do Brazil logistica Internacional S.A.* - 100.00% Brazil Agility Project Logistics Pty Ltd.* Agility Limited* - 100.00% Australia Agility Limited* - 100.00% Australia	Agility Logistics GmbH*	-	100.00%	Germany
Agility GIL B.V Agility International Logistics Pte Ltd.* Agility Logistics Holdings Pte Ltd.* Agility Logistics Limited* Agility DGS UK Ltd. Agility Do Brazil logistica Internacional S.A.* Agility Project Logistics Pty Ltd.* Agility Project Logistics Pty Ltd.* Agility Do Brazil logistics Pty Ltd.* Agility Project Logistics Pty Ltd.* Agility Do Brazil logistics Pty Ltd.* Agility Project Logistics Pty Ltd.* Agility Do Brazil logistics Pty Ltd.* Agility Project Logistics Pty Ltd.* Agility Limited* Netherland A Netherland A Netherland A not 100.00% A United Kingdom Australia Agility Project Logistics Pty Ltd.* Agility Limited* Agility Limited*	Agility Logistics Limited*	-	100.00%	Hong Kong
Agility International Logistics Pte Ltd.* Agility Logistics Holdings Pte Ltd.* Agility Logistics Limited* Agility DGS UK Ltd. 100.00% Inited Kingdom 100.00% United Kingdom 100.00% United Kingdom 100.00% Agility Do Brazil logistica Internacional S.A.* Agility Project Logistics Pty Ltd.* Agility Project Logistics Pty Ltd.* Agility Limited* - 100.00% Australia Agility Limited*	Agility Logistics International B.V*	-	100.00%	Netherland
Agility Logistics Holdings Pte Ltd.* Agility Logistics Limited* Agility DGS UK Ltd. Agility Do Brazil logistica Internacional S.A.* Agility Project Logistics Pty Ltd.* Agility Logistics Pty Ltd.* Agility Do Brazil logistica Internacional S.A.* Agility Project Logistics Pty Ltd.* Agility Logistics Pty Ltd.* - 100.00% Australia Agility Logistics Pty Ltd.* Agility Logistics Pty Ltd.* - 100.00% Papua New Guinea	Agility GIL B.V	100.00%	-	Netherland
Agility Logistics Limited* Agility DGS UK Ltd. 100.00% - United Kingdom 100.00% - United Kingdom 100.00% Brazil Agility Project Logistics Pty Ltd.* Agility Project Logistics Pty Ltd.* Agility Limited* - 100.00% Australia Agua New Guinea	Agility International Logistics Pte Ltd. *	-	100.00%	Singapore
Agility DGS UK Ltd. Agility Do Brazil logistica Internacional S.A.* Agility Project Logistics Pty Ltd.* Agility Limited* - 100.00% - United Kingdom Brazil 100.00% Australia Agulity Limited* - 100.00% Papua New Guinea	Agility Logistics Holdings Pte Ltd.*	-	100.00%	Singapore
Agility Do Brazil logistica Internacional S.A.* Agility Project Logistics Pty Ltd.* Agility Limited* - 100.00% Brazil Australia - 100.00% Papua New Guinea	Agility Logistics Limited*	-	100.00%	United Kingdom
Agility Project Logistics Pty Ltd.* - 100.00% Australia Agility Limited* - 100.00% Papua New Guinea	Agility DGS UK Ltd.	100.00%	-	United Kingdom
Agility Limited* - 100.00% Papua New Guinea	Agility Do Brazil logistica Internacional S.A.*	-	100.00%	Brazil
	Agility Project Logistics Pty Ltd.*	-	100.00%	Australia
Agility Logistics (Shanghai) Ltd*	Agility Limited*	-	100.00%	Papua New Guinea
About Explosion (on angular Etd.	Agility Logistics (Shanghai) Ltd.*	-	100.00%	China
Agility Logistics AG* - 100.00% Switzerland	Agility Logistics AG*	-	100.00%	Switzerland
Agility Spain SA * - 100.00% Spain	Agility Spain SA *	-	100.00%	Spain
Agility AB * - 100.00% Sweden	Agility AB *	-	100.00%	Sweden
Agility Company Ltd * - 100.00% Thailand	Agility Company Ltd *	-	100.00%	Thailand

The subsidiaries denoted by (*) were part of the discontinued operations disposed during the year (Note 24).

3 GROUP INFORMATION (continued)

Material partly-owned subsidiary

Tristar is the only subsidiary with non-controlling interests that is material to the Group. Summarised financial information of Tristar is provided below. This information is based on amounts before inter-company eliminations.

	2021 KD 000's	2020 KD 000's
Summarised statement of income:	KD 000 3	ND 000 3
Revenues	160,771	138,153
Profit for the year	12,422	7,951
Allocated to non-controlling interests	4,943	2,438
Summarised statement of financial position:		
Total assets	297,539	284,612
Total liabilities	(170,656)	(165,896)
Total equity	126,883	118,716
Accumulated balances of non-controlling interests	41,662	38,957
Summarised cash flow information:		
Operating	31,531	43,332
Investing	(21,996)	(42,223)
Financing	(11,165)	(5,238)
Net decrease in cash and cash equivalents	(1,630)	(4,129)

4 PROPERTY, PLANT AND EQUIPMENT

	Land, buildings	Tools,		Furniture	
	and	machinery	Vehicles	and office	T-+-/
	improvements KD 000's	and equipment KD 000's	and ships KD 000's	equipment KD 000's	Total KD 000's
Cost:					
As at 1 January 2021	165,080	93,606	172,420	124,854	555,960
Additions	2,311	9,743	11,332	4,822	28,208
Transfer from projects in progress (Note 5)	370	-	13,705	-	14,075
Acquisition of a subsidiary	2,021	586	51	1,304	3,962
Disposal of discontinued operations (Note 24)	(100.470)	(42.004)	(7.000)	(50.504)	(206,398)
Disposals	(100,478)	(42,064) (5,481)	(7,292) (4,374)	(56,564) (6,882)	
Exchange differences	(11,712) (4,646)	(2,099)	(2,067)	(2,977)	(28,449) (11,789)
exchange unierences			(2,007)	(2,877)	(11,768)
As at 31 December 2021	52,946	54,291	183,775	64,557	355,569
Depreciation:					
As at 1 January 2021	(79,381)	(68,237)	(60,396)	(98,278)	(306,292)
Charge for the year	(5,572)	(5,970)	(11,099)	(6,268)	(28,909)
Acquisition of a subsidiary	(921)	(277)	-	(714)	(1,912)
Disposal of discontinued operations (Note					
24)	50,540	31,964	1,625	45,775	129,904
Disposals	7,121	5,324	3,537	6,872	22,854
Exchange differences	2,201	1,323	(313)	2,027	5,238
As at 31 December 2021	(26,012)	(35,873)	(66,646)	(50,586)	(179,117)
Net book value:					
As at 31 December 2021	26,934	18,418	117,129	13,971	176,452
	26,934	18,418	117,129	13,971	176,452
		18,418	117,129	13,971 Furniture	176,452
	26,934 Land, buildings and		117,129 		176,452
	Land, buildings	Tools,		Furniture	176,452 ————
	Land, buildings	Tools,	Vehicles	Furniture and office	<u> </u>
	Land, buildings and improvements	Tools, machinery and equipment	Vehicles and ships	Furniture and office equipment	Total
As at 31 December 2021	Land, buildings and improvements	Tools, machinery and equipment	Vehicles and ships	Furniture and office equipment	Total
As at 31 December 2021 Cost: As at 31 December 2020 Additions	Land, buildings and improvements KD 000's	Tools, machinery and equipment KD 000's	Vehicles and ships KD 000's	Furniture and office equipment KD 000's	Total KD 000's
As at 31 December 2021 Cost: As at 31 December 2020	Land, buildings and improvements KD 000's	Tools, machinery and equipment KD 000's	Vehicles and ships KD 000's	Furniture and office equipment KD 000's	Total KD 000's 503,032
As at 31 December 2021 Cost: As at 31 December 2020 Additions Transfer from projects in progress (Note 5) Disposals	Land, buildings and improvements KD 000's 157,835 3,045	Tools, machinery and equipment KD 000's 92,746 3,429	Vehicles and ships KD 000's 135,708 38,535	Furniture and office equipment KD 000's 116,743 10,592	Total KD 000's 503,032 55,601
As at 31 December 2021 Cost: As at 31 December 2020 Additions Transfer from projects in progress (Note 5)	Land, buildings and improvements KD 000's 157,835 3,045	Tools, machinery and equipment KD 000's 92,746 3,429 284	Vehicles and ships KD 000's 135,708 38,535 7,752	Furniture and office equipment KD 000's 116,743 10,592 932	Total KD 000's 503,032 55,601 11,656
As at 31 December 2021 Cost: As at 31 December 2020 Additions Transfer from projects in progress (Note 5) Disposals	Land, buildings and improvements KD 000's 157,835 3,045 2,688	Tools, machinery and equipment KD 000's 92,746 3,429 284 (3,431)	Vehicles and ships KD 000's 135,708 38,535 7,752 (9,918)	Furniture and office equipment KD 000's 116,743 10,592 932 (4,847)	Total KD 000's 503,032 55,601 11,656 (18,196)
Cost: As at 31 December 2020 Additions Transfer from projects in progress (Note 5) Disposals Exchange differences	Land, buildings and improvements KD 000's 157,835 3,045 2,688	Tools, machinery and equipment KD 000's 92,746 3,429 284 (3,431) 578	Vehicles and ships KD 000's 135,708 38,535 7,752 (9,918) 343	Furniture and office equipment KD 000's 116,743 10,592 932 (4,847) 1,434	Total KD 000's 503,032 55,601 11,656 (18,196) 3,867
Cost: As at 31 December 2020 Additions Transfer from projects in progress (Note 5) Disposals Exchange differences As at 31 December 2020	Land, buildings and improvements KD 000's 157,835 3,045 2,688	Tools, machinery and equipment KD 000's 92,746 3,429 284 (3,431) 578	Vehicles and ships KD 000's 135,708 38,535 7,752 (9,918) 343	Furniture and office equipment KD 000's 116,743 10,592 932 (4,847) 1,434	Total KD 000's 503,032 55,601 11,656 (18,196) 3,867
As at 31 December 2021 Cost: As at 31 December 2020 Additions Transfer from projects in progress (Note 5) Disposals Exchange differences As at 31 December 2020 Depreciation:	Land, buildings and improvements KD 000's 157,835 3,045 2,688 - 1,512	Tools, machinery and equipment KD 000's 92,746 3,429 284 (3,431) 578 93,606	Vehicles and ships KD 000's 135,708 38,535 7,752 (9,918) 343	Furniture and office equipment KD 000's 116,743 10,592 932 (4,847) 1,434	Total KD 000's 503,032 55,601 11,656 (18,196) 3,867
Cost: As at 31 December 2020 Additions Transfer from projects in progress (Note 5) Disposals Exchange differences As at 31 December 2020 Depreciation: As at 1 January 2020 Charge for the year Disposals	Land, buildings and improvements KD 000's 157,835 3,045 2,688 - 1,512 - 165,080 - (71,436) (6,808)	Tools, machinery and equipment KD 000's 92,746 3,429 284 (3,431) 578 93,606	Vehicles and ships KD 000's 135,708 38,535 7,752 (9,918) 343 172,420	Furniture and office equipment KD 000's 116,743 10,592 932 (4,847) 1,434 124,854 (92,730) (7,516) 3,271	7ota/ KD 000's 503,032 55,601 11,656 (18,196) 3,867 555,960 (287,574) (30,583) 14,771
Cost: As at 31 December 2020 Additions Transfer from projects in progress (Note 5) Disposals Exchange differences As at 31 December 2020 Depreciation: As at 1 January 2020 Charge for the year	Land, buildings and improvements KD 000's 157,835 3,045 2,688 - 1,512 - 165,080	Tools, machinery and equipment KD 000's 92,746 3,429 284 (3,431) 578 93,606 (64,031) (6,945)	Vehicles and ships KD 000's 135,708 38,535 7,752 (9,918) 343 172,420	Furniture and office equipment KD 000's 116,743 10,592 932 (4,847) 1,434 124,854 (92,730) (7,516)	Total KD 000's 503,032 55,601 11,656 (18,196) 3,867 555,960
Cost: As at 31 December 2020 Additions Transfer from projects in progress (Note 5) Disposals Exchange differences As at 31 December 2020 Depreciation: As at 1 January 2020 Charge for the year Disposals	Land, buildings and improvements KD 000's 157,835 3,045 2,688 - 1,512 - 165,080 - (71,436) (6,808)	Tools, machinery and equipment KD 000's 92,746 3,429 284 (3,431) 578 93,606 (64,031) (6,945) 3,159	Vehicles and ships KD 000's 135,708 38,535 7,752 (9,918) 343 172,420 (59,377) (9,314) 8,341	Furniture and office equipment KD 000's 116,743 10,592 932 (4,847) 1,434 124,854 (92,730) (7,516) 3,271	7ota/ KD 000's 503,032 55,601 11,656 (18,196) 3,867 555,960 (287,574) (30,583) 14,771
Cost: As at 31 December 2020 Additions Transfer from projects in progress (Note 5) Disposals Exchange differences As at 31 December 2020 Depreciation: As at 1 January 2020 Charge for the year Disposals Exchange differences	Land, buildings and improvements KD 000's 157,835 3,045 2,688 - 1,512 165,080 (71,436) (6,808) - (1,137)	Tools, machinery and equipment KD 000's 92,746 3,429 284 (3,431) 578 93,606 (64,031) (6,945) 3,159 (420)	Vehicles and ships KD 000's 135,708 38,535 7,752 (9,918) 343 172,420 (59,377) (9,314) 8,341 (46)	Furniture and office equipment KD 000's 116,743 10,592 932 (4,847) 1,434 124,854 (92,730) (7,516) 3,271 (1,303)	7ota/ KD 000's 503,032 55,601 11,656 (18,196) 3,867 555,960 (287,574) (30,583) 14,771 (2,906)
Cost: As at 31 December 2020 Additions Transfer from projects in progress (Note 5) Disposals Exchange differences As at 31 December 2020 Depreciation: As at 1 January 2020 Charge for the year Disposals Exchange differences As at 31 December 2020	Land, buildings and improvements KD 000's 157,835 3,045 2,688 - 1,512 165,080 (71,436) (6,808) - (1,137)	Tools, machinery and equipment KD 000's 92,746 3,429 284 (3,431) 578 93,606 (64,031) (6,945) 3,159 (420)	Vehicles and ships KD 000's 135,708 38,535 7,752 (9,918) 343 172,420 (59,377) (9,314) 8,341 (46)	Furniture and office equipment KD 000's 116,743 10,592 932 (4,847) 1,434 124,854 (92,730) (7,516) 3,271 (1,303)	7ota/ KD 000's 503,032 55,601 11,656 (18,196) 3,867 555,960 (287,574) (30,583) 14,771 (2,906)

5 PROJECTS IN PROGRESS

Projects in progress comprise the cost of assets acquired and under construction that are not available for use at the reporting date. These assets, once completed, will be used for the Group's operations.

	2021	2020
	KD 000's	KD 000's
As at 1 January	40,766	56,313
Additions	14,806	6,122
Transfer to property, plant and equipment (Note 4)	(14,075)	(11,656)
Transfer to investment properties (Note 7)	(9,827)	(7,124)
Disposal of discontinued operations (Note 24)	(2,575)	-
Impairment	-	(3,141)
Exchange differences	(460)	252
As at 31 December	28,635	40,766

6 LEASES

Set out below, are the carrying amounts of the Group's right-of-use assets, lease liabilities and the movements during the year:

Right-of-use assets

	Land, buildings and improvements KD 000's	Tools, machinery and equipment KD 000's	Vehicles and ships KD 000's	Furniture and office equipment KD 000's	Total KD 000's	Lease liabilities KD 000's
At 1 January 2021	123,546	3,701	57,768	440	185,455	180,798
Additions	20,702	2,115	4,159	5	26,981	26,981
Depreciation	(23,680)	(1,085)	(6,845)	(129)	(31,739)	-
Finance cost	-	-	-	-	-	7,534
Disposal of discontinued operations (Note 24)	(75,098)	(4,469)	(2,116)	(305)	(81,988)	(81,402)
Lease payments	-	-	-	-	-	(37,154)
Rent concession*	-	-	-	-	-	(1,262)
Others (including exchange differences)	(2,683)	(253)	(549)	(11)	(3,496)	(4,363)
At 31 December 2021	42,787	9	52,417	-	95,213	91,132
Current portion						14,529
Non-current portion						76,603
						91,132

6 LEASES (continued)

		Right-c	of-use assets			
	Land, buildings and improvements	Tools, machinery and equipment	vehicles and	Furniture and office equipment	Total	Lease liabilities
	KD 000's	KD 000's	KD 000's	KD 000's	KD 000's	KD 000's
At 1 January 2020	113,372	4,901	63,932	742	182,947	164,419
Additions	47,625	156	3,018	-	50,799	50,799
Depreciation	(12,797)	-	-	-	(12,797)	-
Finance cost	(29,628)	(1,487)	(9,339)	(223)	(40,677)	-
Disposal of discontinued operations (Note 24)	-	-	-	-	-	8,667
Lease payments	-	-	-	-	-	(47,341)
Rent concession*	-	-	-	-	-	(239)
Others (including exchange differences)	4,974	131	157	(79)	5,183	4,493
At 31 December 2020	123,546	3,701	57,768	440	185,455	180,798
Current portion				 :		38,660
Non-current portion						142,138
					•	180,798

* Rent concession

Rent concession represents concessions received by the Group from its lessors as a result of COVID-19 pandemic. The Group has early adopted and applied the practical expedient effective from 1 May 2021 to all rent concessions that meet the conditions for it. As a result, the Group has elected not to assess whether a COVID-19 related rent concession from a lessor is a lease modification and has accounted the rent concessions as negative variable lease payment. During the year ended 31 December 2021, the Group recognised KD 1,262 (2020: KD 239 thousand) in consolidated statement of income.

The lease liabilities reported in the consolidated statement of financial position includes liabilities amounting to KD 3,828 thousand (2020: KD 3,671 thousand) related to service concession arrangements recognised as intangible assets and liabilities amounting to KD 8,712 thousand (2020: Nil) recognised as investment properties

Set out below, are the amounts recognised in the consolidated statement of income related to leases:

	2021	2020
	KD 000's	KD 000's
Continuing operations:		
Depreciation expense of right-of-use assets	(13,891)	(15,063)
Finance cost on lease liabilities	(5,729)	(5,460)
Expense relating to short-term leases and low-value assets (included in		
administrative expenses)	(1,601)	(2,370)
Expense relating to short-term leases (included in cost of revenues)	(842)	(1,154)
Rent concession	1,262	239
	(20,801)	(23,808)
Discontinued operations:	(21,393)	(31,716)
	(42,194)	(55,524)

For the year ended 31 December 2021, the Group reported total cash outflows for leases of KD 37,154 thousand (2020: KD 47,341 thousand). Additionally, the Group reported non-cash additions to right-of-use assets and lease liabilities of KD 26,981 thousand (2020: KD 50,799 thousand) during the year.

7 INVESTMENT PROPERTIES

	2021	2020
	KD 000's	KD 000's
As at 1 January	393,744	371,190
Additions	20,536	15,741
Transfer from projects in progress (Note 5)	9,827	7,124
Transfer from right-of-use assets (Note 6)	-	12,797
Revaluation surplus from transfer of land	-	261
Change in fair value	12,004	(13,403)
Exchange differences	(1,122)	34
As at 31 December	434,989	393,744

The Group has classified certain properties amounting to KD 284,138 thousand (2020: KD 276,893 thousand) held under operating leases as investment properties. These investment properties are located in Kuwait.

The fair values of investment properties as at 31 December 2021 and 31 December 2020 were determined by independent valuers who have appropriate qualifications and recent experience in the valuation of properties in the relevant locations. The fair values were determined based on a combination of market and income approaches as appropriate. In estimating the fair values of the properties, the highest and the best use of the properties is their current use. There has been no change to the valuation techniques during the year. The fair value of investment properties is measured under the Level 3 fair value hierarchy.

The significant assumption used in the determination of fair value was the market price (per sqm).

Under market approach, fair value is estimated based on comparable transactions. The market approach is based upon the principle of substitution under which a potential buyer will not pay more for the property than it will cost to buy a comparable substitute property. The unit of comparison applied by the Group is the price per square metre ('sqm').

A 5% increase or decrease in the estimated market price (per sqm) will increase or reduce the value of the investment properties by KD 21,749 thousand (2020: KD 19,687 thousand).

Investment properties includes properties with carrying value of KD 77,500 thousand (2020: KD 77,200 thousand) which are leased from the PAI. The contracts under which these properties were leased have expired as of the reporting date. The Parent Company is in the process of negotiating the renewal of these contracts with PAI and (after consulting the external counsel) is of the opinion that the lease contracts with PAI will be renewed in accordance with the Industry law and its executive regulations.

8 INTANGIBLE ASSETS

	BOT projects and concessions KD 000's	Customer lists KD 000's	Brand KD 000's	Total KD 000's
Cost:				
As at 1 January 2021	48,894	7,271	4,721	60,886
Additions	763	- (7.071)	- (4.701)	763
Disposal of discontinued operations (Note 24)		(7,271)	(4,721)	(11,992)
As at 31 December 2021	49,657	-		49,657
Amortisation:				
As at 1 January 2021	(33,673)	(7,271)	-	(40,944)
Charge for the year	(4,801)	-	-	(4,801)
Disposal of discontinued operations (Note 24)	-	7,271	-	7,271
As at 31 December 2021	(38,474)	-	-	(38,474)
Net book value:				
As at 31 December 2021	11,183	-	-	11,183
Cont	BOT projects and concessions KD 000's	Customer lists KD 000's	Brand KD 000's	Total KD 000's
Cost: As at 1 January 2020	48,351	7,271	4,721	60,343
Additions	543	-	-	543
As at 31 December 2020	48,894	7,271	4,721	60,886
Amortisation:				
As at 1 January 2020	(28,135)	(7,156)	-	(35,291)
Charge for the year	(5,538)	(115)	-	(5,653)
As at 31 December 2020	(33,673)	(7,271)	-	(40,944)
Net book value:				
As at 31 December 2020	15,221 —————	-	4,721	19,942

Certain intangible assets were acquired through business combinations in previous years. BOT projects represent costs incurred on the construction of the car park and commercial complex of Kuwait International Airport and Sheikh Saa'd Terminal. Concessions represents fee incurred for providing Ground handling services in Cote d' Ivoire and Uganda.

9 GOODWILL

	2021 KD 000's	2020 KD 000's
Cost:	KD 000 S	<i>KD 000 S</i>
As at 1 January	283,649	281,225
Additions	4,744	-
Disposal of discontinued operations (Note 24)	(220,150)	-
Exchange differences	(5,101)	2,424
As at 31 December	63,142	283,649
Impairment:		
As at 1 January and 31 December	(27,218)	(27,218)
Net carrying value	35,924	256,431

The goodwill acquired through business combinations has been allocated to the cash generating units as follows:

	Carrying amo	unt of goodwill
Cash generating units:	2021 KD 000's	2020 KD 000's
Global Integrated Logistics Infrastructure	- 35,924	225,251 31,180
Total	35,924	256,431

The recoverable amounts of the cash generating units have been determined based on a value in use calculation using cash flow projections based on financial budgets approved by the management for 2021 and assuming an average annual growth rate of 6.70% to 7.70% (2020: 1.9% to 14.9%) for the four year period thereafter, which is in the range of the current short term growth rates for sectors in which the cash generating units operate. The pre-tax discount rate applied to cash flow projections is in the range of 11.80% to 12.40% (2020: 10% to 13%) and cash flows beyond the 5 year period are extrapolated using a growth rate of 3% (2020: 3%). As a result of the exercise, the management has concluded that no impairment provision is considered necessary in the consolidated statement of income.

Key assumptions used in value in use calculations

The calculation of value in use is sensitive to the following assumptions:

- Revenue;
- ▶ Earnings Before Interest, Tax, Depreciation and Amortisation ("EBITDA");
- Discount rates; and
- ▶ Growth rate used to extrapolate cash flows beyond the 5 year period.

Sensitivity to changes in assumptions

With regard to the assessment of value in use of the cash generating units, the management believes that no reasonably possible change in any of the above key assumptions would cause the carrying value of the unit to materially exceed its recoverable amount.

10 INVESTMENT IN ASSOCIATES AND JOINT VENTURES

The movement in carrying value of investment in associates and joint ventures during the year is as follows:

	2021	2020
	KD 000's	KD 000's
As at 1 January	103,419	101,352
Additions to investment in associates	398	4,375
Share of results	4,453	675
Share of other comprehensive income (loss)	955	(836)
Disposal of discontinued operations (Note 24)	(913)	-
Dividend received	(2,213)	(2,170)
Foreign currency translation adjustments	(179)	23
As at 31 December	105,920	103,419

10 INVESTMENT IN ASSOCIATES AND JOINT VENTURES (continued)

The Group determines that Gulf Warehousing Company Q.S.C. ("GWC") and National Real Estate Company K.P.S.C. ("NREC") as the material associates of the Group and the following table provides summarised financial information of the Group's investment in associates and joint ventures:

Other associates of the Group amount to KD 9,594 thousand (31 December 2019: 5,254 thousand).

KD 54,090 thousand (2019: KD 57,783 thousand) and NREC, which is listed on Kuwait Stock Exchange is KD 23,757 thousand (2019: KD 24,934 thousand). As at 31 December 2020, the fair market value of the Group's interest in GWC, which is listed on the Qatar Stock Exchange, is

11 FINANCIAL ASSETS AT FAIR VALUE THROUGH PROFIT OR LOSS

2021 KD 000's	2020 KD 000's
109,293	110,078
10,112	34,405
4,539	607
21	21
1,289	2,297
125,254	147,408
	KD 000's 109,293 10,112 4,539 21 1,289

During the year ended 31 December 2011, the Group (through its wholly owned subsidiary, a Venture Capital Organisation) jointly with France Telecom acquired 44% equity interest in Korek Telecom L.L.C. ("Korek Telecom"), a limited liability company incorporated in Iraq, via a joint company owned 54% by the Group and 46% by France Telecom. As a result, the Group owns 23.7% indirect interest in Korek Telecom.

The investment in Korek Telecom has been classified as an investment in an associate as the Group exercises significant influence over financial and operating policies of Korek Telecom. As this associate is held as part of Venture Capital Organization's investment portfolio, it is carried in the consolidated statement of financial position at fair value. This treatment is permitted by IAS 28 "Investment in Associates and Joint Ventures" which allows investments held by Venture Capital Organisations to be accounted for at fair value through profit and loss in accordance with IFRS 9, with changes in fair value recognised in the consolidated statement of income in the period of change.

As at 31 December 2021, interest bearing loan provided by the Group to Korek Telecom amounted to KD 35,169 thousand (2020: KD 35,464 thousand) (Note 28).

Korek Litigation

In February 2017, the Group filed a request for arbitration against the Republic of Iraq pursuant to Article 36 of the Convention on the Settlement of Investment Disputes between States and Nationals of Other States ("ICSID"), and Article 10 of the Agreement between the Government of the State of Kuwait and the Government of the Republic of Iraq for Reciprocal Promotion and Protection of Investments (the "2015 BIT"). The arbitral claim arises from a series of actions and inactions of the Iraqi government, including its regulatory agency Communications & Media Commission ("CMC") relating to an alleged decision by the CMC to annul the previous written consent granted in connection with the Group's investment in Korek Telecom, as well as the CMC's order to transfer the shares acquired by the Group back to the original Iraqi shareholders (which was implemented in March 2019). Without limitation, the Group's claims relate to Iraq's failure to treat the Group's investment of over USD 380 million fairly and equitably, its failure to accord the Group with due process, as well as the indirect expropriation of that investment, each in breach of the 2015 BIT. On 24 February 2017, the Group's request for arbitration was formally registered with ICSID. The arbitration tribunal was formally constituted on 20 December 2017 and an initial procedural hearing was held on 31 January 2018.

The Group's memorial was submitted on 30 April 2018. On 6 August 2018, Iraq submitted objections to jurisdiction and requested that they be determined as a preliminary matter before the case proceeds further on the merits. The tribunal bifurcated the proceedings on 31 October 2018 and the Group submitted its counter-memorial on jurisdiction on 10 January 2019. The reply of the respondents was submitted on 25 February 2019 and the Group's rejoinder was submitted on 21 March 2019. The hearings were held on 24 and 25 April 2019. On 9 July 2019, the tribunal issued its decision on jurisdiction in which it found that it had jurisdiction over certain (but not all) of the Group's claims. The case will now go forward on the merits of the claims over which the tribunal has jurisdiction. The Respondent's counter-memorial was submitted on 13 March 2020. The Group's Reply to Respondent's Counter-Memorial was submitted on 17 July 2020. The hearings on the merits were held in October 2020, and post-hearing submissions were submitted in November 2020.

On 22 February 2021, the tribunal issued its ruling, dismissing all of the Group's claims and awarding costs of approximately USD 5 million in favor of the respondent. On 28 May 2021, the Group filed an application to annul the award with ICSID which was formally registered on 4 June 2021. On 22 September 2021, ICSID constituted a committee to adjudicate the Group's application to annul the award. The committee convened on 22 November, 2021 and issued a procedural timetable for the proceedings on 24 November 2021. In accordance with the procedural timetable, the Group submitted its Memorial on 22 December 2021. Iraq's Counter-Memorial is due on 22 April 2022.

11 FINANCIAL ASSETS AT FAIR VALUE THROUGH PROFIT OR LOSS (continued)

Korek Litigation (continued)

As the tribunal refused to address the merits of the regulatory decision itself as issued by the CMC expropriating the Group's investment in Korek, claiming lack of jurisdiction, the Group is also in the process of preparing a fresh claim against the Republic of Iraq.

As the dispute remains pending without legal resolution and in the absence of clarity, the financial impact of this case cannot be assessed.

In conjunction with the foregoing claims related to Korek Telecom, Iraq Telecom Limited ("IT Ltd.") (in which the Group holds an indirect 54% stake) commenced the following proceedings:

► Shareholders Agreement Arbitration

On 4 June 2018, IT Ltd. commenced ICC arbitration proceedings against Korek International (Management) Ltd ("CS Ltd") and Mr. Sirwan Saber Mustafa. The dispute is in relation to various contractual breaches by the respondents under a shareholders' agreement relating to the Parent Company's investment in Korek Telecom. The amount in dispute is to be determined during the course of the proceedings.

The request for arbitration was submitted on 4 June 2018, and the respondents' reply was submitted on 10 September 2018. IT Ltd. filed an amended request for arbitration on 15 January 2019 and the tribunal was constituted on 29 March 2019. IT Ltd's Statement of Claim was submitted on 28 August 2019 and CS Ltd's Statement of Defense was submitted on 22 January 2020. On 10 July 2020, IT Ltd. discontinued the proceedings on a without prejudice basis.

New proceedings were commenced with similar claims were nonetheless filed by IT Ltd., both for itself and on behalf of International Holdings Ltd ("IH"). and Korek Telecom, against CS Ltd. and Mr. Sirwan Saber Mustafa. On 25 August 2020, IT Ltd. filed its second amended (and current) request for arbitration for itself and in the name and on behalf of International Holdings Ltd. The tribunal has been constituted, and IT Ltd.'s application to pursue derivative claims on behalf of International Holdings Ltd. and Korek Telecom was submitted in December 2020.

The tribunal held a preliminary hearing in February 2021 to adjudicate IT Ltd.'s application to bring derivative claims on behalf of International Holdings Ltd (including whether the tribunal has jurisdiction over such an application). By order dated 16 March 2021, the Tribunal granted IT Ltd. permission to file most of the derivative claims at issue. On April 23, 2021, IT Ltd. submitted its Statement of Claim on the merits. The parties will now make a series of sequential submissions on the merits, and engage in disclosure, with the hearing on the merits scheduled for late March/early April 2022.

▶ IBL Subordination Agreement Arbitration: Arbitration proceedings against IBL Bank SAL, Korek Telecom and International Holdings Ltd.

The dispute is in relation to alleged fraud orchestrated by certain Korek Telecom stakeholders with the knowledge and cooperation of IBL Bank in connection with a subordination agreement relating to a USD 150 million loan extended by IBL Bank to Korek Telecom. The amount in dispute is to be determined during the course of the proceedings. The request for arbitration was submitted on 26 June 2018, and the respondents' reply and counter-claim was submitted on 8 October 2018. The counterclaim seeks damages for losses (still unquantified) allegedly suffered by the respondents in relation to their reputation and good standing. IBL's answer and counterclaim was submitted on 8 November 2018. Korek's and IH's answer was submitted on 14 December 2018. The tribunal was constituted on 15 May 2019. IT Ltd.'s Statement of Claim was submitted on 22 November 2019, and respondents' Statements of Defense were submitted on 21 February 2020. IT Ltd.'s Reply was filed on 22 July 2020. IBL's Rejoinder and Reply to Defence to Counterclaim and IH/Korek's Rejoinder were filed on 23 October 2020. The hearings were convened in February 2021.

On September 24, 2021, the Tribunal issued its award granting in full IT Ltd.'s claim to render as null and void the subordination agreement relating to the USD 150 million loan extended by IBL Bank to Korek Telecom. The Tribunal agreed with IT Ltd. that all of the respondents, including IBL Bank, had engaged in a deliberate and intentional deception of IT Ltd. The counterclaims of the respondents were rejected in their entirety. In addition to the avoidance of the subordination agreement, IT Ltd. was awarded legal costs in the amount of US 3 million.

As a result of this award, on 12 November 2021, IT Ltd. filed a Request for Arbitration against Korek Telecom, in order to enforce its debt claim of more than USD 285 million (plus default interest) bringing the total claim to USD 828 million, against IH, as debtor, and Korek Telecom, as guarantor. Korek Telecom filed its reply on 24 January 2022. An arbitral tribunal is now in the process of being constituted.

11 FINANCIAL ASSETS AT FAIR VALUE THROUGH PROFIT OR LOSS (continued)

Korek Litigation (continued)

▶ IBL Subordination Agreement Arbitration: Arbitration proceedings against IBL Bank SAL, Korek Telecom and International Holdings Ltd. (continued)

Separately as well, IT Ltd. filed a Request for Arbitration against IBL Bank on January 7, 2022, seeking damages for the fraud that was adjudicated in the previous arbitration. IBL Bank's Reply is due on 7 April 2022.

▶ DIFC Director Claims

On 12 March 2018 IT Ltd. commenced proceedings in the courts of the Dubai International Financial Centre (DIFC) against certain directors of International Holdings Limited (the holding company of Korek in which IT Ltd. holds a 44% interest). The defendant directors are Abdulhameed Aqrawi, Nozad Jundi and Raymond Zina Rahmeh. The claim alleges breach of the defendants' duties as directors of International Holdings. IT Ltd. is in the process of effecting service of the claims in Lebanon and Iraq.

In February 2021, IT Ltd. became aware that one of the defendants, Abdulhameed Aqrawi, had died. IT Ltd., therefore, decided to discontinue claims against Mssrs. Aqrawi and Junde and to concentrate its claims on Mr. Rahmeh.

A separate proceeding against Mr. Rahmeh was filed in respect of his personal instances of self-dealing. Mr. Rahmeh was validly served with the claim in CFI-019-2018 in Lebanon on 6 February 2020 and a certificate of service was issued by the DIFC Court on 13 February 2020.

Permission for IT to bring the derivative claim for and on behalf of IH against Mr. Rahmeh was granted by the DIFC Court on 11 May 2020, subject to the condition that IT is to file a schedule of breach, loss and causation (which has been done). Efforts were made to serve Mr. Rahmeh with the Schedule of Particulars and other recent documents via diplomatic service, but ultimately failed. Per the orders of the Court, the Schedule of Particulars must be served before further steps are taken in the proceedings. IT Ltd therefore applied for and was granted on 17 Jun 2021 permission to serve Mr. Rahmeh with the Schedule of Particulars and other documents by alternative means (e.g. email and courier to various affiliates of Mr. Rahmeh). Service by the alternative methods was effected, and, subsequently, on December 16, 2021, a judgment against Mr. Rahmeh was issued in the amount of USD 71.3 million plus costs and interest. On 27 December 2021, the DIFC court granted permission for the judgement to be served on Mr. Rahmeh by way of alternate service. This is now underway, following which IT can seek enforcement of the judgement sum plus costs.

Separately, on 5 September 2017, Modern Global Company for General Trading of Equipment, Supplier for Construction and Real Estate WLL (a wholly owned subsidiary of the Parent Company) commenced arbitration proceedings against Korek Telecom in relation to Korek's alleged failure to pay servicing fees due to Modern Global under a services agreement. On 20 March 2019, Modern Global was awarded its full claim, interest and legal costs, amounting to approximately USD 4.5 million. The Group is currently in the process of enforcing the award against Korek Telecom. As part of the enforcement process, Modern Global sought leave to make alternative service on Korek. A hearing before the DIFC Court regarding the grant of alternative service was convened on 9 February 2021. The DIFC Court issued its judgment on 9 May 2021 pursuant to which Modern Global was wholly successful on the appeal. Consequently, Modern Global is now taking active steps to enforce the USD 5 million award against Korek in the UAE and Iraq.

As a result of the ongoing litigation relating to Korek, the Group's management was unable to determine the fair value of this investment and the recoverability of interest bearing loan as at 31 December 2021 and 31 December 2020. Accordingly the investment is carried at its fair value as at 31 December 2013 of USD 359 million equivalent to KD 109,293 thousand (2020: KD 110,078 thousand).

AS AT 31 DECEMBER 2021		
12 FINANCIAL ASSETS AT FAIR VALUE THROUGH OTHER COMPREHENSIVE INCOME		
	2021	2020
	KD 000's	KD 000's
Quoted equity securities - outside Kuwait	1,370,796	-
Unquoted equity securities:		
- In Kuwait	2,798	2,821
- Outside Kuwait	24,265	10,925
	1,397,859	13,746
13 INVENTORIES		
	2021	2020
	KD 000's	KD 000's
Goods for resale	19,604	24,185
Provision for obsolete and slow-moving inventories	(840)	(795)
	18,764	23,390
Inventories mainly include items held in stock for delivery to logistics clients as part of log	gistics supply contr	acts.
14 TRADE RECEIVABLES		
	2021	2020
	KD 000's	KD 000's
Gross trade receivables	159,623	436,915
Allowance for expected credit losses	(68,529)	(71,359)
	91,094	365,556
Movement in the allowance for expected credit losses of trade receivables is as follows:		
	2021	2020
	KD 000's	KD 000's
As at 1 January	71,359	65,865
Expected credit losses for the year Disposal of discontinued operations (Note 24)	9,305 (6,500)	5,777
Amounts written-off	(5,926)	(451)
Others (including exchange differences)	291	168

68,529

71,359

As at 31 December

15 OTHER CURRENT ASSETS

15 OTHER CORRENT ASSETS		
	2021	2020
	KD 000's	KD 000's
Prepaid expenses	19,092	35,525
Advances to suppliers	14,753	22,172
Claims in dispute [Note 27 (b)]	10,092	10,092
Deposits	2,689	7,611
Sundry receivables	2,593	8,323
Accrued income	3,089	6,420
Jobs in progress	3,233	3,350
Other claims receivable	1,716	2,193
Staff receivables	1,132	1,483
Other	7,436	5,279
	65,825	102,448
16 BANK BALANCES, CASH AND DEPOSITS		
	2021	2020
	KD 000's	KD 000's
Cash at banks and on hand	71,097	139,191
Short term deposits	2,939	29,705
Cash and cash equivalents	74,036	168,896
Deposits with original maturities exceeding 3 months	25,087	1,145
Deposits with original maturities exceeding 3 months		
	99,123	170,041

Short term deposits are placed for varying periods, depending on the immediate cash requirements of the Group and earn interest at the respective short term deposit rates.

17 SHARE CAPITAL, RESERVES AND DIVIDEND

a. Share capital

	Number of	shares	Amoun	t
	2021	2020	2021	2020
			KD 000's	KD 000's
Authorized, issued and fully paid up shares of 100 fils each	2,230,107,155	2,027,370,142	223,011	202,737

b. Share premium

The share premium is not available for distribution.

c. Statutory reserve

In accordance with the Companies' Law, as amended, and the Parent Company's Memorandum of Incorporation and Articles of Association, as amended, a minimum of 10% of the profit for the year before tax and board of directors' remuneration shall be transferred to the statutory reserve. The annual general assembly of the Parent Company may resolve to discontinue such transfer when the reserve exceeds 50% of the issued share capital. The reserve may only be used to offset losses or enable the payment of a dividend up to 5% of paid-up share capital in years when profit is not sufficient for the payment of such dividend due to absence of distributable reserves. Any amounts deducted from the reserve shall be refunded when profits become available in the following years, unless such reserve exceeds 50% of the issued share capital.

d. Treasury Shares

	2021	2020
Number of treasury shares	125,220,262	113,830,690
Percentage of issued shares	5.61%	5.61%
Market value in KD 000's	118,333	76,950

e. Dividend

The shareholders at the Annual General Meeting ("AGM") held on 5 May 2021 approved the consolidated financial statements for the year ended 31 December 2020 and the distribution of cash dividends of 10 fils per share (31 December 2019: 5 fils per share) and bonus shares of 10% (31 December 2019: 15%) in respect of the year ended 31 December 2020, with the distribution date declared as of 3 June 2021.

On 24 March 2022, the Board of Directors of the Parent Company recommended distribution of cash dividend of 20 fils per share (2020: 10 fils per share) and bonus shares of 20% (2020: 10%) for the year ended 31 December 2021. This proposal is subject to the approval by the shareholders' at the Annual General Assembly of the Parent Company.

17 SHARE CAPITAL, RESERVES AND DIVIDEND (continued)

f. Other comprehensive income

The disaggregation of changes in other comprehensive income by each type of reserve in equity is shown below:

	Foreign currency translation reserve KD 000's	Hedging reserve KD 000's	Investment revaluation reserve KD 000's	Other reserves KD 000's	Non- controlling interests KD 000's	Total KD 000's
2021:						
Foreign currency translation Adjustments	(74,812)	-	-	-	(898)	(75,710)
Exchange differences on disposal of discontinued operations (Note 24)	28,053	-	-	-	-	28,053
Share of other comprehensive income of associates and joint ventures	-	955	-	-	-	955
Gain on hedge of net investments (Note 19)	-	1,466	-	-	-	1,466
Gain on cash flow hedges	-	7,877	-	-	-	7,877
Changes in fair value of equity instruments at fair value through other comprehensive income	-	-	(54,882)	-	-	(54,882)
Re-measurement gain on defined benefit plans related to discontinued operations	-	-	-	2,517	-	2,517
	(46,759)	10,298	(54,882)	2,517	(898)	(89,724)
	Foreign currency translation reserve KD 000's	Hedging reserve KD 000's	Investment revaluation reserve KD 000's	Other reserves KD 000's	Non- controlling interests KD 000's	Total KD 000's
2020:						
Foreign currency translation adjustments	1,821	-	-	-	188	2,009
Share of other comprehensive loss of associates and joint ventures	-	(836)	-	-	-	(836)
Changes in fair value of equity instruments at fair value through other comprehensive income	-	-	4,883	-	-	4,883
Loss on hedge of net investments (Note 19)	-	(643)	_	_	_	(643)
Loss on cash flow hedges	-	(1,850)	-	-	-	(1,850)
Re-measurement gain on defined benefit plans related to discontinued operations	_	_	-	5,152	-	5,152
Revaluation surplus from transfer of land	-	-	-	261	-	261
	 	(3,329)	4,883	261 5,413	 188	261 ————————————————————————————————————

18 PROVISION FOR EMPLOYEES' END OF SERVICE BENEFITS

The following table summarise the movement in the provision for employees' end of service benefits recognised in the consolidated statement of financial position:

	2021	2020
	KD 000's	KD 000's
As at 1 January	44,155	50,351
Provided during the year	9,853	9,131
Paid during the year	(11,839)	(12,281)
Disposal of discontinued operations (Note 24)	(19,318)	-
Others (including exchange differences)	(373)	(3,046)
As at 31 December	22,478	44,155

19 INTEREST BEARING LOANS

	2021	2020
	KD 000's	KD 000's
Committed multicurrency revolving loan facility obtained from a Group of banks - Maturing in 2024 and 2026	147,382	170,590
Committed multicurrency revolving loan facility obtained from a foreign bank -	15 101	11 500
Maturing in 2024 and 2026	15,131	11,596
Term Loans obtained from foreign banks and is repayable in quarterly instalments.	66,499	61,478
Term facility obtained from a local bank repayable in March 2023	33,635	35,115
Committed Revolving loan facility from local banks repayable in February 2026	49,934	27,465
Murabaha facility obtained from a local banks repayable in April 2026	91,658	21,000
Committed facility from foreign banks maturing in August 2022.	-	9,720
Uncommitted facilities from local bank	6,552	-
Other loans	12,751	18,418
	423,542	355,382

Committed facility

A committed borrowing facility is one in which the lender is legally obliged to provide the funds subject to the Group complying with the terms of the loan facility agreement. A commitment fee is usually charged to the Group on any undrawn part of the facility.

Uncommitted facility

An uncommitted borrowing facility is one in which the lender is not legally obliged to provide the funds and the facility is therefore repayable on demand.

Floating interest rate loans amounting to KD 363,368 thousand (2020: KD 306,443 thousand) carry margin ranging from 0.8 % to 2.1% per annum (2020: 0.8 % to 4.9% per annum) over the benchmark rates.

The following table shows the current and non-current portions (analysed by currency) of the Group's loan obligations:

	Current portion	Non-current portion	Total
	KD 000's	KD 000's	KD 000's
USD	13,118	354,726	367,844
KWD	1,489	51,281	52,770
AED	-	2,243	2,243
SGD	617	68	685
Others	2,535	481	3,016
At 31 December 2021	15,224	408,318	423,542
At 31 December 2020	24,446	330,936	355,382

Included in interest bearing loans are loans amounting to KD 70,014 thousand (2020: KD 75,974 thousand) which are held by subsidiaries in the Group. Trade receivables and certain other assets of the respective subsidiaries are pledged as collateral against these loans.

Hedge of net investments in foreign operations

Included in interest bearing loans at 31 December 2021 are loans denominated in USD 972,000 thousand (2020: USD 649,000 thousand) (hedging instrument), which have been designated as a hedge of the net investments in the overseas subsidiaries (with functional currency USD) and are being used to hedge the Group's exposure to foreign exchange risk on these investments.

19 INTEREST BEARING LOANS (continued)

Hedge of net investments in foreign operations (continued)

Gains or losses on the retranslation of interest bearings loans are transferred to other comprehensive income to offset any gains or losses on translation of the net investments in these subsidiaries. During the year, foreign exchange gain arising on translation of the hedging instrument amounting to KD 1,466 thousand (2020: loss amounting to KD 643 thousand) was taken to other comprehensive income (hedging reserve).

20 OTHER NON-CURRENT LIABILITIES

	2021	2020
	KD 000's	KD 000's
Amounts due to related parties	4,314	6,415
Other liabilities		
Other Habilities	532	5,639
	4,846	12,054
21 TRADE AND OTHER PAYABLES		
	2021	2020
	KD 000's	KD 000's
Trade payables	59,847	261,484
Accrued expenses	123,904	104,776
Accrued employee related expenses	29,090	59,934
NLST payable	19,052	14,686
Taxation on overseas subsidiaries	2,842	5,530
Zakat payable	4,918	3,918
KFAS payable	1,249	1,366
Amounts due to related parties	233	656
Directors' remuneration	350	140
Other liabilities	42,221	24,077
	283,706	476,567

The entire trade payables are of short-term nature, non-interest bearing and normally settled on 30 to 60 days terms. The carrying amount of the liabilities largely corresponds to their fair values.

Karla 22 GENERAL AND ADMINISTRATIVE EXPENSES

	2021	2020
	KD 000's	KD 000's
Salaries	63,494	58,921
Employee benefits	15,432	15,184
Professional fees	38,745	21,191
Repairs and maintenance	11,353	9,440
Facilities management	8,205	4,281
Facilities management	3,383	3,611
Other expenses	14,432	8,153
	155,044	120,781

23 TAXATION

	2021	2020
	KD 000's	KD 000's
NLST	2,099	1,087
Contribution to KFAS	725	391
Zakat	839	159
Taxation on overseas subsidiaries	3,014	1,194
	6,677	2,831

Deferred tax arising on overseas locations is not material to the consolidated financial statements.

24 DISCONTINUED OPERATIONS

On 27 April 2021, the board of directors of the Parent Company approved a sale transaction whereby the Parent Company will sell 100% of its equity interest in its operating segment "Global Integrated Logistics (GIL)" to DSV A/S ("DSV"). On 23 May 2021, the shareholders of the Parent Company approved the sale transaction in an extra-ordinary general meeting.

On 16 August 2021 the Parent Company sold its entire equity interest in GIL to DSV with effect from 31 August 2021 for a total consideration of KD 1,474,059 thousand resulting in a gain after tax of KD 897,435 thousand. The sale consideration was received in the form of allotment of 19,304,348 shares in DSV, which has been classified as financial assets at fair value through other comprehensive income.

The results of discontinued operations included in the consolidated statement of income of the group are as follows:

	2021	2020
	KD 000's	KD 000's
		(Restated)*
Revenues	41,577	86,759
Expenses	41,577	86,759
Profit before taxation	69,947	22,533
Taxation	(13,373)	(9,130)
Profit after taxation	56,574	13,403
Gain on sale of discontinued operations after income tax	897,435	-
PROFIT AFTER TAX FOR THE YEAR FROM DISCOINTINUED OPERATIONS	954,009	13,403

24 DISCONTINUED OPERATIONS (continued)

The carrying amounts of assets and liabilities as at the date of disposal i.e. 31 August 2021 and gain on disposal are as follows:

ACCETC	KD 000's
ASSETS Property, plant and equipment	76,494
Projects in progress	2,575
Right-of-use assets	81,988
Intangible assets	4,721
Goodwill	220,150
Investment in associates and joint ventures	913
Other non-current assets	3,388
Inventories	1,651
Trade receivables	341,393
Other current assets	36,310
Bank balances and cash	84,868
bally balances and cash	
Total assets (A)	854,451
HARMITIES	KD 000's
LIABILITIES Provision for ampleyees' and of service benefits	10 219
Provision for employees' end of service benefits	19,318
Interest bearing loans	7,688
Lease liabilities Other liabilities	81,402
	6,831
Trade and other payables	293,252
Total liabilities (B)	408,491
Consideration received	
Fair value of financial instruments at fair value through other compressive income	1,474,059
Total consideration (C)	1,474,059
Carrying amount of net assets sold (D)	
Net assets (A-B)	445,960
Non-controlling interests	(10,536)
	435,424
Transaction adjustments and related costs (E) *	(106,436)
Gain on sale before income tax and reclassification of foreign currency translation reserve (C-D-E)	932,199
	(00.050)
Reclassification of foreign currency translation reserve	(28,053)
Gain on sale before income tax	904,146
Income tax expense on gain	(6,711)
Gain on sale after income tax	897,435

 $^{^*\,} Transaction\, costs\, primarily\, include\, professional\, fees,\, staff\, incentives\, and\, regulatory\, related\, costs.$

24 DISCONTINUED OPERATIONS (continued)

Bank balances and cash disposed off Transaction adjustments and related costs paid		(84,868) (53,800)
Cash outflow on disposal of subsidiary		(138,668)
The net cash flows (used in) generated relation to the discontinued operations are, as	s follows:	
Net cash flows (used) from:	2021 KD 000's	2020 KD 000's
- Operating - Investing - Financing	32,484 (4,652) (32,474)	77,377 (11,017) (33,172)
Net cash (outflow)/inflow	(4,642)	33,188

25 BASIC AND DILUTED EARNINGS PER SHARE

Basic and diluted earnings per share amounts are calculated by dividing profit for the year attributable to equity holders of the Parent Company by the weighted average number of shares outstanding during the year as follows:

	2021 KD 000's	2020 KD 000's (Restated)*
Profit from continuing operations the year attributable to equity holders of the Parent Company	24,236	29,337
Profit from discontinued operations the year attributable to equity holders of the Parent Company	953,189	12,240
	977,425	41,577
	Shares	Shares
Weighted average number of paid up shares Weighted average number of treasury shares	2,230,107,155 (125,220,262)	2,230,107,155 (125,220,262)
Weighted average number of outstanding shares	2,104,886,893	2,104,886,893
Basic and diluted earnings per share - attributable to equity holders of the Parent Company (fils):		
Continuing operations	11.51	13.94
Discontinued operations	452.85	5.82
Basic and diluted earnings per share attributable to equity holders of the Parent Company (fils):	464.36	19.76

^{*} Basic and diluted earnings per share for the comparative period presented have been restated to reflect the adjustment of bonus shares following the bonus issue relating to year ended 31 December 2020 (Note 17).

As there are no dilutive instruments outstanding, basic and diluted earnings per share are identical.

26 DERIVATIVE FINANCIAL INSTRUMENTS

Derivatives are financial instruments that derive their value with reference to the underlying interest rate, foreign exchange rate or other indices. Notional principal amounts merely represent amounts to which a rate or price is applied to determine the amounts of cash flows to be exchanged and do not represent the potential gain or loss associated with the market or credit risk of such instruments. The Group deals in the following derivative instruments to manage the interest rate risk and foreign exchange positions.

Derivatives held for trading

Derivatives used for hedging purpose but which do not meet the qualifying criteria for hedge accounting are classified as 'derivatives held for trading'.

Forward foreign exchange contracts

Forward foreign exchange contracts are agreements to buy or sell currencies at a specified rate and at a future date to manage the foreign currency positions.

Interest rate swaps

Interest rate swaps are contractual agreements between two counter-parties to exchange interest payments on a defined principal amount for a fixed period of time in order to manage the interest rate risk on the interest bearing assets and liabilities.

The table below shows the fair values of derivative financial instruments, recorded as assets or liabilities, together with their notional amounts analysed by the terms of maturity. The notional amount, recorded gross, is the amount of a derivative's underlying amount and is the basis upon which changes in the value of derivatives are measured. The notional amounts indicate the volume of transactions outstanding at the year end and are indicative of neither the market risk nor the credit risk.

					amounts by ter o maturity	rm
	Positive	Negative	Notional	Within		
	fair value	fair value	amount	one year	1 - 5 years	> 5 years
	KD 000's	KD 000's	KD 000's	KD 000's	KD 000's	KD 000's
2021						
Derivatives held for trading:						
Forward foreign exchange						
contracts	-	(84)	7,453	7,453	-	-
Derivatives held as cash						
flow hedge:						
Interest rate swap	5,932	-	200,654	-	79,601	121,053
	5,932	(84)	208,107	7,453	79,601	121,053
					amounts by teri o maturity	m
	Positive fa	ir Negative fa	ir Negative fair	Notional	Within	
	valu	re valu	e value	amount	one year	1 - 5 years
	KD 000	's KD 000	s KD 000's	KD 000's	KD 000's	KD 000's
2020						
Derivatives held for trading:						
Forward foreign exchange						
contracts		11	- 24,158	24,158	-	-
Derivatives held as cash flow hed	lge:					
Interest rate swap		- (2,01) 205,767	-	83,698	122,069
		11 (2,01) 229,925	24,158	83,698	122,069

27 CONTINGENT LIABILITIES AND CAPITAL COMMITMENTS

	2021 KD 000's	2020 KD 000's
Letters of guarantee	144,599	155,576
Operating lease commitments	3,379	3,579
Capital commitments (Note below)*	31,850	32,221
	179,828	191,376

Included in letters of guarantee are bank guarantees of KD 30,651 thousand (2020: KD 30,651 thousand), provided by a bank on behalf of the subsidiary; Global Clearing House Systems K.S.C. (Closed), to the General Administration of Customs in the State of Kuwait. These guarantees are issued by the bank on a non-recourse basis to the Group.

* The Group (Parent Company along with its subsidiary UPAC) and a related party are part of an arrangement to construct and develop a commercial mall in UAE ("Project"). The Group currently has an equity interest of 19.87% (2019: 19.87%) and has also extended interest bearing loan facilities to the Project (Note 27). Commitments undertaken by the Group towards further investments in the Project amount to KD 15,662 thousand as on 31 December 2020 (2019: KD 37,224 thousand). In addition to the above, the Parent Company has also provided corporate guarantees for the Project amounting to KD 38,704 thousand (2019: KD 69,297 thousand) and an undertaking for the completion of the mall within an agreed timeframe.

Legal claims

(a) PCO Contract

From 2004 through 2008, the Parent Company performed a PCO Contract, which was a cost-plus-fixed-fee contract with the Coalition Provisional Authority ("CPA") for logistics services supporting reconstruction in Iraq, including warehousing, convoys and security.

On 23 April 2011, the Parent Company submitted a Certified Claim for approximately USD 47 million that the US Government owes the Parent Company in connection with the PCO Contract. The Contracting Officer denied the Parent Company's Certified Claim on 15 December 2011, and the Parent Company appealed the denial to the Armed Services Board of Contract Appeals ("ASBCA"). Separately, the US Government had claimed that the Parent Company owed USD 80 million in connection with the PCO Contract and sought repayment of the same. The Parent Company appealed the US Government's demand for repayment to the ASBCA and the appeals were consolidated.

On 26 August 2013, the US Government moved to dismiss the ASBCA appeals for lack of jurisdiction. The ASBCA granted the US Government's motion to dismiss on 9 December 2014. The Parent Company appealed to the U.S. Court of Appeals for the Federal Circuit on 8 April 2015. On 16 April 2018, a panel of the Federal Circuit affirmed the ASBCA's decision dismissing the Parent Company's appeals for lack of jurisdiction.

Following the Federal Circuit decision, on 21 September 2018, the Parent Company filed an amended complaint in a pending matter involving the PCO Contract in the Court of Federal Claims ("COFC"), seeking, among other things, a return of USD 17 million previously offset by the US Government (described further below), as well as a declaratory judgment that the US Government may not withhold amounts legally owed by the US Government to the Parent Company based on the Parent Company's purported debt under the PCO Contract. This matter was consolidated with the DDKS matter as detailed below.

As referenced above, the US Government offset USD 17 million from another contract held by the Parent Company (the DDKS contract), in connection with its purported claim related to the PCO contract (the "DDKS offset"). On 3 July 2017, the Parent Company submitted a Certified Claim under the DDKS contract, seeking payment of the DDKS offset plus interest. In a letter, on 1 September 2017, the Contracting Officer notified the Parent Company that she was holding its Certified Claim in abeyance. Following the Federal Circuit decision discussed above, the Parent Company filed a complaint seeking the return of the DDKS offset plus interest (the "DDKS Matter").

27 CONTINGENT LIABILITIES AND CAPITAL COMMITMENTS (continued)

Legal claims (continued)

(a) PCO Contract (continued)

On 21 September 2018, the Parent Company filed an amended complaint in the DDKS Matter. On 3 December 2018, the Parent Company filed a Motion for Judgment on the Pleadings, as well as a motion to consolidate the DDKS matter with the still-pending COFC matter described above. On 6 December 2018, the court granted the Parent Company's motion to consolidate. On 17 December 2018, the US Government filed a Motion to Dismiss in the DDKS matter. On 28 December 2018, the Parent Company filed its reply to the US Government's motion. The reply of the US Government was filed on 14 February 2019 and a hearing was held on 28 February 2019. On 9 May 2019, the Court of Federal Claims issued an opinion granting judgment for the US Government in the amended PCO complaint and dismissed the DDKS Matter for lack of jurisdiction. The Parent Company appealed both decisions to the Federal Circuit on 14 May 2019, which the court then consolidated. The briefing of the appeal was completed on 16 September 2019 and the oral argument was heard on 5 February 2020.

On 12 August 2020, the Federal Circuit issued an opinion remanding the PCO complaint to the Court of Federal Claims for an evaluation of the merits of the US Government's offset determination as well as a determination of whether proper procedures were followed as required by law.

On 31 August 2020, Agility sought panel rehearing on a minor, technical point, which the panel denied. On 18 September 2020, the US Government filed a motion seeking an extension of time to file a combined petition for panel rehearing and rehearing en banc until 12 November 2020. The Court granted that motion on 21 September 2020.

The US Government ultimately did not file a petition for panel rehearing or rehearing by 12 November 2020, and the following week, on 19 November 2020, the Federal Circuit issued the mandate remanding the matter to the Court of Federal Claims.

Once the matter was remanded to the Court of Federal Claims, the case was reassigned to a new judge who set a status conference for 17 December 2020. Prior to the status conference, counsel for the US Government reached out to counsel for the Parent Company to discuss a potential settlement in light of the remand from the Federal Circuit. Based on the conversation, the parties entered a joint status report requesting that the court stay the matter while the parties explore the possibility of a settlement. On 14 December 2020, the court granted the parties' request and ordered the matter be stayed until 17 May 2021. For the same reason, the parties filed a stipulation to continue the stay on May 17, 2021. The court granted the parties' request, and, pursuant to various extensions granted by the Court, the matter will remain stayed until May 17, 2022. During the stay, settlement discussions have continued and the parties are now in the process of exchanging drafts of a proposed agreement. The parties will continue to negotiate final terms after which counsel for the US Government will seek the requisite approvals, a process that will take some time to complete

Additionally, on September 14, 2016, the Group filed a PCO related lawsuit under the administrative procedure Act in the U.S District court for the district of Columbia ("DDC"). This matter remains stayed as per the Court's May 14, 2021 Minute Order, which stayed the matter pending resolution of the related proceedings before the court of Federal Claims.

Despite inherent uncertainty surrounding these cases, no provision is recorded by the management in the consolidated financial statements. The Parent Company (after consulting the external legal counsel) is not able to comment on the likely outcome of the cases.

(b) Guarantee encashment

A resolution was issued by the General Administration of Customs for Kuwait ("GAC") to cash a portion, amounting to KD 10,092 thousand of the bank guarantee submitted by Global Clearing House Systems K.S.C. (Closed) ("GCS"), a subsidiary of the Parent Company, in favour of GAC in relation to performance of a contract. Pursuant to this resolution, GAC called the above guarantee during the year ended 31 December 2007.

GCS appealed the above resolution at the Court of First Instance and the latter issued its judgment in favour of GCS and ordered GAC to pay an amount of KD 58,927 thousand as compensation against the non-performance of its obligations under the contract, and KD 9,138 thousand towards refunding of the guarantee encashed earlier, together with an interest of 7% per annum on these amounts to be calculated from the date the judgment becomes final.

27 CONTINGENT LIABILITIES AND CAPITAL COMMITMENTS (continued)

Legal claims (continued)

(b) Guarantee encashment (continued)

GCS appealed the judgment before the Court of Appeal requesting an increase in compensation. GAC also filed an appeal No. 1955 / 2014 Administrative 4 before the Court of Appeal. On 13 September 2015, the Court of Appeal pronounced its judgement affirming the decision of the Court of First Instance. Both GCS and GAC appealed against this ruling before the Kuwait Court of Cassation in appeals No. 148, 1487 for the year 2015. On 15 March 2017, the Court of Cassation resolved to defer the appeal to the experts. On 7 May 2018, the experts committee issued a report affirming the Company's right for the claimed compensation. The case was heard before the Court of Cassation on 3 October 2018. On 23 January 2019, GCS filed its defence and the court adjourned the hearing until 13 February 2019 for the submission of comments by the Customs. During this hearing, the Customs' representative requested and was granted an extension until 6 March 2019. The case was reserved for the judgment on 1 May 2019 which was then postponed until 26 Jun 2019. Furthermore, the pronouncement of the judgment was extended until the hearing scheduled on 25 September 2019 during which, the court of cassation resolved to transfer the case to the Experts' Department and the case is being examined with the Experts' Department. The Experts' Department submitted its report related to the case and the court decided to reserve the case for the judgement on 20 April 2022.

GCS also filed a claim against GAC and requested, under one of its demands, the Court of Appeal to prohibit GAC from encashing the remaining bank guarantees offered by GCS. The Court of Appeal issued its judgment in favour of GCS in blocking the encashment of the bank guarantees in the possession of GAC. GAC filed an appeal against this decision of the Court of Appeal and the Court of Cassation dismissed the appeal.

In addition to the above, there are other legal disputes between GCS and GAC. Both the parties have filed various claims and counter claims that are currently pending in the courts. The Group's in-house counsel believes that these matters will not have a material adverse effect on the Group's consolidated financial statements.

In addition to the above, the Group is involved in various incidental claims and legal proceedings. The legal counsel of the Group believes that these matters will not have a material adverse effect on the consolidated financial statements.

28 RELATED PARTY TRANSACTIONS

Related parties represent major shareholders, directors and key management personnel of the Group, and entities which they control or over which they exert significant influence. Pricing policies and terms of these transactions are approved by the Group's management.

Transactions and balances with related parties are as follows:

	Major shareholders	Other related parties	Total
2021	KD 000's	KD 000's	KD 000's
Consolidated statement of income			
Revenues	-	1,602	1,602
General and administrative expenses	(128)	(99)	(227)
Share of results of associates and joint ventures	(1,541)	5,994	4,453
Finance costs	-	(44)	(44)
Consolidated statement of financial position			
Investment in associates and joint ventures (Note 10)	27,000	78,920	105,920
Financial assets at fair value through profit or loss (Note 11)	-	109,293	109,293
Amounts due from related parties	237	1,189	1,426
Loans to related parties	-	155,692	155,692
Loan to an associate	-	35,169	35,169
Amounts due to related parties	233	4,314	4,547

28 RELATED PARTY TRANSACTIONS (continued)

	Major shareholdersOther	related parties	Total	
2019	KD 000's	KD 000's	KD 000's	
Consolidated statement of income				
Revenues	70	2,513	2,583	
General and administrative expenses	(131)	(98)	(229)	
Share of results of associates and joint ventures	(1,377)	2,052	675	
Interest income	-	1,365	1,365	
Finance costs	-	(60)	(60)	
Consolidated statement of financial position				
Investment in associates and joint ventures (Note 10)	28,407	75,012	103,419	
Financial assets at fair value through profit or loss (Note 11)	-	110,078	110,078	
Amounts due from related parties	218	2,491	2,709	
Loan to a related party	-	138,954	138,954	
Loan to an associate	-	35,464	35,464	
Amounts due to related parties	635	6,436	7,071	

Loans to related parties include KD 152,478 thousand (2020: KD 136,234 thousand) provided to a joint venture and represents amounts advanced by a subsidiary of the Group towards the construction and development of a Commercial Mall in UAE ("Project"). This amount bears compounded annual interest rates and can be converted to equity in the project on completion of construction subject to the project achieving certain operational targets.

Compensation of key management personnel

The remuneration of board of directors and other members of key management (executives) during the year were as follows:

	2020	2019
	KD 000's	KD 000's
Short-term benefits (Key management)	2,031	4,062
Accrual for committees services (Board of directors)	1,050	350
Accrual for remuneration to board of directors	350	140
	3,431	4,552

Short term benefits include discretionary bonus amounting to KD 1,419 thousand (2020: KD 2,417 thousand) awarded to key management personnel.

Transaction costs on disposal of discontinued operations include an amount of KD 36,400 thousand paid to key management personnel.

29 OPERATING SEGMENT INFORMATION

The management monitors the operating results of its business units separately for the purpose of making decisions about resource allocation and performance assessment. Segment performance is evaluated based on operating profit or loss and is measured consistently with operating profit or loss in the consolidated statement of income.

For management reporting purposes, the Group is organised into business units based on their products and services and has two reportable operating segments as follows:

► Logistics and Related Services;

The Logistics and Related Services segment provides a comprehensive logistics offering to its clients, including freight forwarding, transportation, contract logistics, project logistics and fairs and events logistics.

► Infrastructure

The Infrastructure segment provides other services which include real-estate, airplane ground handling and cleaning services, cargo and lounge management, customs operations and management, remote site services, customs consulting, fuel logistics and waste recycling.

Year ended 31 December 2021	Logistics and related services KD 000's	Infrastructure KD 000's	Infrastructure KD 000's	Adjustments and eliminations KD 000's	Total KD 000's
Revenues	KD 000 S	KD 000 S	KD 000 S	<i>ND 000 S</i>	KD 000 S
Continuing operations:					
External customers	-	486,154	-	486,154	486,154
Inter-segment	-	5,382	(5,382)	-	-
	-	491,536	(5,382)	486,154	486,154
Discontinued operations:					
External customers	1,050,085	-	-	-	1,050,085
Total revenues	1,050,085	491,536	(5,382)	486,154	1,536,239
Results					
Profit before interest, taxation, depreciation, amortisation and Directors' remuneration (EBITDA)					
Continuing operations	-	136,429	(27,474)	108,955	108,955
Discontinued operations	1,003,438	-	-	-	1,003,438
	1,003,438	136,429	(27,474)	108,955	1,112,393
Depreciation					(60,648)
Amortisation					(4,801)
Profit before interest, taxation and					
Directors' remuneration (EBIT)					1,046,944
Interest income					430
Finance costs					(23,678)
Profit before taxation and Directors'					
remuneration					1,023,696
Taxation and Directors' remuneration					(27,111)
Profit for the year					996,585

29 OPERATING SEGMENT INFORMATION (continued)

Year ended 31 December 2021	Logistic related sei KD		Infra	structure KD 000's	-	tments and iminations KD 000's	Total KD 000's
Total assets		-		2,572,272		333,037	2,905,309
Total liabilities				1,000,773		(154,555)	846,218
Other disclosures: Goodwill (Note 9) Intangible assets (Note 8) Capital expenditure Change in fair value of investment	(4	- - 1,526) -		35,924 11,183 (50,065) 12,004	_	- - (180) -	35,924 11,183 (54,771) 12,004
Year ended 31 December 2020 Revenues	Logistics and related services KD 000's		<i>tructure</i> (D 000's	Adjustme eliminati KD 00	and ons	Sub total KD 000's	<i>Total</i> KD 000's
Continuing operations: External customers Inter-segment	-		398,077 8,132	(8,1	- 32) 	398,077	398,077
			406,209	(8,1	32)	398,077	398,077
Discontinued operations: External customers	1,222,624		-		-	-	1,222,624
Total revenues	1,222,624		406,209	(8,1	32)	398,077	1,620,701
Results Profit before interest, taxation, depreciation, amortisation and Directors' remuneration (EBITDA) Depreciation Amortisation	66,102		101,918 - 101,918	(5,6		96,252	96,252 66,102 96,252
Depreciation Amortisation Profit before interest, taxation and Directors'							(71,260) (5,653)
remuneration (EBIT) Interest income Finance costs							85,441 2,086 (23,531)
Profit before taxation and Directors' remuneration Taxation and Directors' remuneration							63,996 (12,101)
Profit for the year							51,895

29 OPERATING SEGMENT INFORMATION (continued)

Year ended 31 December 2020	Logistics and related services KD 000's	Infrastructure KD 000's	Adjustments and eliminations KD 000's	Total KD 000's
Total assets	833,575	1,418,358	20,181	2,272,114
Total liabilities	436,808	1,096,591	(452,466)	1,080,933
Other disclosures:				
Goodwill (Note 9)	225,251	31,180	-	256,431
Intangible assets (Note 8)	3,879	16,063	-	19,942
Capital expenditure	(9,877)	(64,219)	(73)	(74,169)
Change in fair value of investment				
properties	-	(13,403)	-	(13,403)

Inter-segment transactions and balances are eliminated upon consolidation and reflected in the "adjustments and eliminations" column. The Group's financing (including finance costs and finance income) and income taxes are managed on a Group basis and are not allocated to operating segments.

Capital expenditure consists of additions to property, plant and equipment, projects in progress and investment properties.

Disaggregated revenue information

The following presents the disaggregation of the Group's revenue from contracts with customers:

	Fre	eight forwarding and project			
31 December 2021	Logistics revenue forw KD 000's		Rental revenues KD 000's	Other services KD 000's	Total KD 000's
Timing of revenue recognition Continuing operations: Services performed at a					
point in time Services performed over	131,147	-	-	239,485	370,632
time	48,404		67,118		115,522
	179,551		67,118	239,485	486,154
Discontinued operations: Services performed at a					
point in time Services performed over	6,507	-	-	3,759	10,266
time	47,522 ————	990,584	1,713		1,039,819
	54,029	990,584	1,713	3,759	1,050,085
Total revenue from contracts with customers	233,580	990,584	68,831	243,244	1,536,239

29 OPERATING SEGMENT INFORMATION (continued)

Disaggregated revenue information (continued)

Geographical markets

		Freight forwarding and project			
31 December 2021	Logistics revenue KD 000's	forwarding revenues KD 000's	Rental revenues KD 000's	Other services KD 000's	Total KD 000's
Continuing operations:					
Middle East	105,854	-	65,765	160,312	331,931
Europe	23,734	-	-	353	24,087
Asia	5,349	-	516	1,254	7,119
America	9,126	-	-	-	9,126
Africa	35,488		837	77,566	113,891
	179,551	-	67,118	239,485	486,154
Continuing operations:					
Middle East	40,111	60,554	1,713	2,622	105,000
Europe	-	379,786	-	-	379,786
Asia	13,435	334,419	-	1,137	348,991
America	-	208,218	-	-	208,218
Africa	483	7,607			8,090
	54,029	990,584	1,713	3,759	1,050,085
Total revenue from					
contracts with customers	233,580	990,584	68,831	243,244	1,536,239
		Freight forwarding and project			
31 December 2020	Logistics revenue	forwarding revenues	Rental revenues	Other services	Total
	KD 000's	KD 000's	KD 000's	KD 000's	KD 000's
Timing of revenue recognition					
Continuing operations:					
Services performed at a	110.150			170.047	000 100
point in time Services performed over	118,152	-	-	178,347	296,499
time	36,455	-	65,123	-	101,578
	154,607	-	65,123	178,347	398,077
Discontinued operations:					
Services performed at a					
point in time	6,867	46,197	-	5,781	58,845
Services performed over	F 4 71 4	1100 470	2.507		1 100 770
time	54,714	1,106,478	2,587 		1,163,779
Total revenue from contracts with customers	61,581	1,152,675	2,587	5,781	1,222,624
Contracts with custoffiers					
Total revenue from					
contracts with customers	216,188	1,152,675	67,710	184,128	1,620,701

29 OPERATING SEGMENT INFORMATION (continued)

Disaggregated revenue information (continued)

Geographical markets (continued)

	Fre	eight forwarding and project			
31 December 2020	Logistics revenue forwa	arding revenues	Rental revenues	Other services	Total
	KD 000's	KD 000's	KD 000's	KD 000's	KD 000's
Continuing operations:					
Middle East	107,131	-	64,173	113,181	284,485
Europe	19,331	-	-	45	19,376
Asia	1,892	-	517	3,755	6,164
America	6,230	-	-	-	6,230
Africa	20,023	-	433	61,366	81,822
	154,607	-	65,123	178,347	398,077
Continuing operations:					
Middle East	48,593	111,402	2,579	4,335	166,909
Europe	-	411,654	-	2	411,656
Asia	11,838	388,260	-	1,444	401,542
America	-	227,251	-	-	227,251
Africa	1,150	14,108	8	-	15,266
	61,581	1,152,675	2,587	5,781	1,222,624
Total revenue from					
contracts with customers	216,188	1,152,675	67,710	184,128	1,620,701

The revenue information above is based on the location of the subsidiaries.

Other geographic information

The following presents information regarding the Group's non-current assets based on its geographical segments:

Non-current assets	2021 KD 000's	2020 KD 000's
Middle east	901,031	937,795
Asia	28,587	222,602
Europe	2,981	73,447
America	1,155	38,734
Africa	67,716	55,748
Unallocated	-	17,780
	1,001,470	1,346,106

Non-current assets for this purpose consists of property, plant and equipment, projects in progress, right-of-use assets, investment properties, intangible assets, goodwill, other non-current assets, loan to related parties and loan to associate.

30 FINANCIAL RISK MANAGEMENT OBJECTIVES AND POLICIES

The Group has exposure to risks from its use of financial instruments and these risks are managed through a process of ongoing identification, measurement and monitoring, subject to risk limits and other controls. This process of risk management is critical to the Group's continuing profitability. The Group's principal financial liabilities, other than derivatives, comprise interest bearing loans, trade and other payables. The main purpose of these financial liabilities is to raise finance for the Group's operations. The Group also has dividend payables. The Group's financial assets comprise trade and other receivables, and cash and short-term deposits.

30 FINANCIAL RISK MANAGEMENT OBJECTIVES AND POLICIES (continued)

The Group also holds financial assets at fair value through profit or loss, financial assets at fair value through other comprehensive income, loan to an associate and related parties and enters into derivative transactions.

The Group's senior management reviews and agrees policies for managing risks and provides assurance to the Board of Directors of the Parent Company that the Group's financial risk-taking activities are governed by appropriate policies and procedures and that financial risks are identified, measured and managed in accordance with Group policies and Group risk appetite. All derivative activities for risk management purposes are carried out by specialist teams that have the appropriate skills, experience and supervision. It is the Group's policy that no trading in derivatives for speculative purposes shall be undertaken.

The major risks to which the Group is exposed in conducting its business and operations, and the means and organisational structure it employs in seeking to manage them strategically in building shareholder value are outlined below.

Risk mitigation

As part of its overall risk management, the Group uses as considered appropriate, derivatives and other instruments to manage exposures resulting from changes in interest rates, foreign currencies, equity risks, credit risks, and exposures arising from forecast transactions.

Excessive risk concentration

Concentrations arise when a number of counterparties are engaged in similar business activities, or activities in the same geographic region, or have similar economic features that would cause their ability to meet contractual obligations to be similarly affected by changes in economic, political or other conditions. Concentrations indicate the relative sensitivity of the Group's performance to developments affecting a particular industry or geographical location.

In order to avoid excessive concentrations and the risk arising there from, the Group monitors them on an ongoing basis. Identified concentrations of credit risks are controlled and managed accordingly. There are no significant concentrations of credit risk identified.

The main risks arising from the Group's financial instruments are credit risk, liquidity risk and market risk with the latter subdivided into interest rate risk, foreign currency risk and equity price risk.

Credit risk

Credit risk is the risk that counterparty will not meet its obligations under a financial instrument or customer contract, leading to a financial loss. The Group is exposed to credit risk from its operating activities (primarily for trade receivables and other receivables) and from its financing activities, including deposits with banks and financial institutions, foreign exchange transactions and other financial instruments. The Group is also exposed to credit risk on its loan to an associate and loans to related parties.

Gross maximum exposure to credit risk

The table below shows the gross maximum exposure to credit risk across financial assets before credit risk mitigation:

	2021	2020
	KD 000's	KD 000's
Bank balances	99,123	170,041
Trade receivables	91,094	365,556
Loan to an associate *	35,169	35,464
Loans to related parties	155,692	138,954
Other assets (excluding advances to suppliers and prepaid expenses)	31,980	44,751
	413,058	754,766

^{*} The Group management is unable to determine the recoverability of the loan to an associate.

30 FINANCIAL RISK MANAGEMENT OBJECTIVES AND POLICIES (continued)

Credit risk (continued)

Trade receivables

The Group's exposure to credit risk is influenced mainly by the individual characteristics of each customer. The demographics of the Group's customer base, including the default risk of the industry and country, in which customers operate, has less of an influence on credit risk.

Customer credit risk is managed by each business unit subject to the Group's established policy, procedures and control relating to customer credit risk management. Outstanding customer receivables are regularly monitored and any services/ shipments to major customers are generally covered by security deposits, letters of credit or other forms of credit insurance obtained from reputable banks and other financial institutions.

The Group performs an impairment analysis at each reporting date using a provision matrix to measure expected credit losses. The provision rates are based on days past due for groupings of various customer segments with similar loss patterns (i.e., by geographical region, product type, customer type and rating, and coverage by letters of credit or other forms of credit insurance). The calculation reflects the probability-weighted outcome, the time value of money and reasonable and supportable information that is available at the reporting date about past events, current conditions and forecasts of future economic conditions. The maximum exposure to credit risk at the reporting date is the carrying value of each class of financial assets disclosed in Note 14.

The table below provides information about the credit risk exposure on the Group's trade receivables using a provision matrix:

_			Tra	ade receivables	3		
31 December 2021			L	Days past due			
		1 to 30	31 to 60	61 to 90	91 to 120	> 120	
	Current	days	days	days	days	days	Total
	KD 000's	KD 000's	KD 000's	KD 000's	KD 000's	KD 000's	KD 000's
Estimated total gross carrying amount at default	19,973	19,422	5,847	8,998	17,078	88,305	159,623
Estimated credit loss							68,529
Expected credit loss rate							42.93%
			Tra	ade receivables			
31 December 2020				Days past due			
	Current	1 to 30 days		61 to 90 days 9	1 to 120 days	> 120 days	Total
	KD 000's	KD 000's	KD 000's	KD 000's	KD 000's	KD 000's	KD 000's
Estimated total gross carrying amount at							
default	250,901	38,087	17,629	14,411	16,690	99,197	436,915
Estimated credit loss							71,359
Expected credit loss rate							16.33%

Cash and cash equivalents

Credit risk from balances with banks and financial institutions is managed by Group's treasury in accordance with the Group's policy. Investments of surplus funds are made only with approved counterparties to minimise the concentration of risks and therefore mitigate financial loss through potential counterparty failure. The Group's maximum exposure to credit risk for the components of the consolidated statement of financial position at 31 December 2021 and 31 December 2020 is the carrying amounts at the reporting date.

30 FINANCIAL RISK MANAGEMENT OBJECTIVES AND POLICIES (continued)

Cash and cash equivalents (continued)

The Group limits its exposure to credit risk by only placing funds with counterparties with appropriate credit ratings. Given these credit ratings, management does not expect any counterparty to fail to meet its obligations.

Liquidity risk

Liquidity risk is the risk that the Group will be unable to meet its liabilities when they fall due. To limit this risk, management has arranged diversified funding sources, manages assets with liquidity in mind, and monitors liquidity on a periodic basis.

The table below summarises the maturity profile of the Group's financial liabilities based on contractual undiscounted repayment obligations:

Financial liabilities 2021	Less than 1 month KD 000's	1 to 3 months KD 000's	3 to 12 months KD 000's	More than 1 year KD 000's	Total KD 000's
Interest bearing loans	1,003	5,812	20,445	430,887	458,147
Lease liabilities	247	7,230	9,276	125,407	142,160
Trade and other payables	23,681	47,362	212,663	-	283,706
Dividends payable	-	-	7,974	_	7,974
Other non-current liabilities	-	-	-	4,846	4,846
Total financial liabilities	24,931	60,404	250,358	561,140	896,833
Financial liabilities	Less than 1 month	1 to 3 months	3 to 12 months	More than 1 year KD 000's	Total
2019	KD 000's	KD 000's	KD 000's	KD 000 S	KD 000's
Interest bearing loans	3,008	6,017	27,072	390,174	426,271
Lease liabilities	3,163	9,517	25,645	191,589	229,914
Trade and other payables	39,714	79,428	357,425	-	476,567
Dividends payable	-	-	8,306	-	8,306
Other non-current liabilities	-	-	-	12,054	12,054
Total financial liabilities	45,885	94,962	418,448	593,817	1,153,112

Market risk

Market risk is the risk that the fair value of future cash flows of a financial instrument will fluctuate because of changes in market prices. Market risk comprise three types of risk: interest rate risk, currency risk, and other price risks, such as equity risk. Financial instruments affected by market risk include bank balances and trade receivables in foreign currencies, deposits, financial assets at fair value, loan to an associate and related party, interest bearing loans, trade payables in foreign currencies and derivative financial instruments. The sensitivity analyses in the following sections relate to the position as at 31 December 2021 and 31 December 2020.

The Group manages market risk on the basis of pre-determined asset allocations across various asset categories, diversification of assets in terms of geographical distribution and industry concentration, a continuous appraisal of market conditions and trends and management's estimate of long and short term changes in fair value.

30 FINANCIAL RISK MANAGEMENT OBJECTIVES AND POLICIES (continued)

Interest rate risk

Interest rate risk is the risk that the fair value or future cash flows of a financial instrument will fluctuate because of changes in market interest rates. The Group's exposure to the risk of changes in market interest rates relates primarily to the Group's debt obligations with floating interest rates.

The Group manages its interest rate risk by having a balanced portfolio of fixed and variable rate loans and borrowings. The Group also manages its interest rate risk by entering into interest rate swaps, in which the Group agrees to exchange, at specified intervals, the difference between fixed and variable rate interest amounts calculated by reference to an agreed-upon notional principal amount.

Interest rate sensitivity

Based on the Group's financial assets and liabilities held at the year end, an assumed 50 basis points movement in interest rate, with all other variables held constant, would equally impact the Group's profit before taxation and Directors' remuneration as follows

50 basis points mo	vement .
Effect on consolidated s income	tatement of
2021	2020
KD 000's	KD 000's
±1,898	<u>+</u> 1,565

Foreign currency risk

Foreign currency risk is the risk that the fair value or future cash flows of a financial instrument will fluctuate because of changes in foreign exchange rates. The Group's exposure to the risk of changes in foreign exchange rates relates primarily to the Group's operating and financing activities (when revenues, expenses and borrowings are denominated in a currency other than Kuwaiti Dinar), financial assets at fair value denominated in foreign currency and the Group's net investments in foreign subsidiaries.

The Group manages its foreign currency risk by use of derivative financial instruments where appropriate and ensures that the net exposure is kept to an acceptable level. The Group has also designated certain interest bearing loans as hedging instruments against its net investment in foreign operations (Note 19).

Foreign currency sensitivity

The following table demonstrates the sensitivity to a reasonably possible change in the US Dollars / Kuwaiti Dinar exchange rate, with all other variables held constant, of the Group's profit before taxation and Directors' remuneration (due to changes in the fair value of monetary assets and liabilities including non-designated foreign currency derivatives) and the Group's equity (due to changes in the fair value of interest bearing loans designated as hedging instruments for net investments in foreign operations and financial assets at fair value through other comprehensive income). The Group's exposure to foreign currency for all other currencies is not material.

Change in currency rate by 1 %

	Effect on other compre	Effect on other comprehensive income		ement of income
	2021 2020		2021	2020
	KD 000's	KD 000's	KD 000's	KD 000's
US Dollars	<u>+</u> 1,338	<u>+</u> 1,980	<u>+</u> 6	<u>+</u> 3
Danish Krone	<u>+1</u> 3,580	-	-	-

30 FINANCIAL RISK MANAGEMENT OBJECTIVES AND POLICIES (continued)

Market risk (continued)

Equity price risk

Equity price risk is the risk that fair values of equities change as the result of changes in level of equity indices and the value of individual stocks.

Quoted Securities:

The effect on Group's results (as a result of a change in the fair value of financial assets at fair value through profit or loss and other comprehensive income) due to a reasonably possible change in market indices, with all other variables held constant is as follows:

		2021			2020	
	Change in equity price	Change in equity price	Effect on profit	Change in equity price	Change in equity	Effect on profit
	%(+/-)	%(+/-)	(+/-)	% (+/-)	%(+/-)	(+/-)
		KD 000's	KD 000's		KD 000's	KD 000's
Outside Kuwait	5	68,540	505	5	-	1,720

Unquoted securities:

Sensitivity analysis relating to Group's unquoted securities (financial assets measured at fair value through other comprehensive income and financial assets at fair value through profit or loss) is included in Note 31.

31 FAIR VALUES OF FINANCIAL INSTRUMENTS

Fair value is defined as the price that would be received to sell an asset or paid to transfer a liability in orderly transactions between market participants at the measurement date.

Determination of fair value and fair value hierarchy:

The Group uses the following hierarchy for determining and disclosing the fair values of financial instruments:

- Level 1: quoted (unadjusted) prices in an active market for identical assets and liabilities.
- Level 2: other techniques for which all inputs which have a significant effect on the recorded fair value are observable, either directly or indirectly; and
- Level 3: other techniques which use inputs which have a significant effect on the recorded fair value are not based on observable market data.

The following table shows an analysis of financial instruments recorded at fair value by level of the fair value hierarchy:

2020	Level 1 KD'000	Level 2 KD'000	Level 3 KD'000	Total fair value KD'000
Financial assets measured at fair value through profit or loss				
Investment in an associate	-	-	109,293	109,293
Quoted equity securities	10,112	-		10,112
Convertible loan	-	-	4,539	4,539
Unquoted equity securities	-	-	2	21
Investment in funds	-	1,289		1,289
Loans to related parties	-	-	155,692	155,692
Loan to an associate	-	-	35,169	35,169
	10,112	1,289	304,714	316,115

31 FAIR VALUES OF FINANCIAL INSTRUMENTS (continued)

2021	Level 1 KD'000	Level 2 KD'000	Level 3 KD'000	Total fair value KD'000
Financial assets measured at fair value through other comprehensive income Quoted equity securities Unquoted equity securities Derivative financial assets: Forward foreign exchange contracts	1,370,796 - 	- - (84)	27,063 ———	1,370,796 27,063 ————————————————————————————————————
Interest rate swaps		5,932		5,932
	-	5,848		5,848
	1,380,908	7,137 ————	331,777	1,719,822
2020	Level 1 KD'000	Level 2 KD'000	Level 3 KD'000	Total fair value KD'000
Financial assets measured at fair value through profit or loss Investment in an associate Quoted equity securities Convertible loan Unquoted equity securities Investment in funds Loans to related parties Loan to an associate	34,405 - - - - - - 34,405	2,297 - - 2,297	110,078 - 607 21 - 138,954 35,464 	110,078 34,405 607 21 2,297 138,954 35,464
2020	Level 1 KD'000	Level 2 KD'000	Level 3 KD'000	Total fair value KD'000
Financial assets measured at fair value through other comprehensive income Unquoted equity securities			13,746	13,746
Derivative financial assets: Forward foreign exchange contracts Interest rate swaps	-	11 (2,011)	-	11 (2,011)
		(2,000)		(2,000)
	34,405	297	298,870	333,572

There were no transfers between the hierarchies during 2021 and 2020.

The following table below shows a reconciliation of the opening and the closing amount of level 3 financial assets measured at fair value:

	2021	2020
	KD'000	KD'000
As at 1 January	298,870	259,134
Re-measurement recognised in other comprehensive income	136	4,883
Others including net additions (sales) and transfer	32,771	34,853
As at 31 December	331,777	298.870
AS at 31 December	331,777	290,070

31 FAIR VALUES OF FINANCIAL INSTRUMENTS (continued)

Fair value of the Group's financial assets that are measured at fair value on a recurring basis:

Financial assets at fair value through profit or loss and loan to associate:

The Group's management was unable to determine the fair value of the investment in an associate and loan to associate as at 31 December 2021 due to certain inherent uncertainties and accordingly these assets are carried at its fair value as at 31 December 2013 (Note 11).

Financial assets at fair value through other comprehensive income:

Fair values of financial assets classified as fair value through other comprehensive income are determined using valuation techniques that are not based on observable market prices or rates. The impact on the consolidated statement of comprehensive income would be immaterial if the relevant risk variables used to fair value the unquoted securities were altered by 5%.

Loan to related parties

The debt instrument has been valued based on the residual land value of the investee's major asset, using the discounted cash flow method. The most significant unobservable inputs used in the fair value measurements include the exit rate and discount rate.

32 CAPITAL MANAGEMENT

The primary objective of the Group's capital management is to ensure that it maintains healthy capital ratios in order to support its business and maximise shareholder value.

The Group manages its capital structure and makes adjustments to it, in light of changes in economic conditions. To maintain or adjust the capital structure, the Group may adjust the dividend payment to shareholders, return capital to shareholders or issue new shares. No changes were made in the objectives, policies or processes during the years ended 31 December 2021 and 31 December 2020.

The Group includes within net debt, interest bearing loans less bank balances, cash and deposits. Capital includes equity attributable to the equity holders of the Parent Company and non-controlling interests.

	2021 KD 000's	2020 KD 000's
Interest bearing loans Bank balances, cash and deposits	423,542 (99,123)	355,382 (170,041)
Net Debt	324,419	185,341
Equity attributable to the equity holders of the Parent Company Non-controlling interests	2,012,581 46,510	1,143,006 48,175
Capital	2,059,091	1,191,181
Gearing	15.76%	15.56%

33 RISK MANAGEMENT DISCLOSURES - UPDATE ON COVID-19

The recent spread of the coronavirus ("COVID-19") across various geographies globally, which was declared a pandemic by the World Health Organization, has caused disruption to business and economic activities. The fiscal and monetary authorities around the world, including Kuwait, have announced various support measures across the globe to counter the possible adverse implications of COVID-19. This note describes the impact of the outbreak on the Group's operations and the significant estimates and judgements applied by management in assessing the values of assets and liabilities as at 31 December 2020.

(i) Credit risk management

The management of the Group has taken several measures to manage its risk associated with the pandemic, including identification of the most vulnerable sectors primarily affected and placing added measures to ensure a high level of scrutiny.

33 RISK MANAGEMENT DISCLOSURES - UPDATE ON COVID-19 (continued)

The uncertainties caused by COVID-19 required the Group to consider the impact of higher volatility in the forward-looking macro-economic factors considered for the determination of expected credit losses ("ECLs") as at 31 December 2021. For its international operations, the Group updated the relevant forward-looking information relating to the macroeconomic environment used to determine the likelihood of credit losses, relative to the economic climate of the respective market in which they operate.

(ii) Liquidity risk management

In response to the COVID 19 outbreak, the Group is closely evaluating its liquidity and funding position and taking appropriate actions. The Group will continue to assess its liquidity position by closely monitoring its cash flows and forecasts.

(iii) Fair value measurement of financial instruments

The Group has considered potential impacts of the current market volatility in determination of the reported amounts of the Group's unquoted financial assets, and this represents management's best assessment based on observable available information as at the reporting date. Given the impact of COVID 19, the Group is closely monitoring whether the fair values of the financial assets and liabilities represents the price that would be achieved for transactions between market participants in the current scenario. Further information on the Group's policy in relation to fair value measurements is disclosed in Note 2.5.

(iv) Fair value measurement of non-financial instruments (Property, plant and equipment, right of use assets, investment properties, Investment in associates and joint ventures)

investment properties, Investment in associates and joint ventures)

As at the reporting date, the Group has not identified significant impact on the carrying values of its non-financial assets due to the uncertainty involved in determining the effect on projected cash flows generated from these non-financial assets or the market participants expectations of the price depending on the approach used in determining the fair value of those assets at 31 December 2021. The Group is aware that certain geographies and sectors in which these assets exist are negatively impacted, and as the situation continues to unfold, the Group consistently monitors the market outlook and uses relevant assumptions in reflecting the values of these non-financial assets appropriately in the consolidated financial statement.

For the valuation of investment properties, the market disruption caused by the COVID-19 pandemic resulted in a reduction in transactional evidence and market yields, and accordingly, there is an increased risk that the price realised in an actual transaction would differ from the value conclusion arrived by the valuers. The highly uncertain economic outlook for the period may have a material adverse effect on the tenants' operations, the viability of their business and their ability to meet their rental obligations. This uncertainty is factored into the valuation of investment property, specifically in estimating rent payments from existing tenants, the void periods, occupancy rates, expected market rental growth rates and the discount rate, all of which are significant inputs into the fair value determination. As a result of this increased uncertainty, the assumptions may be revised significantly in 2022.

(v) Impairment of Goodwill

The Group has performed a reassessment for the recoverable amount of goodwill, considering the impact of COVID-19, by revisiting the assumptions and cash flows projections. As a result of the exercise, management has concluded that no impairment provision is considered necessary in the consolidated statement of income for the year ended 31 December 2021.

The existing and anticipated effects of the outbreak of COVID-19 on the global economy and financial markets is expected to continue to evolve. The scale and duration of these developments remain uncertain at this stage but could negatively impact the Group's financial performance, cash flows and financial position in the future. The Group will continue to monitor the market outlook and update its assumptions and forecasts as that may have a substantial impact on the consolidated financial statement in the future.









Head Office

Tel: +965 1 809 222

Email: kuwait@agility.com

Investors Relations

Tel: +965 1 809 222

Email: investor@agility.com